



CSE 332: Data Abstractions

Lecture 23: Data Races and Memory Reordering Deadlock Readers/Writer Locks Condition Variables

Ruth Anderson Winter 2013

Announcements

- Homework 7 due Friday March 8th at the BEGINNING of lecture!
- **Project 3** the last programming project!
 - ALL Code Tues March 12, 2011 11PM (65% of overall grade):
 - Writeup Thursday March 14, 2011, 11PM (25% of overall grade)

Outline

Done:

- Programming with locks and critical sections
- Key guidelines and trade-offs

Now: The other basics an informed programmer needs to know

- Why you must avoid data races (memory reorderings)
- Another common error: Deadlock
- Other common facilities useful for shared-memory concurrency
 - Readers/writer locks
 - Condition variables, or, more generally, passive waiting

Motivating memory-model issues

Tricky and surprisingly wrong unsynchronized concurrent code

```
class C {
  private int x = 0;
  private int y = 0;
  void f() {
    x = 1;
    y = 1;
  void g() {
    int a = y;
    int \mathbf{b} = \mathbf{x};
    assert(b >= a);
  }
```

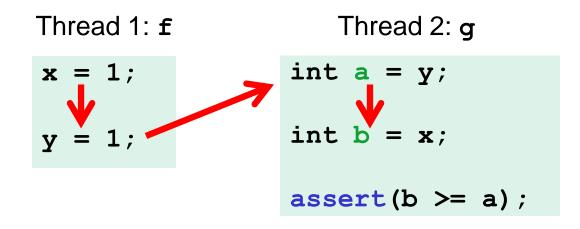
First understand why it looks like the assertion cannot fail:

- Easy case: call to g ends before any call to f starts
- Easy case: at least one call to f completes before call to g starts
- If calls to **f** and **g** interleave...

Interleavings

There is no interleaving of f and g where the assertion fails

- Proof #1: Exhaustively consider all possible orderings of access to shared memory (there are 6)
- Proof #2: If ! (b>=a), then a==1 and b==0.
 But if a==1, then y=1 happened before a=y.
 Because programs execute in order:
 a=y happened before b=x and x=1 happened before y=1.
 So by transitivity, b==1. Contradiction.



Wrong

However, the code has a data race

- Two actually
- Recall: data race: unsynchronized read/write or write/write of same location

If code has data races, you cannot reason about it with interleavings!

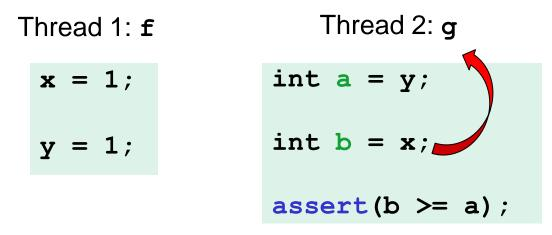
- That is simply the rules of Java (and C, C++, C#, ...)
- (Else would slow down all programs just to "help" programs with data races, and that was deemed a bad engineering trade-off when designing the languages/compilers/hardware)
- So the assertion can fail

Recall Guideline #0: No data races

Why

For performance reasons, the compiler and the hardware often reorder memory operations

- Take a compiler or computer architecture course to learn why



Of course, you cannot just let them reorder anything they want

- Each thread executes in order after all!
- Consider: **x=17**; **y=x**;

The grand compromise

The compiler/hardware will never perform a memory reordering that affects the result of a single-threaded program

The compiler/hardware will never perform a memory reordering that affects the result of a data-race-free multi-threaded program

So: If no interleaving of your program has a data race, then you can forget about all this reordering nonsense: the result will be equivalent to some interleaving

Your job: Avoid data races

Compiler/hardware job: Give illusion of interleaving if you do your job

Fixing our example

- Naturally, we can use synchronization to avoid data races
 - Then, indeed, the assertion cannot fail

```
class C {
 private int x = 0;
 private int y = 0;
 void f() {
    synchronized(this) { x = 1; }
    synchronized(this) { y = 1; }
  }
 void g() {
    int a, b;
    synchronized(this) { a = y; }
    synchronized(this) { b = x; }
    assert(b >= a);
```

A second fix

- Java has **volatile** fields: accesses do not count as data races
- Implementation: slower than regular fields, faster than locks
- Really for experts: avoid them; use standard libraries instead
- And why do you need code like this anyway?

```
class C {
  private volatile int x = 0;
  private volatile int y = 0;
  void f() {
    x = 1;
    y = 1;
  }
  void g() {
    int a = y;
    int \mathbf{b} = \mathbf{x};
    assert(b >= a);
  }
```

Code that is wrong

- Here is a more realistic example of code that is wrong
 - No guarantee Thread 2 will ever stop (there's a data race)
 - But honestly it will "likely work in practice"

```
class C {
  boolean stop = false;
  void f() {
    while(!stop) {
        // draw a monster
     }
  }
  void g() {
    stop = didUserQuit();
  }
}
```

Thread 1: **f()** Thread 2: **g()**

Outline

Done:

- Programming with locks and critical sections
- Key guidelines and trade-offs

Now: The other basics an informed programmer needs to know

- Why you must avoid data races (memory reorderings)
- Another common error: Deadlock
- Other common facilities useful for shared-memory concurrency
 - Readers/writer locks
 - Condition variables

Motivating Deadlock Issues

Consider a method to transfer money between bank accounts

Potential problems?

Motivating Deadlock Issues

Consider a method to transfer money between bank accounts

Notice during call to a.deposit, thread holds two locks

Need to investigate when this may be a problem

3/06/2013

The Deadlock


Suppose \mathbf{x} and \mathbf{y} are static fields holding accounts

```
Thread 1: x.transferTo(1,y) Thread 2: y.transferTo(1,x)
acquire lock for x
do withdraw from x
acquire lock for y
do withdraw from y
block on lock for y
```

Time

Ex: The Dining Philosophers

- 5 philosophers go out to dinner together at an Italian restaurant
- Sit at a round table; one fork per setting
- When the spaghetti comes, each philosopher proceeds to grab their right fork, then their left fork, then eats
- 'Locking' for each fork results in a *deadlock*



Deadlock, in general

A deadlock occurs when there are threads **T1**, ..., **Tn** such that:

- For i=1,...,n-1, Ti is waiting for a resource held by T(i+1)
- **Tn** is waiting for a resource held by **T1**

In other words, there is a cycle of waiting

- Can formalize as a graph of dependencies with cycles bad

Deadlock avoidance in programming amounts to techniques to ensure a cycle can never arise

Back to our example

Options for deadlock-proof transfer:

- 1. Make a smaller critical section: transferTo not synchronized
 - Exposes intermediate state after withdraw before deposit
 - May be okay here, but exposes wrong total amount in bank
- 2. Coarsen lock granularity: one lock for all accounts allowing transfers between them
 - Works, but sacrifices concurrent deposits/withdrawals
- 3. Give every bank-account a unique number and always acquire locks in the same order
 - Entire program should obey this order to avoid cycles
 - Code acquiring only one lock can ignore the order

Ordering locks

```
class BankAccount {
     ...
    private int acctNumber; // must be unique
    void transferTo(int amt, BankAccount a) {
       if(this.acctNumber < a.acctNumber)</pre>
          synchronized(this) {
          synchronized(a) {
             this.withdraw(amt);
             a.deposit(amt);
          } }
       else
          synchronized(a) {
          synchronized(this) {
             this.withdraw(amt);
             a.deposit(amt);
          } }
     }
3/06/2013
```

Another example

From the Java standard library

```
class StringBuffer {
 private int count;
  private char[] value;
  ...
  synchronized append(StringBuffer sb) {
    int len = sb.length();
    if(this.count + len > this.value.length)
      this.expand(...);
    sb.getChars(0, len, this.value, this.count);
  synchronized getChars(int x, int, y,
                         char[] a, int z) {
    "copy this.value[x..y] into a starting at z"
```

Two problems

Problem #1: Lock for sb is not held between calls to sb.length and sb.getChars

- So sb could get longer
- Would cause append to throw an ArrayBoundsException

Problem #2: Deadlock potential if two threads try to **append** in opposite directions, just like in the bank-account first example

Not easy to fix both problems without extra copying:

- Do not want unique ids on every StringBuffer
- Do not want one lock for all **StringBuffer** objects

Actual Java library: fixed neither (left code as is; changed javadoc)

- Up to clients to avoid such situations with own protocols

Perspective

- Code like account-transfer and string-buffer append are difficult to deal with for deadlock
- Easier case: different types of objects
 - Can document a fixed order among types
 - Example: "When moving an item from the hashtable to the work queue, never try to acquire the queue lock while holding the hashtable lock"
- Easier case: objects are in an acyclic structure
 - Can use the data structure to determine a fixed order
 - Example: "If holding a tree node's lock, do not acquire other tree nodes' locks unless they are children in the tree"

Outline

Done:

- Programming with locks and critical sections
- Key guidelines and trade-offs

Now: The other basics an informed programmer needs to know

- Why you must avoid data races (memory reorderings)
- Another common error: Deadlock
- Other common facilities useful for shared-memory concurrency
 - Readers/writer locks
 - Condition variables

Reading vs. writing

Recall:

- Multiple concurrent reads of same memory: Not a problem
- Multiple concurrent writes of same memory: Problem
- Multiple concurrent read & write of same memory: Problem

So far:

 If concurrent write/write or read/write might occur, use synchronization to ensure one-thread-at-a-time

But this is unnecessarily conservative:

- Could still allow multiple simultaneous readers!

Example

Consider a hashtable with one coarse-grained lock

- So only one thread can perform operations at a time
- Won't allow simultaneous reads, even though it's ok conceptually

But suppose:

- There are many simultaneous **lookup** operations
- insert operations are very rare
- It'd be nice to support multiple reads; we'd do lots of waiting otherwise

Note: Important that **lookup** does not actually mutate shared memory, like a move-to-front list operation would

Readers/writer locks

A new synchronization ADT: The readers/writer lock

- A lock's states fall into three categories:
 - "not held"
 - "held for writing" by one thread
 - "held for reading" by one or more threads
- $0 \le writers \le 1$ $0 \le readers$ writers*readers==0

- new: make a new lock, initially "not held"
- acquire_write: block if currently "held for reading" or "held for writing", else make "held for writing"
- release_write: make "not held"
- acquire_read: block if currently "held for writing", else make/keep "held for reading" and increment readers count
- release_read: decrement readers count, if 0, make "not held"

Pseudocode example (not Java)

```
class Hashtable<K,V> {
  // coarse-grained, one lock for table
  RWLock lk = new RWLock();
  V lookup(K key) {
    int bucket = hasher(key);
    lk.acquire read();
    ... read array[bucket] ...
    lk.release read();
  }
  void insert(K key, V val) {
    int bucket = hasher(key);
    lk.acquire write();
    ... write array[bucket] ...
    lk.release write();
```

Readers/writer lock details

- A readers/writer lock implementation ("not our problem") usually gives *priority* to writers:
 - Once a writer blocks, no readers *arriving later* will get the lock before the writer
 - Otherwise an **insert** could starve
 - That is, it could wait indefinitely because of continuous stream of read requests
- Re-entrant?
 - Mostly an orthogonal issue
 - But some libraries support *upgrading* from reader to writer
- Why not use readers/writer locks with more fine-grained locking, like on each bucket?

Not wrong, but likely not worth it due to low contention
 3/06/2013



Java's synchronized statement does not support readers/writer

Instead, library
java.util.concurrent.locks.ReentrantReadWriteLock

- Different interface: methods **readLock** and **writeLock** return objects that themselves have **lock** and **unlock** methods
- Does *not* have writer priority or reader-to-writer upgrading
 - Always read the documentation

Outline

Done:

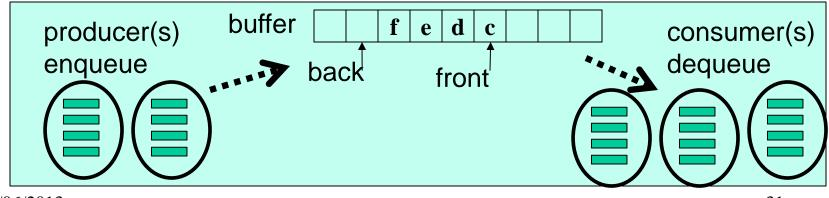
- Programming with locks and critical sections
- Key guidelines and trade-offs

Now: The other basics an informed programmer needs to know

- Why you must avoid data races (memory reorderings)
- Another common error: Deadlock
- Other common facilities useful for shared-memory concurrency
 - Readers/writer locks
 - Condition variables

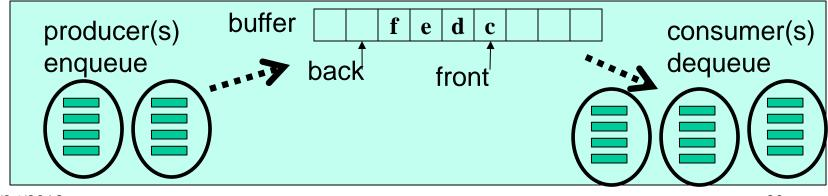
Motivating Condition Variables: Producers and Consumers

- Another means of allowing concurrent access is the *condition variable*; before we get into that though, lets look at a situation where we'd need one:
- Imagine we have several producer threads and several consumer threads
 - Producers do work, toss their results into a buffer
 - Consumers take results off of buffer as they come and process them
 - Ex: Multi-step computation

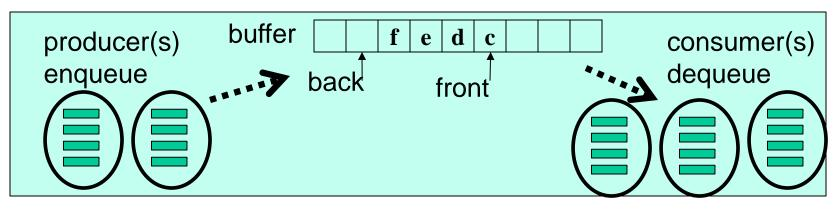


Motivating Condition Variables: Producers and Consumers

- Cooking analogy: Team one peels potatoes, team two takes those and slices them up
 - When a member of team one finishes peeling, they toss the potato into a tub
 - Members of team two pull potatoes out of the tub and dice them up

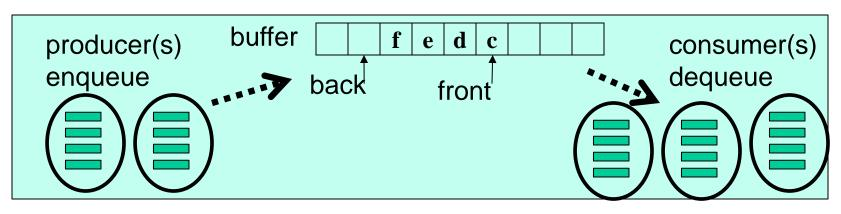


Motivating Condition Variables: Producers and Consumers



- If the buffer is empty, consumers have to wait for producers to produce more data
- If buffer gets full, producers have to wait for consumers to consume some data and clear space
- We'll need to synchronize access; why?
 - Data race; simultaneous read/write or write/write to back/front

Motivating Condition Variables



To motivate condition variables, consider the canonical example of a bounded buffer for sharing work among threads

Bounded buffer: A queue with a fixed size

- (Unbounded still needs a condition variable, but 1 instead of 2)

For sharing work – think an assembly line:

- Producer thread(s) do some work and enqueue result objects
- Consumer thread(s) dequeue objects and do next stage
- Must synchronize access to the queue

Code, attempt 1

```
class Buffer<E> {
  E[] array = (E[])new Object[SIZE];
  ... // front, back fields, isEmpty, isFull methods
  synchronized void enqueue(E elt) {
    if(isFull())
      ???
    else
      ... add to array and adjust back ...
  }
  synchronized E dequeue()
    if(isEmpty())
      333
    else
      ... take from array and adjust front ...
  }
```

```
First
attempt
```

```
class Buffer<E> {
  E[] array = (E[])new Object[SIZE];
  ... // front, back fields, isEmpty, isFull methods
  synchronized void enqueue(E elt) {
    if(isFull())
      ???
    else
      ... add to array and adjust back ...
  }
  synchronized E dequeue() {
    if(isEmpty())
      ???
    else
      ... take from array and adjust front ...
  }
}
```

- What to do for ??? One approach; if buffer is full on enqueue, or empty on dequeue, throw an exception
 - Not what we want here; w/ multiple threads taking & giving, these will be common occurrences – should not handle like errors
 - Common, and only temporary; will only be empty/full briefly
 - Instead, we want threads to be pause until it can proceed

Waiting

- enqueue to a full buffer should *not* raise an exception
 - Wait until there is room
- dequeue from an empty buffer should not raise an exception
 - Wait until there is data

Bad approach is to spin (wasted work and keep grabbing lock)

```
void enqueue(E elt) {
  while(true) {
    synchronized(this) {
        if(isFull()) continue;
        ... add to array and adjust back ...
        return;
}}}
```

What we want

- Better would be for a thread to *wait* until it can proceed
 - Be notified when it should try again
 - Thread suspended until then; in meantime, other threads run
 - While *waiting*, lock is released; will be re-acquired later by one *notified* thread
 - Upon being notified, thread just drops in to see what condition it's condition is in
 - Team two members work on something else until they're told more potatoes are ready
 - Less contention for lock, and time waiting spent more efficiently

Condition Variables

- Like locks & threads, not something you can implement on your own
 - Language or library gives it to you
- An ADT that supports this: condition variable
 - Informs waiting thread(s) when the condition that causes it/them to wait has varied
- Terminology not completely standard; will mostly stick with Java

Java approach: not quite right

3/06/2013

```
class Buffer<E> {
  synchronized void enqueue(E elt) {
    if(isFull())
      this.wait(); // releases lock and waits
    add to array and adjust back
    if(buffer was empty)
      this.notify(); // wake somebody up
  }
  synchronized E dequeue() {
    if(isEmpty())
      this.wait(); // releases lock and waits
    take from array and adjust front
    if(buffer was full)
      this.notify(); // wake somebody up
  }
```

Key ideas

- Java weirdness: every object "is" a condition variable (and a lock)
 other languages/libraries often make them separate
- wait:
 - "register" running thread as interested in being woken up
 - then atomically: release the lock and block
 - when execution resumes, thread again holds the lock
- notify:
 - pick one waiting thread and wake it up
 - no guarantee woken up thread runs next, just that it is no longer blocked on the *condition* – now waiting for the *lock*
 - if no thread is waiting, then do nothing

Bug #1

```
synchronized void enqueue(E elt){
    if(isFull())
        this.wait();
    add to array and adjust back
...
}
```

Between the time a thread is notified and it re-acquires the lock, the condition can become false again!

```
Thread 1 (enqueue) Thread 2 (dequeue) Thread 3 (enqueue)

if (isFull())

this.wait();

take from array

if (was full)

this.notify();

add to array
make full again
```

Bug fix #1

```
synchronized void enqueue(E elt) {
  while(isFull())
    this.wait();
  ...
}
synchronized E dequeue() {
  while(isEmpty())
    this.wait();
  ...
}
```

Guideline: Always re-check the condition after re-gaining the lock

- If condition still not met, go back to waiting
- In fact, for obscure reasons, Java is technically allowed to notify a thread *spuriously* (i.e., for no reason)

Bug #2

- If multiple threads are waiting, we wake up only one
 - Sure only one can do work *now*, but can't forget the others!
 - Works for the most part, but what if 2 are waiting to enqueue, and two quick dequeues occur before either gets to go?
 - We'd only notify once; other thread would wait forever

```
Thread 1 (enqueue) Thread 2 (enqueue) Thread 3 (dequeues)

while (isFull())

this.wait(); this.wait();

.... ... ... ... Thread 3 (dequeues)

// dequeue #1

if (buffer was full)

this.notify();

// dequeue #2

if (buffer was full)
```

this.notify();

Bug fix #2

```
synchronized void enqueue(E elt) {
...
if(buffer was empty)
this.notifyAll(); // wake everybody up
}
synchronized E dequeue() {
...
if(buffer was full)
this.notifyAll(); // wake everybody up
}
```

notifyAll wakes up all current waiters on the condition variable

Guideline: If in any doubt, use **notifyAll**

- Wasteful waking is better than never waking up

• So why does notify exist?

– Well, it is faster when correct... 3/06/2013

Alternate approach

- An alternative is to call notify (not notifyAll) on every enqueue / dequeue, not just when the buffer was empty / full

 Easy: just remove the if statement
- Alas, makes our code subtly wrong since it is technically possible that an **enqueue** and a **dequeue** are both waiting
 - See notes for the step-by-step details of how this can happen
- Works fine if buffer is unbounded since then only dequeuers wait

Alternate approach fixed

- The alternate approach works if the enqueuers and dequeuers wait on *different* condition variables
 - But for mutual exclusion both condition variables must be associated with the same lock
- Java's "everything is a lock / condition variable" does not support this: each condition variable is associated with itself
- Instead, Java has classes in java.util.concurrent.locks for when you want multiple conditions with one lock
 - class ReentrantLock has a method newCondition
 that returns a new Condition object associate with the lock
 - See the documentation if curious

Last condition-variable comments

- notify/notifyAll often called signal/broadcast, also called pulse/pulseAll
- Condition variables are subtle and harder to use than locks
- But when you need them, you need them
 - Spinning and other work-arounds do not work well
- Fortunately, like most things in a data-structures course, the common use-cases are provided in libraries written by experts
 - Example: java.util.concurrent.ArrayBlockingQueue<E>
 - All uses of condition variables hidden in the library; client just calls put and take

Concurrency summary

- Access to shared resources introduces new kinds of bugs
 - Data races
 - Critical sections too small
 - Critical sections use wrong locks
 - Deadlocks
- Requires synchronization
 - Locks for mutual exclusion (common, various flavors)
 - Condition variables for signaling others (less common)
- Guidelines for correct use help avoid common pitfalls
- Not clear shared-memory is worth the pain
 - But other models (e.g., message passing) not a panacea