CSE P 501 – Compilers

LR Parsing Hal Perkins Spring 2018

Agenda

- LR Parsing
- Table-driven Parsers
- Parser States
- Shift-Reduce and Reduce-Reduce conflicts

Bottom-Up Parsing

- Idea: Read the input left to right
- Whenever we've matched the right hand side of a production, reduce it to the appropriate non-terminal and add that non-terminal to the parse tree
- The upper edge of this partial parse tree is known as the *frontier*

Example

• Grammar

• Bottom-up Parse

S ::= aAB e A ::= Abc | b B ::= d

a b b c d e

LR(1) Parsing

- We'll look at LR(1) parsers
 - <u>Left to right scan, Rightmost derivation, 1</u> symbol lookahead
 - Almost all practical programming languages have a LR(1) grammar
 - LALR(1), SLR(1), etc. subsets of LR(1)
 - LALR(1) can parse most real languages, tables are more compact, and is used by YACC/Bison/CUP/etc.

LR Parsing in Greek

- The bottom-up parser reconstructs a reverse rightmost derivation
- Given the rightmost derivation $S =>\beta_1 =>\beta_2 =>... =>\beta_{n-2} =>\beta_{n-1} =>\beta_n = w$ the parser will first discover $\beta_{n-1} =>\beta_n$, then $\beta_{n-2} =>\beta_{n-1}$, etc.
- Parsing terminates when
 - $-\beta_1$ reduced to *S* (start symbol, success), or
 - No match can be found (syntax error)

How Do We Parse with This?

- Key: given what we've already seen and the next input symbol (the lookahead), decide what to do.
- Choices:
 - Perform a reduction
 - Look ahead further
- Can reduce *A*=>β if both of these hold:
 - $-A =>\beta$ is a valid production, and
 - $A => \beta$ is a step in *this* rightmost derivation
- This is known as a *shift-reduce* parser

Sentential Forms

- If S =>* α, the string α is called a sentential form of the grammar
- In the derivation $S =>\beta_1 =>\beta_2 =>... =>\beta_{n-2} =>\beta_{n-1} =>\beta_n = w$ each of the β_i are sentential forms
- A sentential form in a rightmost derivation is called a right-sentential form (similarly for leftmost and leftsentential)

Handles

- Informally, a production whose right hand side matches a substring of the tree frontier that is part of the rightmost derivation of the current input string (i.e., the "correct" production)
 - Even if $A ::= \beta$ is a production, it is a handle only if β matches the frontier at a point where $A ::= \beta$ was used in *this specific* derivation
 - $-\,\beta$ may appear in many other places in the frontier without designating a handle
- Bottom-up parsing is all about finding handles

Handle Examples

• In the derivation

S => a*A*Be => a*A*de => a*A*bcde => abbcde

- abbcde is a right sentential form whose handle is
 A::=b at position 2
- aAbcde is a right sentential form whose handle is
 A::=Abc at position 4
 - Note: some books take the left end of the match as the position

Handles – The Dragon Book Defn.

 Formally, a *handle* of a right-sentential form γ is a production A ::= β and a position in γ where β may be replaced by A to produce the previous right-sentential form in the rightmost derivation of γ

Implementing Shift-Reduce Parsers

- Key Data structures
 - A stack holding the frontier of the tree
 - A string with the remaining input (tokens)
- We also need something to encode the rules that tell us what action to take next, given the state of the stack and the lookahead symbol

- Typically a table that encodes a finite automata

Shift-Reduce Parser Operations

- *Reduce* if the top of the stack is the right side of a handle A::=β, pop the right side β and push the left side A
- Shift push the next input symbol onto the stack
- *Accept* announce success
- *Error* syntax error discovered

Shift-Reduce Example

S ::= a*AB*e *A* ::= *A*bc | b *B* ::= d

Stack	Input	Action
\$	abbcde\$	shift

How Do We Automate This?

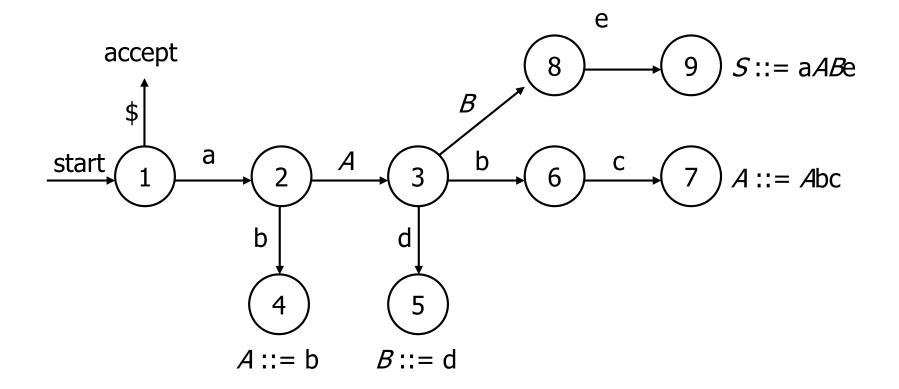
- Cannot use clairvoyance in a real parser (alas...)
- Defn. Viable prefix a prefix of a right-sentential form that can appear on the stack of the shift-reduce parser
 - Equivalent: a prefix of a right-sentential form that does not continue past the rightmost handle of that sentential form
 - In Greek: γ is a *viable prefix* of *G* if there is some derivation S =>*_{rm} αAw =>*_{rm} $\alpha \beta w$ and γ is a prefix of $\alpha \beta$.
 - The occurrence of β in $\alpha\beta w$ is a *handle* of $\alpha\beta w$

How Do We Automate This?

- Fact: the set of viable prefixes of a CFG is a regular language(!)
- Idea: Construct a DFA to recognize viable prefixes given the stack and remaining input
 - Perform reductions when we recognize them

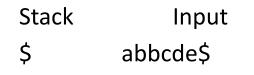
DFA for prefixes of

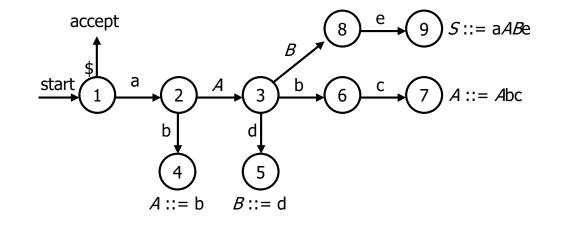
S :::= a*AB*e *A* ::= *A*bc | b *B* ::= d



Trace

S ::= a*AB*e *A* ::= *A*bc | b *B* ::= d





Observations

- Way too much backtracking
 - We want the parser to run in time proportional to the length of the input
- Where the heck did this DFA come from anyway?
 - From the underlying grammar
 - Defer construction details for now

Avoiding DFA Rescanning

- Observation: no need to restart DFA after a shift.
 Stay in the same state and process next token.
- Observation: after a reduction, the contents of the stack are the same as before except for the new non-terminal on top
 - — ∴ Scanning the stack will take us through the same transitions as before until the last one
 - — ∴ If we record state numbers on the stack, we can go
 directly to the appropriate state when we pop the right
 hand side of a production from the stack

Stack

- Change the stack to contain pairs of states and symbols from the grammar
 - \$s₀ X₁ s₁ X₂ s₂ ... X_n s_n
 - State s₀ represents the accept (start) state
 (Not always explicitly on stack depends on particular presentation)
 - When we push a symbol on the stack, push the symbol plus the FA state
 - When we reduce, popping the handle will reveal the state of the FA just prior to reading the handle
- Observation: in an actual parser, only the state numbers are needed since they implicitly contain the symbol information. But for explanations / examples it can help to show both.

Encoding the DFA in a Table

- A shift-reduce parser's DFA can be encoded in two tables
 - One row for each state
 - *action* table encodes what to do given the current state and the next input symbol
 - *goto* table encodes the transitions to take after a reduction

Actions (1)

- Given the current state and input symbol, the main possible actions are
 - si shift the input symbol and state i onto the stack (i.e., shift and move to state i)
 - rj reduce using grammar production j
 - The production number tells us how many <symbol, state> pairs to pop off the stack (= number of symbols on rhs of production)

Actions (2)

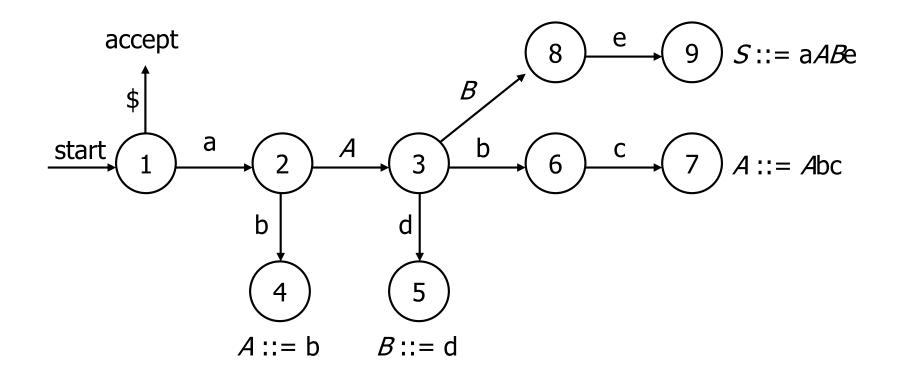
- Other possible *action* table entries
 - accept
 - blank no transition syntax error
 - A LR parser will detect an error as soon as possible on a left-to-right scan
 - A real compiler needs to produce an error message, recover, and continue parsing when this happens

Goto

- When a reduction is performed using A ::= β, we pop |β| <symbol, state> pairs from the stack revealing a state *uncovered_s* on the top of the stack
- goto[*uncovered_s*, A] is the new state to push on the stack when reducing production A ::= β (after popping handle β and pushing A)

Reminder: DFA for

S :::= a*AB*e *A* ::= *A*bc | b *B* ::= d



LR Parse Table for

S::= aABe
 A ::= Abc
 A ::= b
 B ::= d

State	action					goto			
State	а	b	С	d	е	\$	А	В	S
0						acc			
1	s2								g0
2		s4					g3		
3		s6		s5				g8	
4	r3	r3	r3	r3	r3	r3			
5	r4	r4	r4	r4	r4	r4			
6			s7						
7	r2	r2	r2	r2	r2	r2			
8					s9				
9	r1	r1	r1	r1	r1	r1			

LR Parsing Algorithm

```
tok = scanner.getToken();
while (true) {
    s = top of stack;
    if (action[s, tok] = si) {
      push tok; push i (state);
      tok = scanner.getToken();
    } else if (action[s, tok] = rj) {
      pop 2 * length of right side of
      production j (2^*|\beta|);
      uncovered s = top of stack;
      push left side A of production j ;
      push state goto[uncovered s, A];
    }
```

```
} else if (action[s, tok] = accept ) {
    return;
} else {
    // no entry in action table
    report syntax error;
    halt or attempt recovery;
}
```

Example

S ::= aABe
 A ::= Abc
 A ::= b
 B ::= d

			act	tion				goto	,
S	а	b	С	d	е	\$	Α	В	S
0	s2					ас			
1	s2								g0
2		s4					g3		
3		s6		s5				g8	
4	r3	r3	r3	r3	r3	r3			
5	r4	r4	r4	r4	r4	r4			
6			s7						
7	r2	r2	r2	r2	r2	r2			
8					s9				
9	r1	r1	r1	r1	r1	r1			

Stack \$ Input abbcde\$

LR States

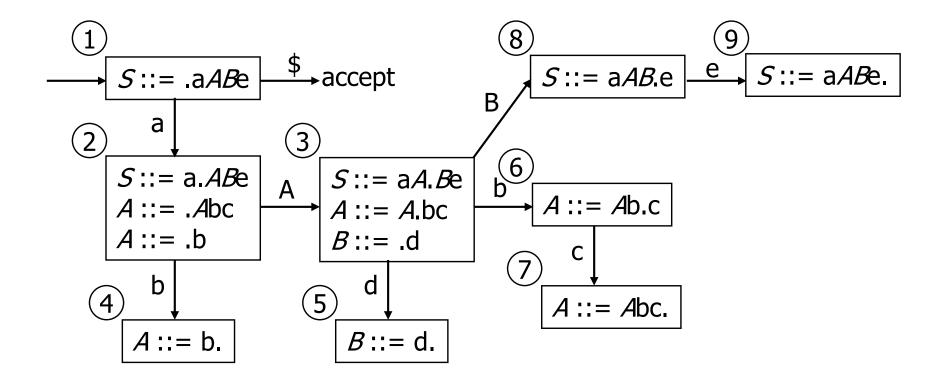
- Idea is that each state encodes
 - The set of all possible productions that we could be looking at, given the current state of the parse, and
 - Where we are in the right hand side of each of those productions

Items

- An *item* is a production with a dot in the right hand side
- Example: Items for production A ::= X Y
 - A ::= . X YA ::= X . YA ::= X Y .
- Idea: The dot represents a position in the production

DFA for

S ::= a*AB*e *A* ::= *A*bc | b *B* ::= d



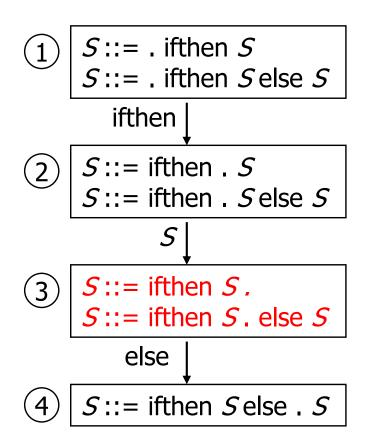
Problems with Grammars

- Grammars can cause problems when constructing a LR parser
 - Shift-reduce conflicts
 - Reduce-reduce conflicts

Shift-Reduce Conflicts

- Situation: both a shift and a reduce are possible at a given point in the parse (equivalently: in a particular state of the DFA)
- Classic example: if-else statement
 S ::= ifthen S | ifthen S else S

Parser States for



S ::= ifthen *S S* ::= ifthen *S* else *S*

- State 3 has a shiftreduce conflict
 - Can shift past else into state 4 (s4)
 - Can reduce (r1)

S ::= ifthen S

(Note: other S ::= . ifthen items not included in states 2-4 to save space)

Solving Shift-Reduce Conflicts

• Fix the grammar

– Done in Java reference grammar, others

- Use a parse tool with a "longest match" rule i.e., if there is a conflict, choose to shift instead of reduce
 - Does exactly what we want for if-else case
 - Guideline: a few shift-reduce conflicts are fine, but be sure they do what you want (and that this behavior is guaranteed by the tool specification)

Reduce-Reduce Conflicts

- Situation: two different reductions are possible in a given state
- Contrived example

Parser States for

1. S ::= A2. S ::= B3. A ::= x4. B ::= x

(1)
$$S ::= .A$$

 $S ::= .B$
 $A ::= .x$
 $B ::= .x$
(2) X
 $A ::= x.$
 $B ::= x.$

• State 2 has a reducereduce conflict (r3, r4)

Handling Reduce-Reduce Conflicts

- These normally indicate a serious problem with the grammar.
- Fixes
 - Use a different kind of parser generator that takes lookahead information into account when constructing the states
 - Most practical tools use this information
 - Fix the grammar

Another Reduce-Reduce Conflict

• Suppose the grammar tries to separate arithmetic and boolean expressions

expr ::= aexp | bexp aexp ::= aexp * aident | aident bexp ::= bexp && bident | bident aident ::= id bident ::= id

This will create a reduce-reduce conflict after recognizing *id*

Covering Grammars

- A solution is to merge *aident* and *bident* into a single non-terminal like *ident* (or just use *id* in place of *aident* and *bident* everywhere they appear)
- This is a *covering grammar*
 - Will generate some programs (sentences) that are not generated by the original grammar
 - Use the type checker or other static semantic analysis to weed out illegal programs later

Coming Attractions

- Constructing LR tables
 - We'll present a simple version (SLR(0)) in lecture, then talk about adding lookahead and then a little bit about how this relates to LALR(1) used in most parser generators
- LL parsers and recursive descent
- Continue reading ch. 3