CSE 527 Lectures 12-13

Markov Models and Hidden
Markov Models

"CpG Islands"

Methyl-C mutates to T relatively easily

Net: CpG is less common than expected genome-wide: f(CpG) < f(C)*f(G)

BUT in promoter (& other) regions, CpG remain unmethylated, so CpG → TpG less likely there: makes "CpG Islands"; often mark gene-rich regions



cytosine

DNA Methylation

CpG - 2 adjacent nts, same strand (not Watson-Crick pair; "p" mnemonic for the phosphodiester bond of the DNA backbone)



C of CpG is often (70-80%) methylated in mammals i.e., CH3 group added (both strands)

cytosine

Why? Generally silences transcription.

X-inactivation, imprinting, repression of mobile elements, some cancers, aging, and developmental differentiation

How? DNA methyltransferases convert hemi- to fullymethylated

Major exception: promoters of housekeeping genes

CpG Islands

CpG Islands

More CpG than elsewhere
More C & G than elsewhere, too
Typical length: few 100 to few 1000 bp

Questions

Is a short sequence (say, 200 bp) a CpG island or not? Given long sequence (say, 10-100kb), find CpG islands?

Markov & Hidden Markov Models

References:

Durbin, Eddy, Krogh and Mitchison, "Biological Sequence Analysis", Cambridge, 1998

Rabiner, "A Tutorial on Hidden Markov Models and Selected Application in Speech Recognition," Proceedings of the IEEE, v 77 #2,Feb 1989, 257-286

Independence

A key issue: All models we've talked about so far assume *independence* of nucleotides in different positions - definitely unrealistic.

Markov Chains

A sequence x_1, x_2, \ldots of random variables is a k-th order Markov chain if, for all i, ith value is independent of all but the previous k values:

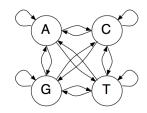
$$P(x_i \mid x_1, x_2, \dots, x_{i-1}) = P(x_i \mid x_{i-k}, x_{i-k+1}, \dots, x_{i-1})$$

Example 1: Uniform random ACGT
Example 2: Weight matrix model

Example 3: ACGT, but ↓ Pr(G following C)

Oth order Ist order

A Markov Model (1st order)

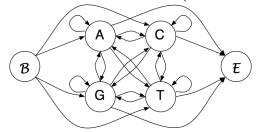


States: A,C,G,T

Emissions: corresponding letter

Transitions: $a_{st} = P(x_i = t \mid x_{i-1} = s)$ \leftarrow Ist order

A Markov Model (1st order)



States: A,C,G,T

Emissions: corresponding letter Transitions: $a_{st} = P(x_i = t \mid x_{i-1} = s)$

Begin/End states

Pr of emitting sequence *x*

$$x = x_1 x_2 \dots x_n$$

$$P(x) = P(x_1, x_2, \dots, x_n)$$

$$= P(x_1) \cdot P(x_2 \mid x_1) \cdots P(x_n \mid x_{n-1}, \dots, x_1)$$

$$= P(x_1) \cdot P(x_2 \mid x_1) \cdots P(x_n \mid x_{n-1})$$

$$= P(x_1) \prod_{i=1}^{n-1} a_{x_i, x_{i+1}}$$

$$= \prod_{i=0}^{n-1} a_{x_i,x_{i+1}} \quad \text{(with Begin state)}$$

Training

Max likelihood estimates for transition probabilities are just the frequencies of transitions when emitting the training sequences

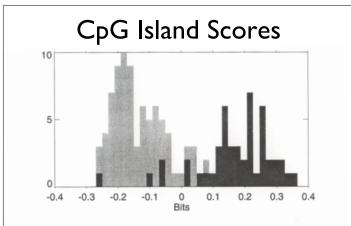
E.g., from 48 CpG islands in 60k bp:

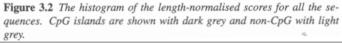
+	A	C	G	T	-	A	C	G	Т
A	0.180	0.274	0.426	0.120	A	0.300	0.205	0.285	0.210
C	0.171	0.368	0.274	0.188	C	0.322	0.298%	0.078	0.302
G	0.161	0.339	0.375	0.125	G	0.248	0.246	0.298	0.208
Т	0.079	0.355	0.384	0.182	T	0.177	0.239	0.292	0.292

Discrimination/Classification

Log likelihood ratio of CpG model vs background model

$$S(x) = \log \frac{P(x|\text{model} +)}{P(x|\text{model} -)} = \sum_{i=1}^{L} \log \frac{a_{x_{i-1}x_i}^+}{a_{x_{i-1}x_i}^-} = \sum_{i=1}^{L} \beta_{x_{i-1}x_i}$$





Questions

Q1: Given a *short* sequence, is it more likely from feature model or background model? Above

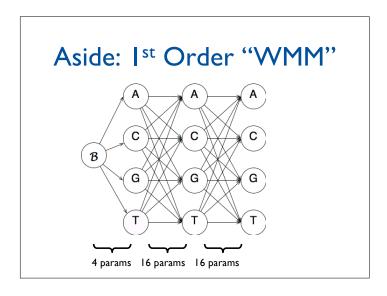
Q2: Given a *long* sequence, where are the features in it (if any)

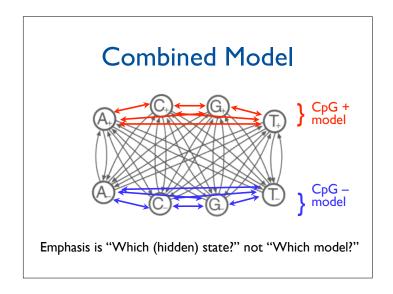
Approach 1: score 100 bp (e.g.) windows

Pro: simple

Con: arbitrary, fixed length, inflexible

Approach 2: combine +/- models.





Hidden Markov Models (HMMs)

States: $1, 2, 3, \dots$

Paths: sequences of states $\pi = (\pi_1, \pi_2, ...)$

Transitions: $a_{k,l} = P(\pi_i = l \mid \pi_{i-1} = k)$ Emissions: $e_k(b) = P(x_i = b \mid \pi_i = k)$

Observed data: emission sequence

Hidden data: state/transition sequence

The Occasionally Dishonest Casino

1 fair die, 1 "loaded" die, occasionally swapped

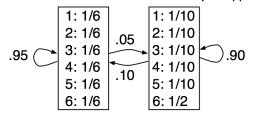


Figure 3.5 The numbers show 300 rolls of a die as described in the example. Below is shown which die was actually used for that roll (F for fair and L for loaded). Under that the prediction by the Viterbi algorithm is shown.

Inferring hidden stuff

Joint probability of a given path π & emission sequence x:

$$P(x,\pi) = a_{0,\pi_1} \prod_{i=1}^n e_{\pi_i}(x_i) \cdot a_{\pi_i,\pi_{i+1}}$$

But π is hidden; what to do? Some alternatives:

Most probable single path

$$\pi^* = \arg \max P(x, \pi)$$

Sequence of most probable states

$$\hat{\pi}_i = \arg\max_k P(\pi_i = k \mid x)$$

The Viterbi Algorithm: The most probable path

Viterbi finds: $\pi^* = \arg\max_{\pi} P(x,\pi)$

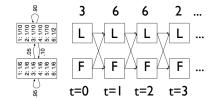
Possibly there are 10⁹⁹ paths of prob 10⁻⁹⁹

More commonly, one path (+ slight variants) dominate others.

(If not, other approaches may be preferable.)

Key problem: exponentially many paths π

Unrolling an HMM



Conceptually, sometimes convenient

Note exponentially many paths

Viterbi

 $v_l(i) = \text{probability of the most probable path}$ emitting x_1, x_2, \ldots, x_i and ending in state l

Initialize:

General case:

$$v_l(i+1) = e_l(x_{i+1}) \cdot \max_k(v_k(i) \, a_{k,l})$$

Viterbi Traceback

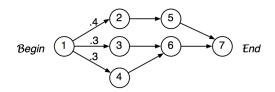
Above finds probability of best path

To find the path itself, trace backward to the state k attaining the max at each stage

Figure 3.5 The numbers show 300 rolls of a die as described in the example. Below is shown which die was actually used for that roll (F for fair and L for loaded). Under that the prediction by the Viterbi algorithm is shown.

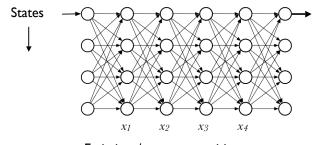
Is Viterbi "best"?

Viterbi finds $\pi^* = \arg \max_{\pi} P(x, \pi)$



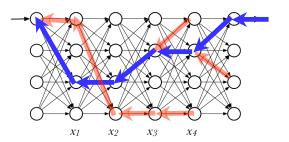
Most probable (Viterbi) path goes through 5, but most probable state at 2nd step is 6 (l.e., Viterbi is not the only interesting answer.)

An HMM (unrolled)



Emissions/sequence positions _____

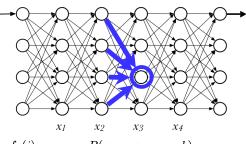
Viterbi: best path to each state



$$v_l(i+1) = e_l(x_{i+1}) \cdot \max_k(v_k(i) \, a_{k,l})$$

The Forward Algorithm

For each state/time, want total probability of all paths leading to it, with given emissions



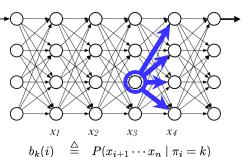
$$f_k(i) = P(x_1 \dots x_i, \ \pi_i = k)$$

$$f_l(i+1) = e_l(x_{i+1}) \sum_k f_k(i) a_{k,l}$$

$$P(x) \qquad = \quad \textstyle \sum_{\pi} P(x,\pi) \; = \; \textstyle \sum_{k} f_k(n) a_{k,0}$$

The Backward Algorithm

Similar: for each state/time, want total probability of all paths from it, with given emissions, conditional on that



$$b_k(i) \stackrel{\triangle}{=} P(x_{i+1} \cdots x_n \mid \pi_i = k)$$

$$b_k(i) = \sum_l a_{k,l} e_l(x_{i+1}) b_l(i+1)$$

$$b_k(n) = a_{k,0}$$

In state k at step i?

$$P(x, \pi_i = k)$$

$$= P(x_1, ..., x_i, \pi_i = k) \cdot P(x_{i+1}, ..., x_n \mid x_1, ..., x_i, \pi_i = k)$$

$$= P(x_1, \ldots, x_i, \pi_i = k) \cdot P(x_{i+1}, \ldots, x_n \mid \pi_i = k)$$

 $= f_k(i) \cdot b_k(i)$

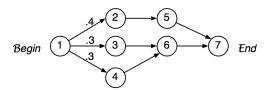
$$P(\pi_i = k \mid x) = \frac{P(x, \pi_i = k)}{P(x)} = \frac{f_k(i) \cdot b_k(i)}{P(x)}$$

Posterior Decoding, I

Alternative 1: what's the most likely state at step i?

$$\hat{\pi}_i = \arg\max_k P(\pi_i = k \mid x)$$

Note: the sequence of most likely states ≠ the most likely sequence of states. May not even be legal!



The Occasionally Dishonest Casino

1 fair die, 1 "loaded" die, occasionally swapped

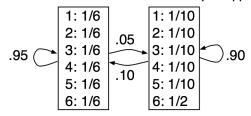


Figure 3.5 The numbers show 300 rolls of a die as described in the example. Below is shown which die was actually used for that roll (F for fair and L for loaded). Under that the prediction by the Viterbi algorithm is shown.

Posterior Decoding

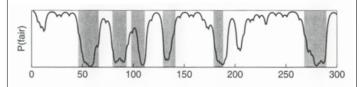


Figure 3.6 The posterior probability of being in the state corresponding to the fair die in the casino example. The x axis shows the number of the roll. The shaded areas show when the roll was generated by the loaded die.

Posterior Decoding, II

Alternative 1: what's most likely state at step i?

$$\hat{\pi}_i = \arg\max_k P(\pi_i = k \mid x)$$

Alternative 2: given some function g(k) on states, what's its expectation. E.g., what's probability of "+" model in CpG HMM (g(k)=1) iff k is "+" state)?

$$G(i \mid x) = \sum_{k} P(\pi_i = k \mid x) \cdot g(k)$$

CpG Islands again

Data: 41 human sequences, totaling 60kbp, including 48 CpG islands of about 1kbp each

Viterbi: Post-process: Found 46 of 48 46/48 plus 121 "false positives" 67 false pos

Posterior Decoding:

same 2 false negatives 46/48
plus 236 false positives 83 false pos

Post-process: merge within 500; discard < 500

Training

Given model topology & training sequences, learn transition and emission probabilities

If $\boldsymbol{\pi}$ known, then MLE is just frequency observed in training data

$$a_{k,l} = \frac{\text{count of } k o l \text{ transitions}}{\text{count of } k o \text{ anywhere transitions}} \leftarrow e_k(b) = \dots$$

If π hidden, then use EM: given π , estimate θ ; given θ estimate π .

Viterbi Training

given $\pi,$ estimate $\theta;$ given θ estimate π

Make initial estimates of parameters θ Find Viterbi path π for each training sequence Count transitions/emissions on those paths, getting new θ Repeat

Not rigorously optimizing desired likelihood, but still useful & commonly used.
(Arguably good if you're doing Viterbi decoding.)

Baum-Welch Training

given θ , estimate π ensemble; then re-estimate θ

$$P(\pi_{i} = k, \, \pi_{i+1} = l \mid x, \theta)$$

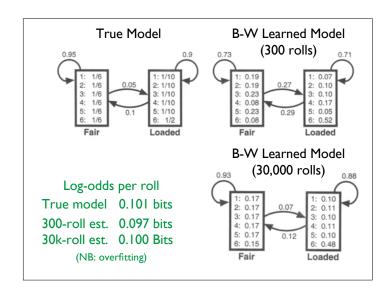
$$= \frac{f_{k}(i \mid \theta) \, a_{k,l} \, e_{l}(x_{i+1}) \, b_{l}(i+1 \mid \theta)}{P(x \mid \theta)}$$

Estimated # of k o l transitions $\hat{A}_{k,l}$

$$=\sum_{ ext{training seqs }x^j}\sum_i P(\pi_i=k,\,\pi_{i+1}=l\mid x^j, heta)$$

New estimate $\hat{a}_{k,l} = rac{\hat{A}_{k,l}}{\sum_{l}\hat{A}_{k,l}}$

Emissions: similar



HMM Summary

Viterbi – best single path

(max of products)

Forward – Sum over all paths

(sum of products)

Backward - similar

Baum-Welch – Training via EM and forward/backward (aka the forward/backward algorithm)

Viterbi training - also "EM", but Viterbi-based

HMMs in Action: Pfam

Proteins fall into families, both across & within species

Ex: Globins, GPCRs, Zinc Fingers, Leucine zippers,...

Identifying family very useful: suggests function, etc.

So, search & alignment are both important

One very successful approach: profile HMMs

AAAAAAAAAAAAAA HBA_HUMAN -----VLSPADKTNVKAAWGKVGA--HAGEYGAEALERMFLSFPTTKTYFPHF
HBB_HUMAN ------VHLTPEEKSAVTALWGKV----NVDEVGGEALGRLLVVYPWTORFFESF MYG_PHYCA ------LSEGEWQLVLHVWAKVEA--DVAGHGQDILIRLFKSHPETLEKFDRF
GLB3_CHITP ------LSADQISTVQASFDKVKG-----DPVGILYAVFKADPSIMAKFTOF GLB5_PETMA PIVDTGSVAPLSAAEKTKIRSAWAPVYS-TYETSGVDILVKFTSTPAAQEFFPKF LGB2_LUPLU ------GALTESQAALVKSSWEEFNA--NIPKHTHRFFILVLEIAPAAKDLFS-F GLB1_GLYDI -----GLSAAQRQVIAATWKDIAGADNGAGVGKDCLIKFLSAHPQMAAVFG-F Ls.... vaWkv. . g . L.. f . P . DDDDDDDEEEEEEEEEEEEEEE HBA_HUMAN -DLS----HGSAQVKGH6KKVADALTNAVAHV---D--DMPNALSALSDLHAHKL-HBB_HUMAN GDLSTPDAVMGNPKVKAHGKKVLGAFSDGLAHL---D--NLKGTFATLSELHCDKL-MYG_PHYCA KHLKTEAEMKASEDLKKHGVTVLTALGAILKK---K-GHHEAELKPLAQSHATKH-GLB3_CHITP AG-KDLESIKGTAPFETHANRIVGFFSKIIGEL--P--NIEADVNTFVASHKPRG-GLB5_PETMA KGLTTADQLKKSADVRWHAERIINAVNDAVASM--DDTEKMSMKLRDLSGKHAKSF-LGB2_LUPLU LK-GTSEVPQNNPELQAHAGKVFKLVYEAAIQLQVVTGVVVTDATLKNLGSYHYSKG-GLB1_GLYDI SG----AS---DPGVAALGAKVLAQIGVAVSHL--GDEGKMVAQMKAVGVRHKGYGN .. . v..Hg kv. a a...l d . t . а 1. 1 н HBA HUMAN -RVDPVNFKLLSHCLLVTLAAHLPAEFTPAVHASLDKFLASVSTVLTSKYR-----HVDPENFRLLGNVLVCVLAHHFGKEFTPPVQAAYQKVVAGVANALAHKYH-----KIPIKYLEFISEAIIHVLHSRHPGDFGADAQGAMNKALELFRKDIAAKYKELGYQG --VTHDQLNNFRAGFVSYMKAHT--DFA-GAEAAWGATLDTFFGMIFSKM---

Alignment of 7 globins. A-H mark 8 alpha helices. Consensus line: upper case = 6/7, lower = 4/7, dot=3/7.

Could we have a profile (aka weight matrix) w/ indels?

Profile Hmm Structure

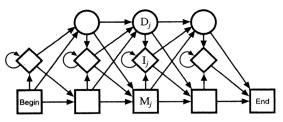


Figure 5.2 The transition structure of a profile HMM.

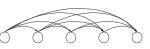
Match states (20 emission probabilities)

Insert states (Background emission probabilities)

Delete states (silent - no emission)

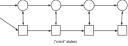
Silent States

Example: chain of states, can skip some



Problem: many parameters.

A solution: chain of "silent" states: fewer parameters (but less detailed control)



Algorithms: basically the same.

Using Profile HMM's

Search

Forward or Viterbi

Scoring

Log likelihood (length adjusted)

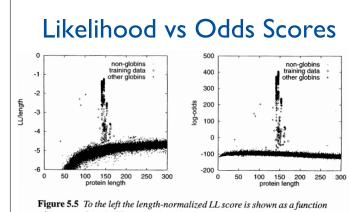
Log odds vs background

Z scores from either

next slides

Alignment

Viterbi



of sequence length. The right plot shows the same for the log-odds score.

Z-Scores 25 11 Europe 10 20 10 10 150 200 250 300 10 150 200 250 300 10 150 200 250 300 10 150 200 250 300 10 150 200 250 300 10 150 200 250 300 10 150 200 250 300 10 150 200 250 300 10 150 200 250 300 10 150 200 250 300 10 150 200 250 300 10 150 200 250 300 10 150 200 250 300 150 200 250 250 150 200 250 250 150 200 250 250 150 200 250 250 150 200 250

Figure 5.6 The Z-score calculated from the LL scores (left) and the log-odds (right).

Model-building refinements

Pseudocounts (count = 0 common when training with 20 aa's)

$$e_i(a) = rac{C_{i,a}^{'} + A \cdot q_a}{\sum_a C_{i,a} + A}, \;\; A \sim 20, \; q_a = \; {
m background}$$
 (~50 training sequences)

Pseudocount "mixtures", e.g. separate pseudocount vectors for various contexts (hydrophobic regions, buried regions,...)

(~10-20 training sequences)

Pfam Model Building

Hand-curated "seed" multiple alignments

Train profile HMM from seed alignment

Hand-chosen score threshold(s)

Automatic classification/alignment of all other protein sequences

7973 families in Rfam 18.0, 8/2005 (covers ~75% of proteins)

More refinements

Weighting: may need to down weight highly similar sequences to reflect phylogenetic or sampling biases, etc.

Match/insert assignment: Simple threshold, e.g. "> 50% gap ⇒ insert", may be suboptimal. Can use forward-algorithm-like dynamic programming to compute max *a posteriori* assignment.

Numerical Issues

Products of many probabilities $\rightarrow 0$

For Viterbi: just add logs

For forward/backward: also work with logs, but you need sums of products, so need "log-of-sum-of-product-of-exp-of-logs", e.g., by table/interpolation

Keep high precision and perhaps scale factor

Working with log-odds also helps.

Model structure

Define it as well as you can.

In principle, you can allow all transitions and hope to learn their probabilities from data, but it usually works poorly – too many local optima

