# 1 Non-Deterministic Search

Picture a robot runner, coming to the end of his first ever marathon. Though it seems likely he will complete the race and claim the accompanying everlasting glory, it's by no means guaranteed. He may pass out from exhaustion or misstep and slip and fall, tragically breaking both of his legs. Even more unlikely, a literally earth-shattering earthquake may spontaneously occur, swallowing up the runner mere inches before he crosses the finish line. Such possibilities add a degree of uncertainty to the runner's actions, and it's this uncertainty that will be the subject of the following discussion. In the first and second note, we talked about traditional search problems and how to solve them; then, in the third note, we changed our model to account for adversaries and other agents in the world that influenced our path to goal states. Now, we'll change our model again to account for another influencing factor - the dynamics of world itself. The environment in which an agent is placed may subject the agent's actions to being nondeterministic, which means that there are multiple possible successor states that can result from an action taken in some state. This is, in fact, the case in many card games such as poker or blackjack, where there exists an inherent uncertainty from the randomness of card dealing. Such problems where the world poses a degree of uncertainty are known as **nondeterministic search problems**, and can be solved with models known as **Markov decision processes**, or MDPs.

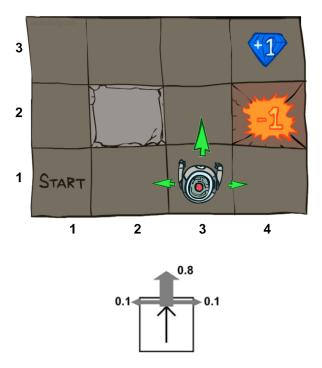


Figure 1: The Grid World example mentioned in the lecture, where the agent may move to adjacent squares non-deterministically and receive rewards according to the final consequences.

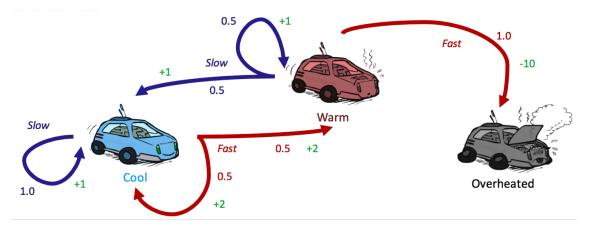
#### 2 Markov Decision Processes

A Markov Decision Process is defined by several properties:

- A set of states *S*. States in MDPs are represented in the same way as states in traditional search problems.
- A set of actions *A*. Actions in MDPs are also represented in the same way as in traditional search problems.
- A start state.
- Possibly one or more terminal states.
- Possibly a **discount factor**  $\gamma$ . We'll cover discount factors shortly.
- A transition function T(s, a, s'). Since we have introduced the possibility of nondeterministic actions, we need a way to delineate the likelihood of the possible outcomes after taking any given action from any given state. The transition function for a MDP does exactly this it's a probability function which represents the probability that an agent taking an action  $a \in A$  from a state  $s \in S$  ends up in a state  $s' \in S$ .
- A reward function R(s, a, s'). Typically, MDPs are modeled with small "living" rewards at each step to reward an agent's survival, along with large rewards for arriving at a terminal state. Rewards may be positive or negative depending on whether or not they benefit the agent in question, and the agent's objective is naturally to acquire the maximum reward possible before arriving at some terminal state. Sometimes, the reward function can depend only on the states, denoted as R(s) or R(s').

### The Racecar Example

Constructing a MDP for a situation is quite similar to constructing a state-space graph for a search problem, with a couple additional caveats. Consider the motivating example of a racecar:



There are three possible states,  $S = \{cool, warm, overheated\}$ , and two possible actions  $A = \{slow, fast\}$ . Just like in a state-space graph, each of the three states is represented by a node, with edges representing actions. Overheated is a terminal state, since once a racecar agent arrives at this state, it can no longer perform any actions for further rewards (it's a sink state in the MDP and has no outgoing edges). Notably, for nondeterministic actions, there are multiple edges representing the same action from the same state with differing successor states. Each edge is annotated not only with the action it represents, but also a transition probability and corresponding reward. These are summarized below:

- Transition Function: T(s, a, s')
  - -T(cool, slow, cool) = 1
  - T(warm, slow, cool) = 0.5
  - -T(warm, slow, warm) = 0.5
  - T(cool, fast, cool) = 0.5
  - -T(cool, fast, warm) = 0.5
  - -T(warm, fast, overheated) = 1

- Reward Function: R(s, a, s')
  - -R(cool, slow, cool) = 1
  - -R(warm, slow, cool) = 1
  - -R(warm, slow, warm) = 1
  - -R(cool, fast, cool) = 2
  - -R(cool, fast, warm) = 2
  - R(warm, fast, overheated) = -10

We represent the movement of an agent through different MDP states over time with discrete **timesteps**, defining  $s_t \in S$  and  $a_t \in A$  as the state in which an agent exists and the action which an agent takes at timestep t respectively. An agent starts in state  $s_0$  at timestep 0, and takes an action at every timestep. The movement of an agent through a MDP can thus be modeled as follows:

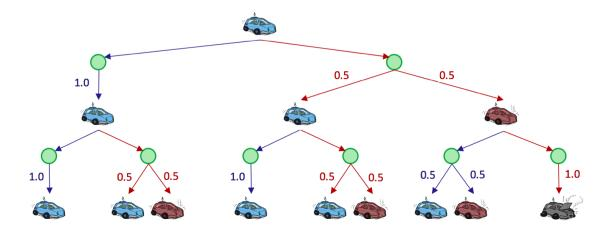
$$s_0 \xrightarrow{a_0} s_1 \xrightarrow{a_1} s_2 \xrightarrow{a_2} s_3 \xrightarrow{a_3} \dots$$

Additionally, knowing that an agent's goal is to maximize it's reward across all timesteps, we can correspondingly express this mathematically as a maximization of the following utility function:

$$V([s_0, a_0, s_1, a_1, s_2, \ldots]) = R(s_0, a_0, s_1) + R(s_1, a_1, s_2) + R(s_2, a_2, s_3) + \ldots$$

Markov decision processes, like state-space graphs, can be unraveled into search trees. Uncertainty is modeled in these search trees with **Q-states**, also known as **action states**, essentially identical to expectimax chance nodes. This is a fitting choice, as Q-states use probabilities to model the uncertainty that the environment will land an agent in a given state just as expectimax chance nodes use probabilities to model the uncertainty that adversarial agents will land our agent in a given state through the move these agents select. The Qstate represented by having taken action a from state s is notated as the tuple (s, a).

Observe the unraveled search tree for our racecar, truncated to depth-2:



The green nodes represent Q-states, where an action has been taken from a state but has yet to be resolved into a successor state. It's important to understand that agents spend zero timesteps in Q-states, and that they are simply a construct created for ease of representation and development of MDP algorithms.

# Finite Horizons and Discounting

There is an inherent problem with our racecar MDP - we haven't placed any time constraints on the number of timesteps for which a racecar can take actions and collect rewards. With our current formulation, it could routinely choose a=slow at every timestep forever, safely and effectively obtaining infinite reward without any risk of overheating. This is prevented by the introduction of **finite horizons** and/or **discount factors**. An MDP enforcing a finite horizon is simple - it essentially defines a "lifetime" for agents, which gives them some set number of timesteps n to accrue as much reward as they can before being automatically terminated. We'll return to this concept shortly.

Discount factors are slightly more complicated, and are introduced to model an exponential decay in the value of rewards over time. Concretely, with a discount factor of  $\gamma$ , taking action  $a_t$  from state  $s_t$  at timestep t and ending up in state  $s_{t+1}$  results in a reward of  $\gamma^t R(s_t, a_t, s_{t+1})$  instead of just  $R(s_t, a_t, s_{t+1})$ . Now, instead of maximizing the **additive utility** 

$$V([s_0, a_0, s_1, a_1, s_2, ...]) = R(s_0, a_0, s_1) + R(s_1, a_1, s_2) + R(s_2, a_2, s_3) + ...$$

we attempt to maximize discounted utility

$$V([s_0, a_0, s_1, a_1, s_2, \ldots]) = R(s_0, a_0, s_1) + \gamma R(s_1, a_1, s_2) + \gamma^2 R(s_2, a_2, s_3) + \ldots$$

Noting that the above definition of a discounted utility function looks similar to a **geometric series** with ratio  $\gamma$ , we can prove that it's guaranteed to be finite-valued as long as the constraint  $|\gamma| < 1$ 

(where |n| denotes the absolute value operator) is met through the following logic:

$$V([s_0, s_1, s_2, ...]) = R(s_0, a_0, s_1) + \gamma R(s_1, a_1, s_2) + \gamma^2 R(s_2, a_2, s_3) + ...$$
$$= \sum_{t=0}^{\infty} \gamma^t R(s_t, a_t, s_{t+1}) \le \sum_{t=0}^{\infty} \gamma^t R_{max} = \left[\frac{R_{max}}{1 - \gamma}\right]$$

where  $R_{max}$  is the maximum possible reward attainable at any given timestep in the MDP. Typically,  $\gamma$  is selected strictly from the range  $0 < \gamma < 1$  since values values in the range  $-1 < \gamma \leq 0$  are simply not meaningful in most real-world situations—a negative value for  $\gamma$  means the reward for a state s would flip-flop between positive and negative values at alternating timesteps.

#### Markovianess

Markov decision processes are "markovian" in the sense that they satisfy the **Markov property**, or **memoryless property**, which states that the future and the past are conditionally independent, given the present. Intuitively, this means that, if we know the present state, knowing the past doesn't give us any more information about the future. To express this mathematically, consider an agent that has visited states  $s_0, s_1, ..., s_t$  after taking actions  $a_0, a_1, ..., a_{t-1}$  in some MDP, and has just taken action  $a_t$ . The probability that this agent then arrives at state  $s_{t+1}$  given their history of previous states visited and actions taken can be written as follows:

$$P(S_{t+1} = s_{t+1} | S_t = s_t, A_t = a_t, S_{t-1} = s_{t-1}, A_{t-1} = a_{t-1}, ..., S_0 = s_0)$$

where each  $S_t$  denotes the random variable representing our agent's state and  $A_t$  denotes the random variable representing the action our agent takes at time t. The Markov property states that the above probability can be simplified as follows:

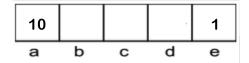
$$P(S_{t+1} = s_{t+1} | S_t = s_t, A_t = a_t, S_{t-1} = s_{t-1}, A_{t-1} = a_{t-1}, ..., S_0 = s_0) = P(S_{t+1} = s_{t+1} | S_t = s_t, A_t = a_t)$$

which is "memoryless" in the sense that the probability of arriving in a state s' at time t+1 depends only on the state s and action a taken at time t, not on any earlier states or actions. In fact, it is these memoryless probabilities which are encoded by the transition function: T(s,a,s') = P(s'|s,a).

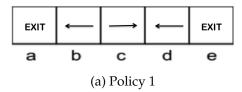
# 3 Solving Markov Decision Processes

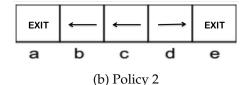
Recall that in deterministic, non-adversarial search, solving a search problem means finding an optimal plan to arrive at a goal state. Solving a Markov decision process, on the other hand, means finding an optimal **policy**  $\pi^*: S \to A$ , a function mapping each state  $s \in S$  to an action  $a \in A$ . An explicit policy  $\pi$  defines a reflex agent - given a state s, an agent at s implementing  $\pi$  will select  $a = \pi(s)$  as the appropriate action to make without considering future consequences of its actions. An optimal policy is one that if followed by the implementing agent, will yield the maximum expected total reward or utility.

Consider the following MDP with  $S = \{a, b, c, d, e\}$ ,  $A = \{East, West, Exit\}$  (with Exit being a valid action only in states a and e and yielding rewards of 10 and 1 respectively), a discount factor  $\gamma = 0.1$ , and deterministic transitions:



Two potential policies for this MDP are as follows:





With some investigation, it's not hard to determine that Policy 2 is optimal. Following the policy until making action a = Exit yields the following rewards for each start state:

<b>Start State</b>	Reward
a	10
b	1
С	0.1
d	0.1
e	1

We'll now learn how to solve such MDPs (and much more complex ones!) algorithmically using the **Bellman equation** for Markov decision processes.

# The Bellman Equation

In order to talk about the Bellman equation for MDPs, we must first introduce two new mathematical quantities:

- The optimal value of a state s,  $V^*(s)$  the optimal value of s is the expected value of the utility an optimally-behaving agent that starts in s will receive, over the rest of the agent's lifetime. Note that frequently in the literature the same quantity is denoted with  $V^*(s)$ .
- The optimal value of a Q-state (s, a),  $Q^*(s, a)$  the optimal value of (s, a) is the expected value of the utility an agent receives after starting in s, taking a, and acting optimally henceforth.

Using these two new quantities and the other MDP quantities discussed earlier, the Bellman equation is defined as follows:

$$V^*(s) = \max_{a} \sum_{s'} T(s, a, s') [R(s, a, s') + \gamma V^*(s')]$$

Before we begin interpreting what this means, let's also define the equation for the optimal value of a Q-state (more commonly known as an optimal **Q-value**):

$$Q^*(s, a) = \sum_{s'} T(s, a, s') [R(s, a, s') + \gamma V^*(s')]$$

Note that this second definition allows us to reexpress the Bellman equation as

$$V^*(s) = \max_a Q^*(s, a)$$

which is a dramatically simpler quantity. The Bellman equation is an example of a *dynamic pro- gramming equation*, an equation that decomposes a problem into smaller subproblems via an inherent recursive structure. We can see this inherent recursion in the equation for the Q-value of a state, in the term  $[R(s,a,s')+\gamma V^*(s')]$ . This term represents the total utility an agent receives by first taking a from s and arriving at s' and then acting optimally henceforth. The immediate reward from the action a taken, R(s,a,s'), is added to the optimal discounted sum of rewards attainable from s',  $V^*(s')$ , which is discounted by  $\gamma$  to account for the passage of one timestep in taking action a. Though in most cases there exists a vast number of possible sequences of states and actions from s' to some terminal state, all this detail is abstracted away and encapsulated in a single recursive value,  $V^*(s')$ .

We can now take another step outwards and consider the full equation for Q-value. Knowing  $[R(s, a, s') + \gamma V^*(s')]$  represents the utility attained by acting optimally after arriving in state s' from Q-state (s, a), it becomes evident that the quantity

$$\sum_{s'} T(s, a, s') [R(s, a, s') + \gamma V^*(s')]$$

is simply a weighted sum of utilities, with each utility weighted by its probability of occurrence. This is by definition the *expected utility* of acting optimally from Q-state (s,a) onwards! This completes our analysis and gives us enough insight to interpret the full Bellman equation—the optimal value of a state,  $V^*(s)$ , is simply the *maximum expected utility* over all possible actions from s. Computing maximum expected utility for a state s is essentially the same as running expectimax—we first compute the expected utility from each Q-state (s,a) (equivalent to computing the value of chance nodes), then compute the maximum over these nodes to compute the maximum expected utility (equivalent to computing the value of a maximizer node).

One final note on the Bellman equation – its usage is as a *condition* for optimality. In other words, if we can somehow determine a value V(s) for every state  $s \in S$  such that the Bellman equation holds true for each of these states, we can conclude that these values are the optimal values for their respective states. Indeed, satisfying this condition implies  $\forall s \in S$ ,  $V(s) = V^*(s)$ .

### 4 Value Iteration

Now that we have a framework to test for optimality of the values of states in a MDP, the natural follow-up question to ask is how to actually compute these optimal values. To answer this

question, we need **time-limited values** (the natural result of enforcing finite horizons). The time-limited value for a state s with a time-limit of k timesteps is denoted  $V_k(s)$ , and represents the maximum expected utility attainable from s given that the Markov decision process under consideration terminates in k timesteps. Equivalently, this is what a depth-k expectimax run on the search tree for a MDP returns.

**Value iteration** is a **dynamic programming algorithm** that uses an iteratively longer time limit to compute time-limited values until convergence (that is, until the V values are the same for each state as they were in the past iteration:  $\forall s, V_{k+1}(s) = V_k(s)$ ). It operates as follows:

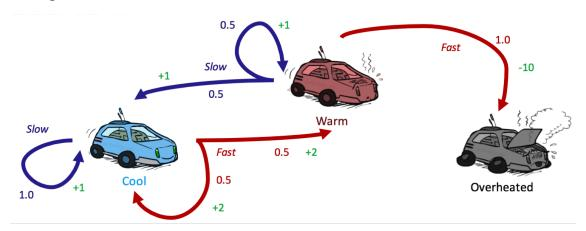
- 1.  $\forall s \in S$ , initialize  $V_0(s) = 0$ . This should be intuitive, since setting a time limit of 0 timesteps means no actions can be taken before termination, and so no rewards can be acquired.
- 2. Repeat the following update rule until convergence:

$$\forall s \in S, \ V_{k+1}(s) \leftarrow \max_{a} \sum_{s'} T(s, a, s') [R(s, a, s') + \gamma V_k(s')]$$

At iteration k of value iteration, we use the time-limited values for with limit k for each state to generate the time-limited values with limit (k+1). In essence, we use computed solutions to subproblems (all the  $V_k(s)$ ) to iteratively build up solutions to larger subproblems (all the  $V_{k+1}(s)$ ); this is what makes value iteration a dynamic programming algorithm.

The complexity of each iteration is  $O(|S|^2|A|)$  and policy may converge long before values do.

Let's see a few updates of value iteration in practice by revisiting our racecar MDP from earlier, introducing a discount factor of  $\gamma = 1$ :



We begin value iteration by initialization of all  $V_0(s) = 0$ :

	cool	warm	overheated
$V_0$	0	0	0

In our first round of updates, we can compute  $\forall s \in S, \ V_1(s)$  as follows:

$$\begin{array}{rcl} V_1(cool) & = & \max\{1\cdot[1+1\cdot0], \ 0.5\cdot[2+1\cdot0] + 0.5\cdot[2+1\cdot0]\} \\ & = & \max\{1,2\} \\ & = & \boxed{2} \\ V_1(warm) & = & \max\{0.5\cdot[1+1\cdot0] + 0.5\cdot[1+1\cdot0], \ 1\cdot[-10+1\cdot0]\} \\ & = & \max\{1,-10\} \\ & = & \boxed{1} \\ V_1(overheated) & = & \max\{\} \\ & = & \boxed{0} \end{array}$$

	cool	warm	overheated
$V_0$	0	0	0
$V_1$	2	1	0

Similarly, we can repeat the procedure to compute a second round of updates with our newfound values for  $V_1(s)$  to compute  $V_2(s)$ .

$$V_{2}(cool) = \max\{1 \cdot [1+1 \cdot 2], 0.5 \cdot [2+1 \cdot 2] + 0.5 \cdot [2+1 \cdot 1]\}$$

$$= \max\{3, 3.5\}$$

$$= \boxed{3.5}$$

$$V_{2}(warm) = \max\{0.5 \cdot [1+1 \cdot 2] + 0.5 \cdot [1+1 \cdot 1], 1 \cdot [-10+1 \cdot 0]\}$$

$$= \max\{2.5, -10\}$$

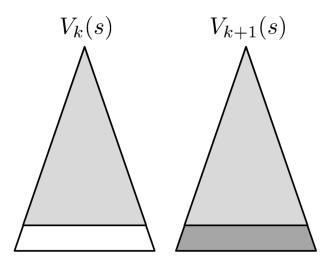
$$= \boxed{2.5}$$

$$V_{2}(overheated) = \max\{\}$$

$$= \boxed{0}$$

	cool	warm	overheated
$V_0$	0	0	0
$V_1$	2	1	0
$V_2$	3.5	2.5	0

It's worthwhile to observe that  $V^*(s)$  for any terminal state must be 0, since no actions can ever be taken from any terminal state to reap any rewards.



## Value Iteration Convergence

#### Case 1:

if the tree has maximum depth M, then V\_M holds the actual untruncated values.

Case 2: if the discount is less than 1:

 $V_k$  and  $V_k+1$  can be both viewed as depth k+1 expectimax results in nearly identical search trees. But the  $V_k$  tree has zero rewards at the bottom layer. The bottom layer of the  $V_k+1$  tree has (at best) all  $R_m$ . And since value iteration is discounted by a factor of  $\gamma$ , the two trees differ at most  $\gamma^k * R_{max}$ . As k increases, the values converge.

# 5 Policy Iteration

Recall that our ultimate goal in solving a MDP is to determine an optimal policy. This can be done once all optimal values for states are determined using a method called **policy extraction**. The intuition behind policy extraction is very simple: if you're in a state s, you should take the action a which yields the maximum expected utility. Not surprisingly, a is the action that takes us to the Q-state with maximum Q-value, allowing for a formal definition of the optimal policy:

$$\forall s \in S, \ \pi^*(s) = \operatorname*{argmax}_{a} Q^*(s, a) = \operatorname*{argmax}_{a} \sum_{s'} T(s, a, s') [R(s, a, s') + \gamma V^*(s')]$$

Value iteration can be quite slow. At each iteration, we must update the values of all |S| states (where |n| refers to the cardinality operator), each of which requires iteration over all |A| actions as we compute the Q-value for each action. The computation of each of these Q-values, in turn, requires iteration over each of the |S| states again, leading to a poor runtime of  $O(|S|^2|A|)$ . Additionally, when all we want to determine is the optimal policy for the MDP, value iteration tends to

do a lot of overcomputation since the policy as computed by policy extraction generally converges significantly faster than the values themselves. The fix for these flaws is to use **policy iteration** as an alternative, an algorithm that maintains the optimality of value iteration while providing significant performance gains. Policy iteration operates as follows:

- 1. Define an *initial policy*. This can be arbitrary, but policy iteration will converge faster the closer the initial policy is to the eventual optimal policy.
- 2. Repeat the following until convergence:
  - Evaluate the current policy with **policy evaluation**. For a policy  $\pi$ , policy evaluation means computing  $V^{\pi}(s)$  for all states s, where  $V^{\pi}(s)$  is expected utility of starting in state s when following  $\pi$ :

$$V^{\pi}(s) = \sum_{s'} T(s, \pi(s), s') [R(s, \pi(s), s') + \gamma V^{\pi}(s')]$$

Define the policy at iteration i of policy iteration as  $\pi_i$ . Since we are fixing a single action for each state, we no longer need the  $\max$  operator which effectively leaves us with a system of |S| equations generated by the above rule. Each  $V^{\pi_i}(s)$  can then be computed by simply solving this system. Alternatively, we can also compute  $V^{\pi_i}(s)$  by using the following update rule until convergence, just like in value iteration:

$$V_{k+1}^{\pi_i}(s) \leftarrow \sum_{s'} T(s, \pi_i(s), s') [R(s, \pi_i(s), s') + \gamma V_k^{\pi_i}(s')]$$

However, this second method is typically slower in practice.

Once we've evaluated the current policy, use policy improvement to generate a better
policy. Policy improvement uses policy extraction on the values of states generated by
policy evaluation to generate this new and improved policy:

$$\pi_{i+1}(s) = \underset{a}{\operatorname{argmax}} \sum_{s'} T(s, a, s') [R(s, a, s') + \gamma V^{\pi_i}(s')]$$

If  $\pi_{i+1} = \pi_i$ , the algorithm has converged, and we can conclude that  $\pi_{i+1} = \pi_i = \pi^*$ .