Multiple Access

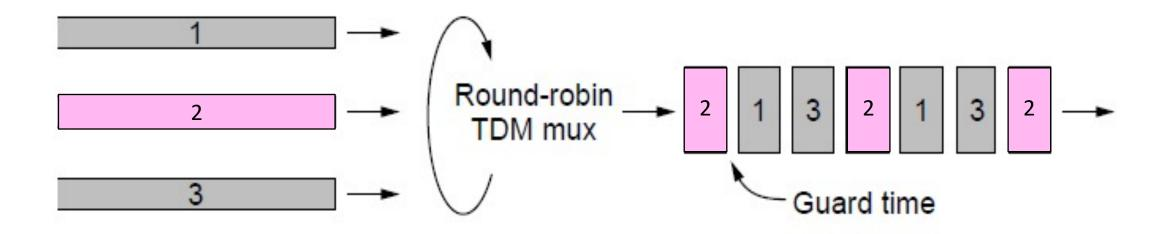
CSE 461 University of Washington

Торіс

- Multiplexing is the network word for the sharing of a resource
- Classic scenario is sharing a link among different users
 - Time Division Multiplexing (TDM)
 - Frequency Division Multiplexing (FDM)

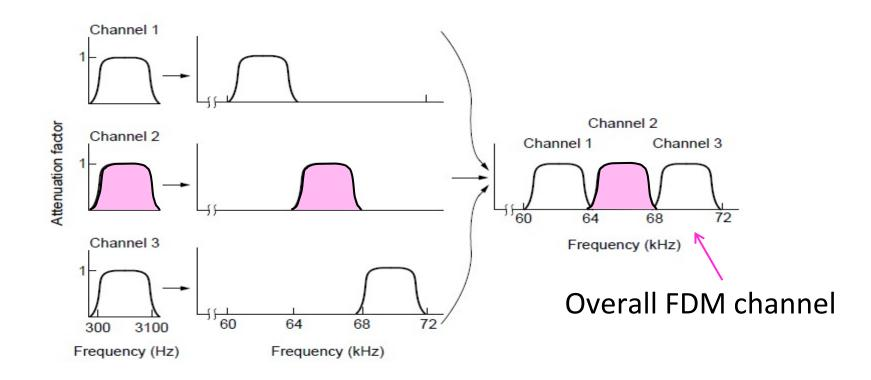
Time Division Multiplexing (TDM)

•Users take turns on a fixed schedule



Frequency Division Multiplexing (FDM)

• Put different users on different frequency bands

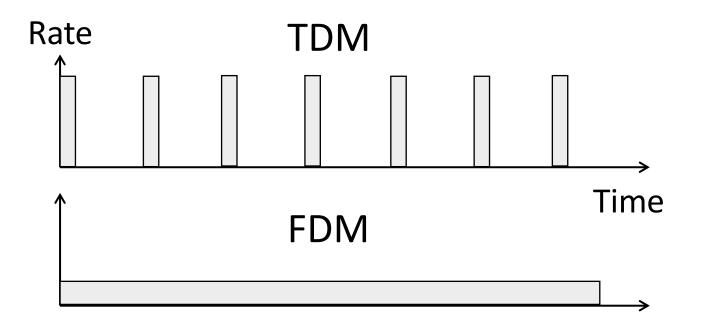


TDM versus FDM

• In TDM a user sends at a high rate a fraction of the time; in FDM, a user sends at a low rate all the time

TDM versus FDM (2)

• In TDM a user sends at a high rate a fraction of the time; in FDM, a user sends at a low rate all the time

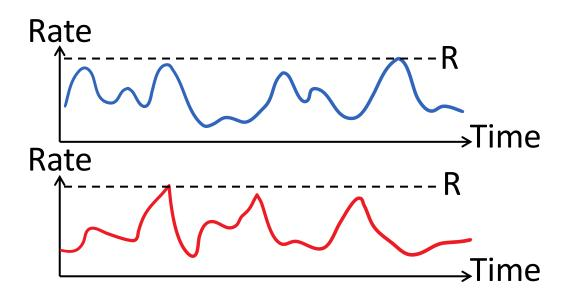


TDM/FDM Usage

- Statically divide a resource
 - Suited for continuous traffic, fixed number of users
- Widely used in telecommunications
 - TV and radio stations (FDM)
 - GSM (2G cellular) allocates calls using TDM within FDM

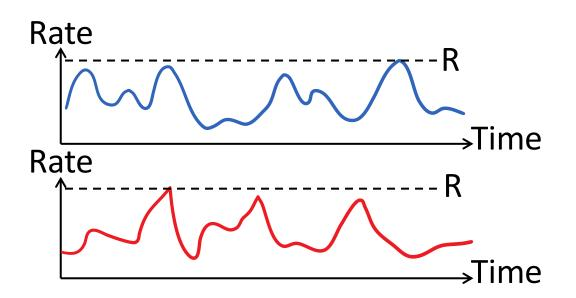
Multiplexing Network Traffic

- Network traffic is <u>bursty</u>
 - ON/OFF sources
 - Load varies greatly over time



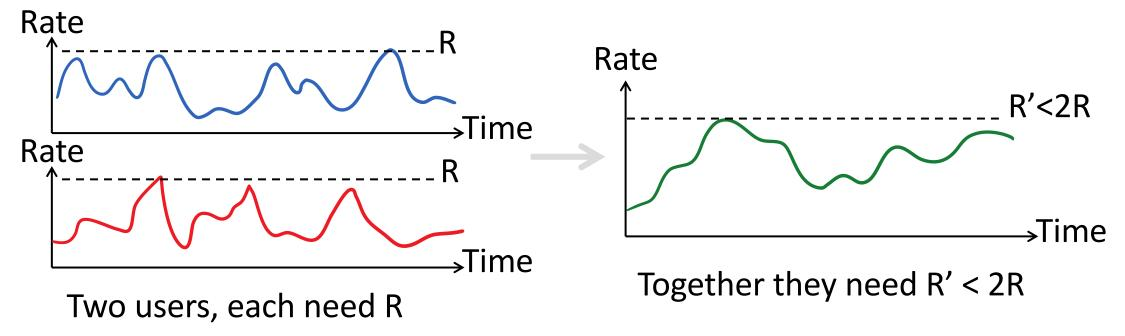
Multiplexing Network Traffic (2)

- Network traffic is <u>bursty</u>
 - Inefficient to always allocate user their ON needs with TDM/FDM



Multiplexing Network Traffic (3)

• <u>Multiple access</u> schemes multiplex users according to demands – for gains of statistical multiplexing



CSE 461 University of Washington

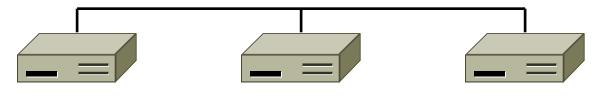
How to control?

Two classes of multiple access algorithms

- Centralized: Use a "Scheduler" to pick who transmits and when
 - Scales well and is usually efficient, but requires setup and management
 - Example: Cellular networks (tower coordinates)
- **Distributed**: Have participants "figure it out" via some mechanism
 - Operates well under low load and easy set up but scaling efficiently is hard
 - Example: WiFi networks

Distributed (random) Access

- How do nodes share a single link? Who sends when?
 - Explore with a simple model



- Assume no-one is in charge
 - Distributed system

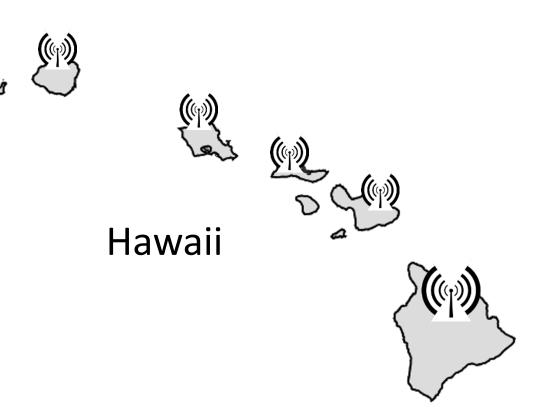
Distributed (random) Access (2)

- We will explore random <u>multiple access control</u> (MAC) protocols
 - This is the basis for <u>classic Ethernet</u>
 - Remember: data traffic is bursty



ALOHA Network

- Seminal computer network connecting the Hawaiian islands in the late 1960s
 - When should nodes send?
 - A new protocol was devised by Norm Abramson ...



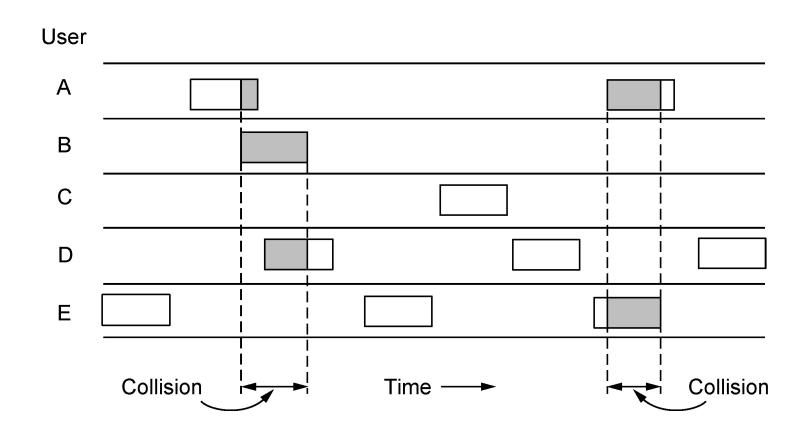
ALOHA Protocol

- Simple idea:
 - Node just sends when it has traffic.
 - If there was a collision (no ACK received) then wait a random time and resend
- That's it!

ALOHA Protocol (2)

• Some frames will be lost, but many may get through...

• Limitations?

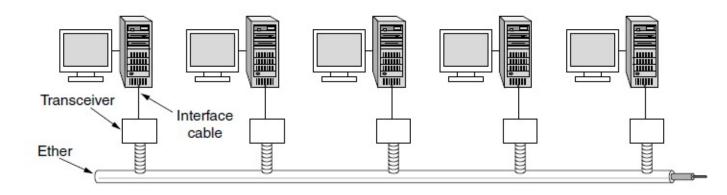



ALOHA Protocol (3)

- Simple, decentralized protocol that works well under low load!
- Not efficient under high load
 - Analysis shows at most 18% efficiency
 - Improvement: divide time into slots and efficiency goes up to 36%
- We'll look at other improvements

Classic Ethernet

- ALOHA inspired Bob Metcalfe to invent Ethernet for LANs in 1973
 - Nodes share 10 Mbps coaxial cable
 - Hugely popular in 1980s, 1990s





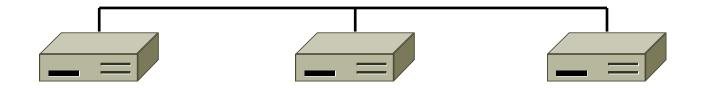
: © 2009 IEEE

CSMA (Carrier Sense Multiple Access)

- Improve ALOHA by listening for activity before we send (Doh!)
 - Easy with wires, recently made possible for wireless
- So does this eliminate collisions?
 - Why or why not?

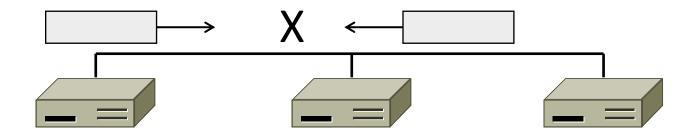


• Still possible to listen and hear nothing when another node is sending because of delay



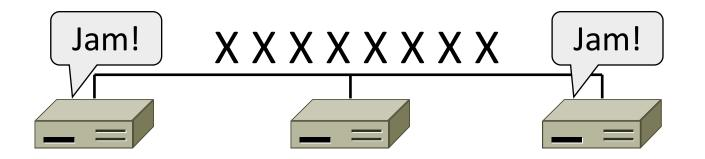


 CSMA is a good defense against collisions only when BD is small



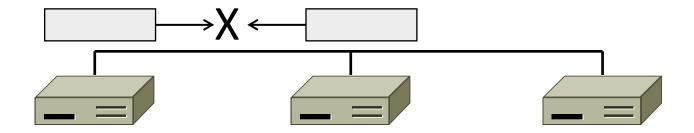
CSMA/CD (with Collision Detection)

- Can reduce the cost of collisions by detecting them and aborting (Jam) the rest of the frame time
 - Again, easy with wires, recently made possible for wireless



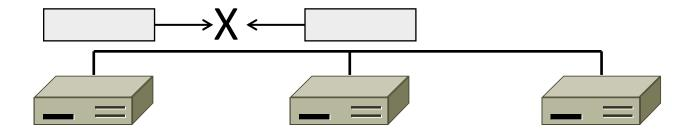
CSMA/CD Complications

Everyone who collides needs to know it happened
How long do we need to wait to know there wasn't a JAM?



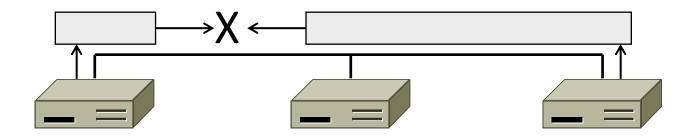
CSMA/CD Complications

- Everyone who collides needs to know it happened
 - How long do we need to wait to know there wasn't a JAM?
 - Time window in which a node may hear of a collision (transmission + jam) is 2D seconds



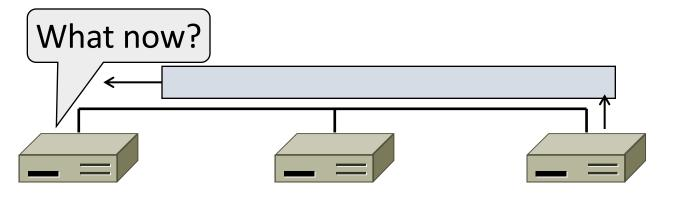
CSMA/CD Complications (2)

- Impose a minimum frame length of 2D seconds
 - So node can't finish before collision
 - Ethernet minimum frame is 64 bytes Also sets maximum network length (500m w/ coax, 100m w/ Twisted Pair)



CSMA "Persistence"

• What should a node do if another node is sending?



• Idea: Wait until it is done, and send

CSMA "Persistence" (2)

- Problem is that multiple waiting nodes will queue up then collide
 - More load, more of a problem



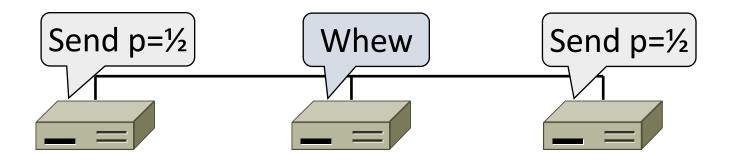
CSMA "Persistence" (2)

- Problem is that multiple waiting nodes will queue up then collide
 - Ideas?



CSMA "Persistence" (3)

- Intuition for a better solution
 - If there are N queued senders, we want each to send next with probability 1/N

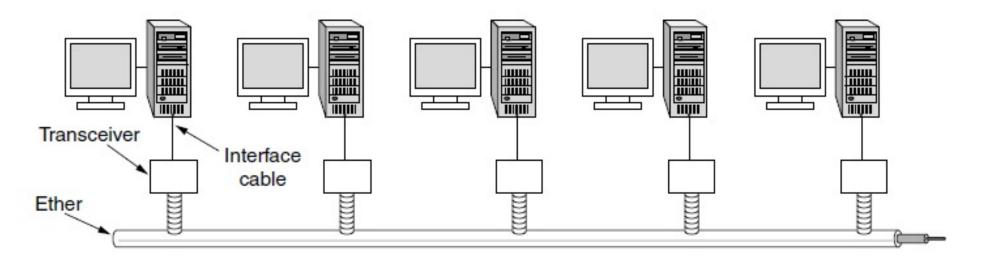


Binary Exponential Backoff (BEB)

- Cleverly estimates the probability
 - 1st collision, wait 0 or 1 frame times
 - 2nd collision, wait from 0 to 3 times
 - 3rd collision, wait from 0 to 7 times ...
- BEB doubles interval for each successive collision
 - Quickly gets large enough to work
 - Very efficient in practice

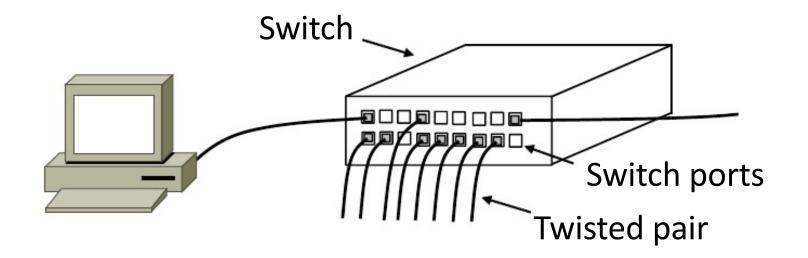
Classic Ethernet, or IEEE 802.3

- Most popular LAN of the 1980s, 1990s
 - 10 Mbps over shared coaxial cable
 - Multiple access with persistent CSMA/CD with BEB



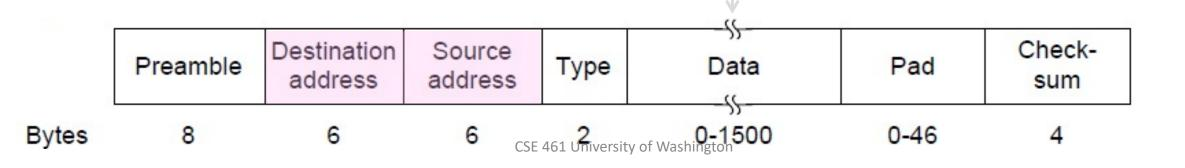
Modern Ethernet

 Based on switches, not multiple access, but still called Ethernet



Ethernet Frame Format

- Has addresses to identify the sender and receiver
- CRC-32 for error detection; no ACKs or retransmission
- Start of frame identified with physical layer preamble Packet from Network layer (IP)



Recap: MAC layer ideas

- Random wait times upon collisions
- Carrier sense
 - Persistence
- Collision detection
- Binary exponential backoff