Animation principles

Brian Curless CSE 457 Spring 2015

Reading

Required:

◆ John Lasseter. Principles of traditional animation applied to 3D computer animation. Proceedings of SIGGRAPH (Computer Graphics) 21(4): 35-44, July 1987. (online handout)

Recommended:

- Frank Thomas and Ollie Johnston, Disney animation:
 The Illusion of Life, Hyperion, 1981.
- Michael Comet tutorial (source for the ball and green bug examples in this lecture):
 - http://www.cometcartoons.com/3ddocs/charanim/index.html

Character animation

Goal: make characters that move in a convincing way to communicate personality and mood.

Walt Disney developed a number of principles.

Computer graphics animators have adapted them to 3D animation.

Animation Principles

The following are a set of principles to keep in mind:

- 1. Squash and stretch
- 2. Staging
- 3. Timing
- 4. Anticipation
- 5. Follow through
- 6. Overlapping action
- 7. Secondary action
- 8. Straight-ahead vs. pose-to-pose vs. blocking
- 9. Arcs
- 10. Slow in, slow out
- 11. Exaggeration
- 12. Appeal

We will consider each...

Squash and stretch

Squash: flatten an object or character by pressure or by its own power.

Stretch: used to increase the sense of speed and emphasize the squash by contrast.

Note: keep volume constant!

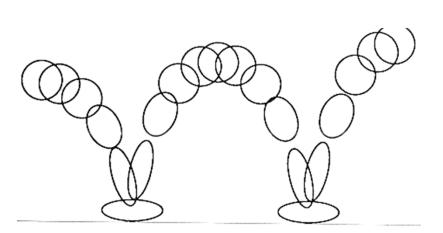


FIGURE 2. Squash & stretch in bouncing ball.

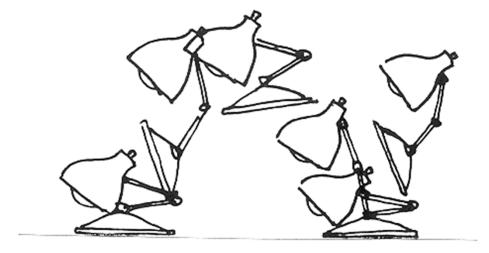


FIGURE 3. Squash & stretch in Luxo Jr.'s hop.

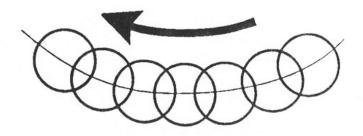


FIGURE 4a. In slow action, an object's position overlaps from frame to frame which gives the action a smooth appearance to the eye.




FIGURE 4b. Strobing occurs in a faster action when the object's positions do not overlap and the eye perceives seperate images.

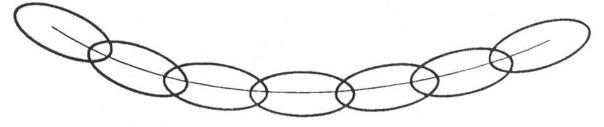




FIGURE 4c. Stretching the object so that it's positions overlap again will relieve the strobing effect.



1928— Oswald shows determination by lifting his chest with one hand in front and one in back. While the gesture is easily recognizable, it is little more than a diagram of the action.



ANIMATOR: Norm Ferguson
—Shanghaied

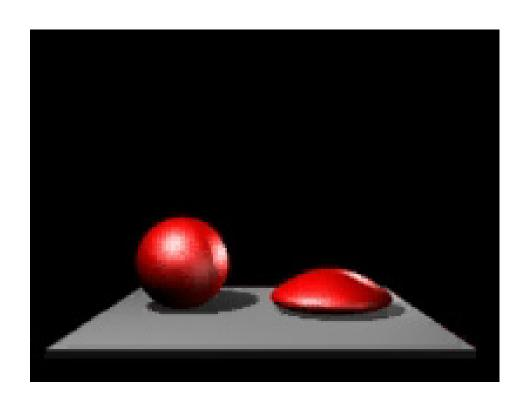
1934—Peg Leg Pete does the same gesture, only now there is more belly than chest involved. This broader action gave the impression of a round solid character with a combination of life and spirit—and fat.




ANIMATOR: Jack Campbell—The Riveter.

1940— The gesture has been done so often by this time that it is almost a gag in itself. An action this broad loses realism, but gains a type of comedy.









Staging

Present the idea so it is unmistakably clear.

Audience can only see one thing at a time.

Useful guide: stage actions in silhouette.





In dialogue, characters face 3/4 towards the camera, not right at each other.

Timing

An action generally consists of anticipation, the action, and the reaction. Don't dwell too long on any of these.

Timing also reflects the weight of an object:

- light objects move quickly
- heavier objects move more slowly

Timing can completely change the meaning of an action.

Timing (cont'd)

The many meanings of a simple head turn:

NO inbetweens

ONE inbetween

TWO inbetweens

THREE inbetweens

FOUR inbetweens

FIVE inbetweens

SIX inbetweens

SEVEN inbetweens

EIGHT inbetweens

NINE inbetweens

TEN inbetweens

hit by a tremendous force.

hit by a brick, frying pan.

nervous tic, muscle spasm.

dodging a thrown brick.

giving a crisp order (move it!)

a more friendly order (c'mon!)

sees a sportscar he always wanted


trying to get a better look...

searching for something on shelf

considering thoughtfully

stretching a sore muscle

Timing (cont'd)





Animation by Ken Perlin.

Anticipation

An action has three parts: anticipation, action, reaction.

Anatomical motivation: a muscle must extend before it can contract.







Prepares audience for action so they know what to expect.

Directs audience's attention.

Anticipation (cont'd)

Amount of anticipation (combined with timing) can affect perception of speed or weight.






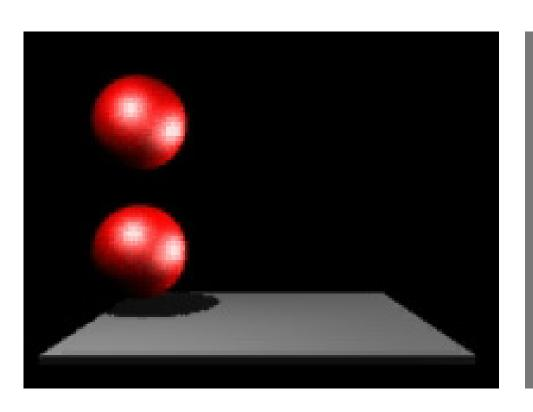
Follow through


Actions seldom come to an abrupt stop.

Physical motivation: inertia



Follow through (cont'd)





Overlapping action

One part intiates ("leads") the move. Others follow in turn.

Hip leads legs, but eyes often lead the head.

Loose parts move slower and drag behind (sometimes called "secondary motion").

Overlaps can apply to intentions. Example: settling into the house at night.

- Close the door
- Lock the door
- ◆ Take off the coat
- etc...

Each action doesn't come to a complete finish before the next starts.

Secondary action

An action that emphasizes the main point but is secondary to it.



Straight-ahead vs. pose-to-pose vs. blocking

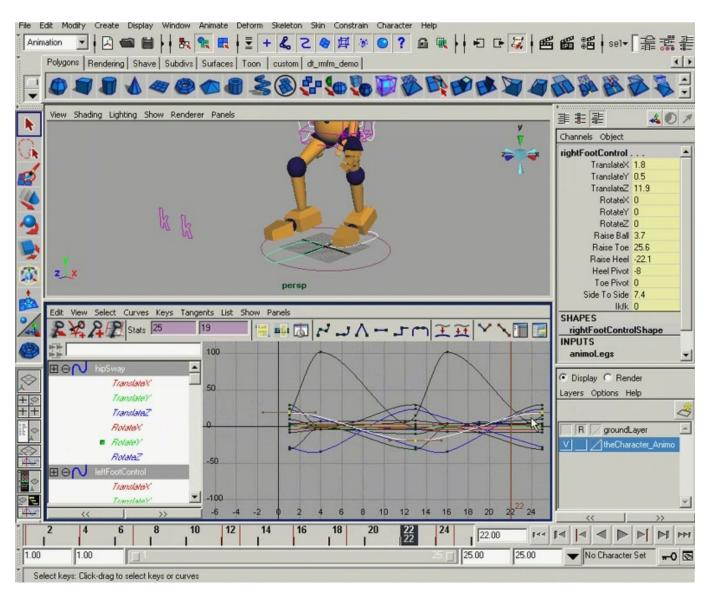
Straight ahead: proceed from frame to frame without planning where you want to be in ten frames. Can be wild, spontaneous.

Pose-to-pose: Define keyframes and "inbetweens".

Blocking: Computer graphics animators adaptation


- Start key-framing at the top of the hierarchy.
- Refine level by level.
- Keyframes for different parts need not happen at the same time.

Straight-ahead vs. pose-to-pose vs. blocking (cont'd)



Arcs

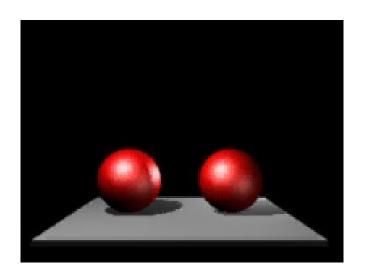
Avoid straight lines since most things in nature move in arcs.





Slow in and slow out

An extreme pose can be emphasized by slowing down as you get to it (and as you leave it).

In practice, many things do not move abruptly but start and stop gradually.







Exaggeration

Get to the heart of the idea and emphasize it so the audience can see it.





Appeal

The character must interest the viewer.

It doesn't have to be cute and cuddly. Design, simplicity, behavior all affect appeal.

Example: Luxo, Jr. is made to appear childlike.

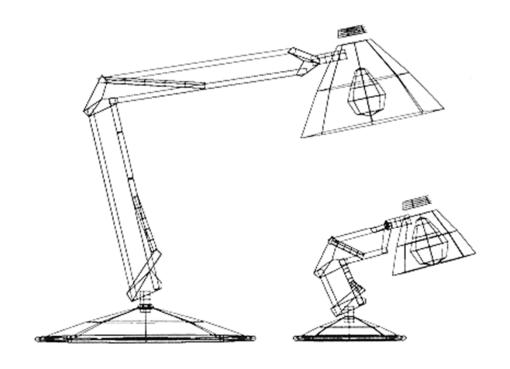



FIGURE 11. Varying the scale of different parts of Dad created the child-like proportions of Luxo Jr.

[Lasseter]

Appeal (cont'd)

Note: avoid perfect symmetries.



Appeal (cont'd)

Note: avoid perfect symmetries.





Animation Artifact

- One artifact per group.
- Aim for 60 seconds...shorter is usually better. Don't make an animation that feels like "slow motion"!
- Snapshot + video due by 9am Thursday, June 4
 - The snapshot is a representative image. It is just something that will help people remember which artifact was yours during voting.
- Audio is permitted, though optional.

Animation Artifact

Non-anonymous, in-class voting on Thursday, June 4

Prizes!

- Runners-up: mystery prizes
- ◆ 2nd place: "Big Hero 6" Blu-ray/DVD combo
- ◆ 1st place: "Big Hero 6" Blu-ray/DVD combo ... + extra special mystery prize!

Animation production

More broadly animation is about making "movies" and encompasses:

- Story
- Art design
- Modeling
- Cinematography
- Motion
- Rendering