CSE 444: Database Internals

Lecture 22 MapReduce

Announcements

Lab 4 is due tonight

Next week on Monday: Project milestone

Next week on Friday: HW6

Final project due on Wednesday of finals week

Final Project Instructions (Lab 6)

See course website for details!

- 1. Design and implementation:
 - Design, implement, and test the core parts of the lab
 - Do as much as you can
- 2. Testing and evaluation
 - Execute different number of SimpleDB instances
 - Process relations that have different sizes
 - Try different queries
 - Report findings, whatever you observe
- 3. Final report

Final Report (Lab 6)

- Single-column & single-spaced
- Write your name!
- Structure of the final report
 - Sec 1. Overall System Architecture (>=2 pages)
 - Reuse text from lab write-ups
 - Include architecture figure
 - Sec 2. Detailed design of parallel processing and results from your performance tests (>=3 pages)
 - Show graphs with performance numbers
 - Sec 3. Discussion (>=0.5-1 page)

Final Project Grading (Lab 6)

- You will get two grades: one grade for your system and one grade for your final report
- For the report, we will look at the depth and clarity of both system description and experimental evaluation
- We will not grade the performance of your system

References

 MapReduce: Simplified Data Processing on Large Clusters. Jeffrey Dean and Sanjay Ghemawat. OSDI'04

- Mining of Massive Datasets, by Rajaraman and Ullman,
 - http://i.stanford.edu/~ullman/mmds.html
 - Map-reduce (Section 20.2);
 - Chapter 2 (Sections 1,2,3 only)

Outline

Review high-level MR ideas from 344

Discuss implementation in greater detail

Map Reduce Review

- Google: [Dean 2004]
- Open source implementation: Hadoop
- MapReduce = high-level programming model and implementation for large-scale parallel data processing

MapReduce Motivation

- Not designed to be a DBMS
- Designed to simplify task of writing parallel programs
 - A simple programming model that applies to many large-scale computing problems
- Hides messy details in MapReduce runtime library:
 - Automatic parallelization
 - Load balancing
 - Network and disk transfer optimizations
 - Handling of machine failures
 - Robustness
 - Improvements to core library benefit all users of library!

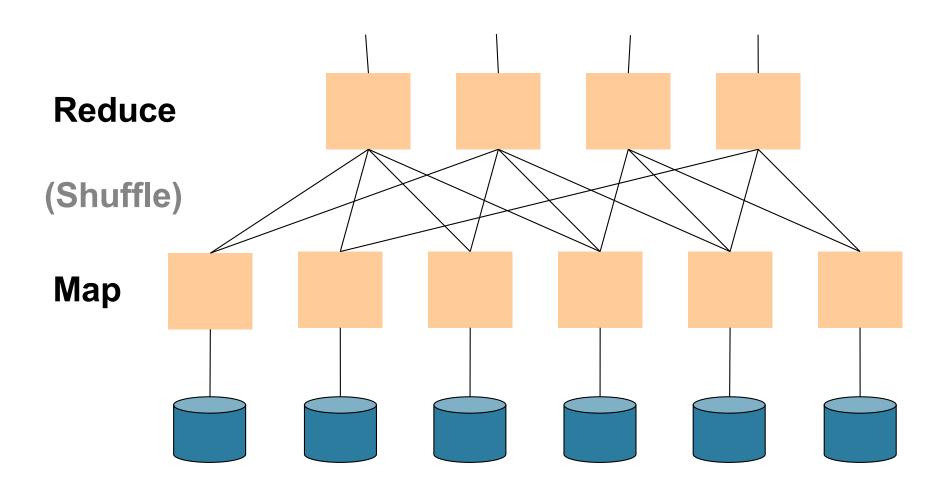
Data Processing at Massive Scale

- Want to process petabytes of data and more
- Massive parallelism:
 - 100s, or 1000s, or 10000s servers (think data center)
 - Many hours
- Failure:
 - If medium-time-between-failure is 1 year
 - Then 10000 servers have one failure / hour

Data Storage: GFS/HDFS

- MapReduce job input is a file
- Common implementation is to store files in a highly scalable file system such as GFS/HDFS
 - GFS: Google File System
 - HDFS: Hadoop File System
 - Each data file is split into M blocks (64MB or more)
 - Blocks are stored on random machines & replicated
 - Files are append only

Observation: Your favorite parallel algorithm...



Typical Problems Solved by MR

- Read a lot of data
- Map: extract something you care about from each record
- Shuffle and Sort
- Reduce: aggregate, summarize, filter, transform
- Write the results

Outline stays the same, map and reduce change to fit the problem

Data Model

Files!

A file = a bag of (key, value) pairs

A MapReduce program:

- Input: a bag of (inputkey, value) pairs
- Output: a bag of (outputkey, value) pairs

Step 1: the MAP Phase

User provides the MAP-function:

- Input: (input key, value)
- Ouput: bag of (intermediate key, value)

System applies map function in parallel to all (input key, value) pairs in the input file

Step 2: the REDUCE Phase

User provides the REDUCE function:

- Input: (intermediate key, bag of values)
- Output (original MR paper): bag of output (values)
- Output (Hadoop): bag of (output key, values)

System groups all pairs with the same intermediate key, and passes the bag of values to the REDUCE function

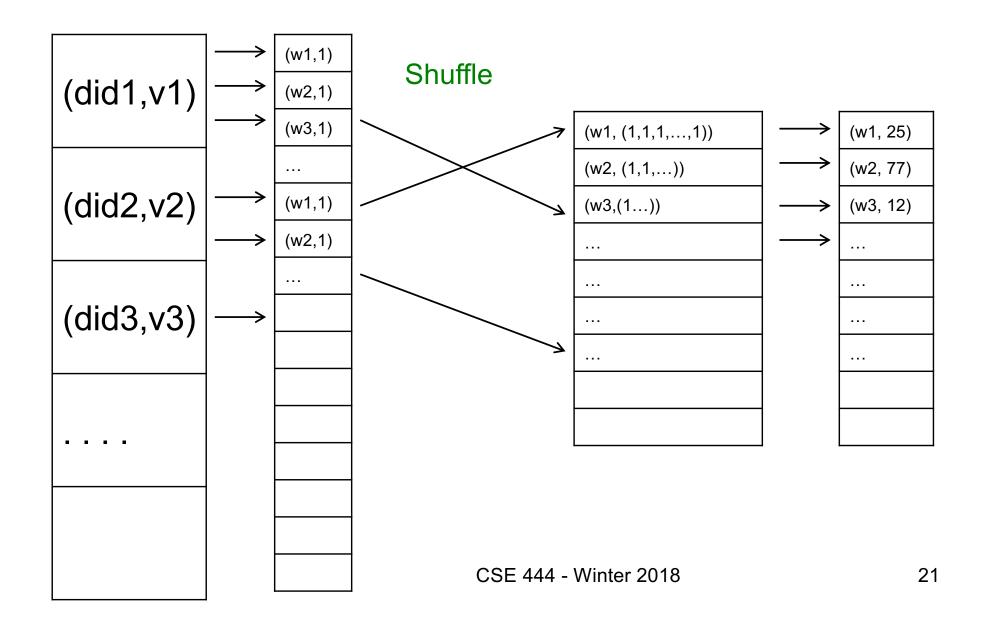
Example

- Counting the number of occurrences of each word in a large collection of documents
- Each Document
 - The key = document id (did)
 - The value = set of words (word)

```
reduce(String key, Iterator values):
// key: a word
// values: a list of counts
int result = 0;
for each v in values:
    result += ParseInt(v);
Emit(AsString(result));
```

MAP

REDUCE

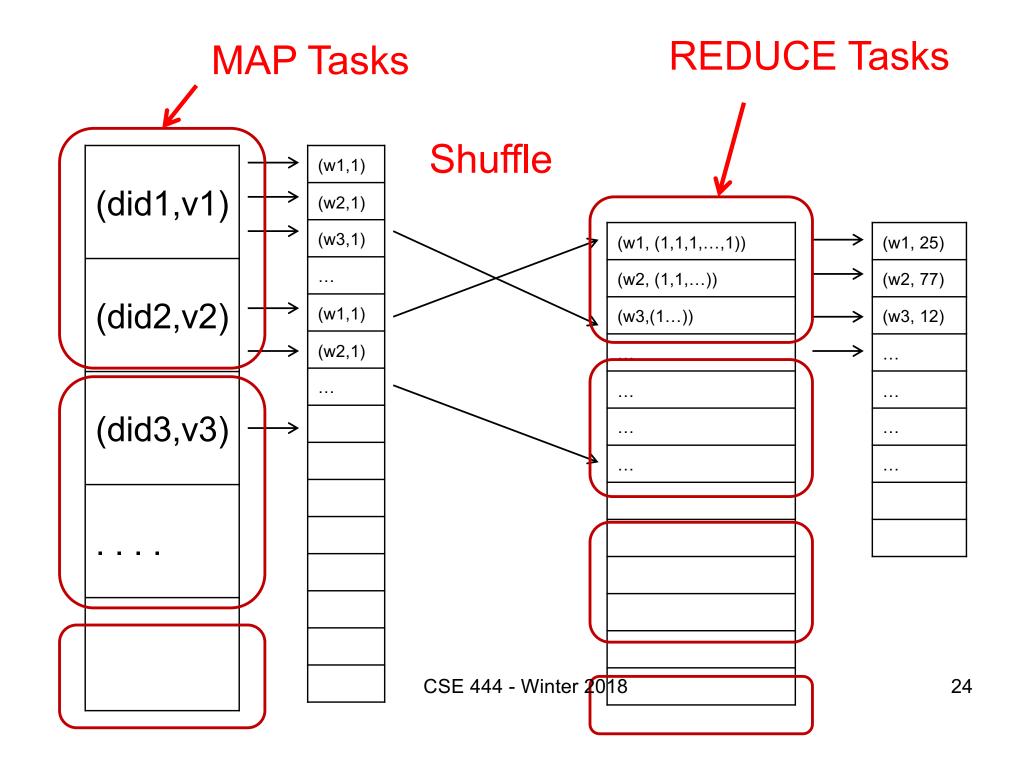


Jobs v.s. Tasks

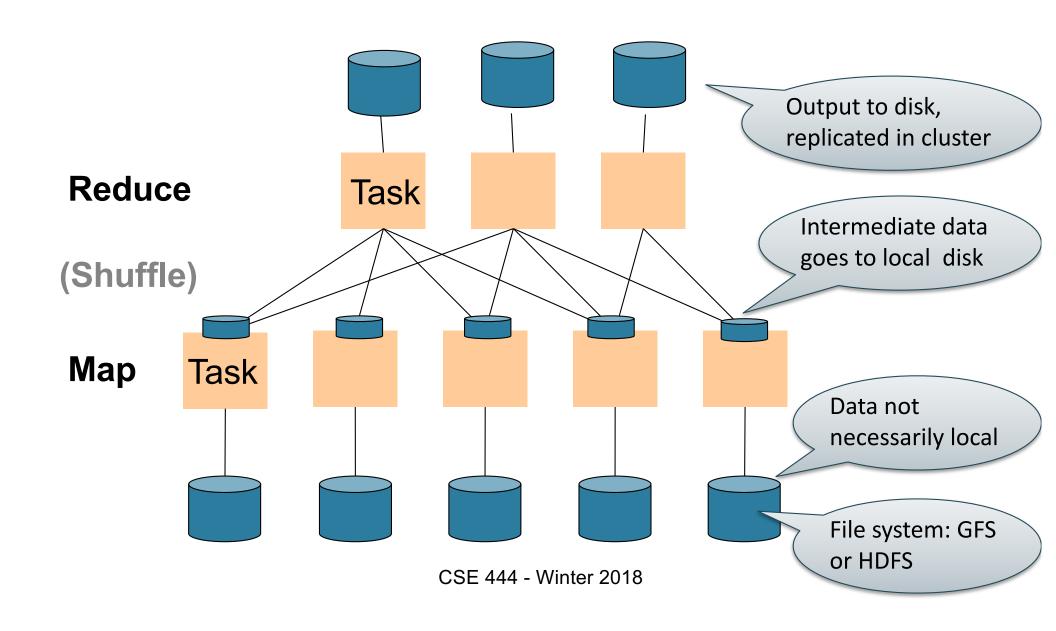
- A MapReduce Job
 - One single "query", e.g. count the words in all docs
 - More complex queries may consists of multiple jobs
- A Map Task, or a Reduce Task
 - A group of instantiations of the map-, or reducefunction, which are scheduled on a single worker

Workers

- A worker is a process that executes one task at a time
- Typically there is one worker per processor, hence 4 or 8 per node
- Often talk about "slots"
 - E.g., Each server has 2 map slots and 2 reduce slots



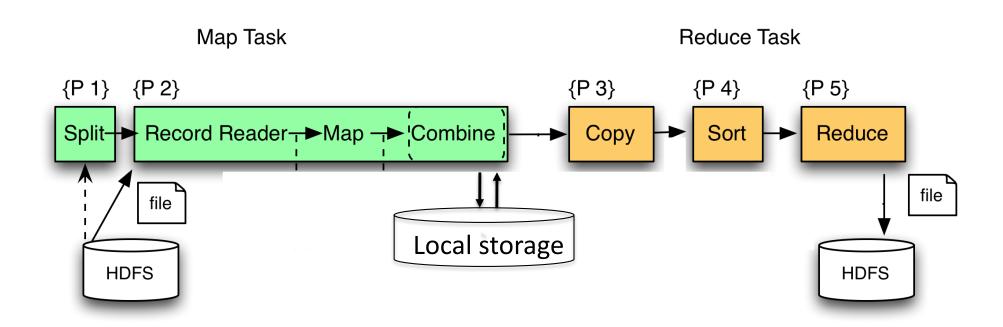
Parallel MapReduce Details



MapReduce Implementation

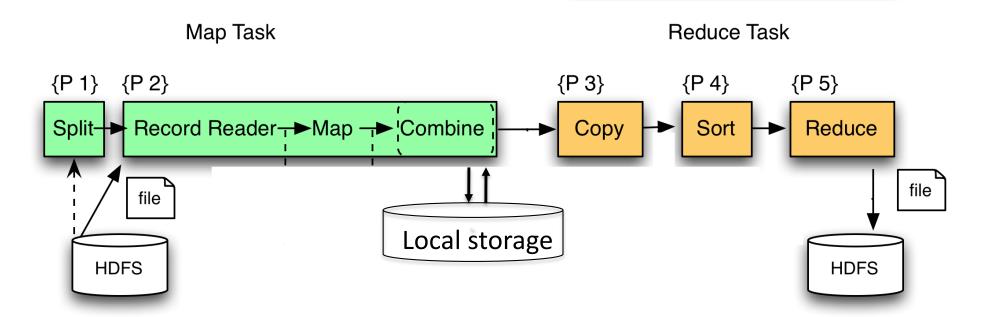
- There is one master node
- Input file gets partitioned further into M'splits
 - Each split is a contiguous piece of the input file
 - By default splits correspond to blocks
- Master assigns workers (=servers) to the M' map tasks, keeps track of their progress
- Workers write their output to local disk
- Output of each map task is partitioned into R regions
- Master assigns workers to the R reduce tasks
- Reduce workers read regions from the map workers' local disks

MapReduce Phases



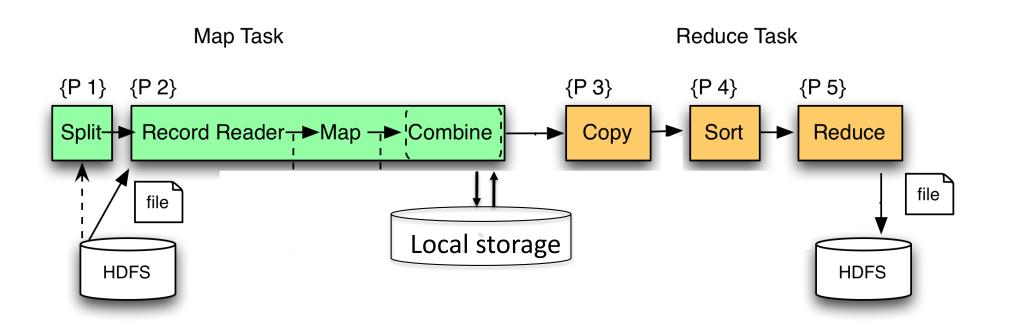
MapReduce Phases

Q: If we compute an aggregate, when can we use a combiner?



MapReduce Phases

Combine runs same code as reduce



Interesting Implementation Details

- Worker failure:
 - Master pings workers periodically,
 - If down then reassigns its task to another worker
 - (≠ a parallel DBMS restarts whole query)
- How many map and reduce tasks:
 - Larger is better for load balancing
 - But more tasks also add overheads
 - (≠ parallel DBMS spreads ops across all nodes)

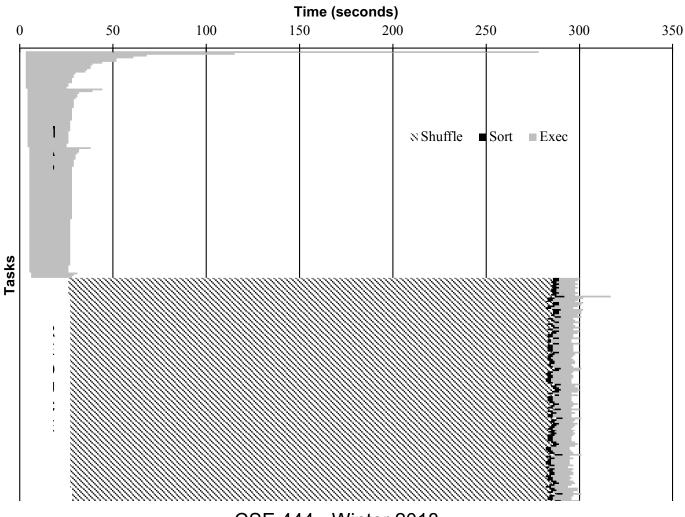
Interesting Implementation Details

Backup tasks:

- Straggler = a machine that takes unusually long time to complete one of the last tasks. Eg:
 - Bad disk forces frequent correctable errors (30MB/s
 → 1MB/s)
 - The cluster scheduler has scheduled other tasks on that machine
- Stragglers are a main reason for slowdown
- Solution: pre-emptive backup execution of the last few remaining in-progress tasks

Skew

PageRank Application



The State of MapReduce Systems

- Lots of extensions to address limitations
 - Capabilities to write DAGs of MapReduce jobs
 - Declarative languages
 - Ability to read from structured storage (e.g., indexes)
 - Etc.
- Most companies use both types of engines (MR and DBMS), with increased integration
- New systems are emerging: e.g. Spark

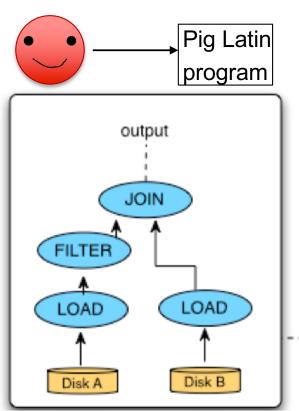
Declarative Languages on MR

- PIG Latin (Yahoo!)
 - New language, like Relational Algebra
 - Open source
- HiveQL (Facebook)
 - SQL-like language
 - Open source
- SQL / Tenzing (Google)
 - SQL on MR
 - Proprietary
 - Morphed into BigQuery

Relational Queries over MR

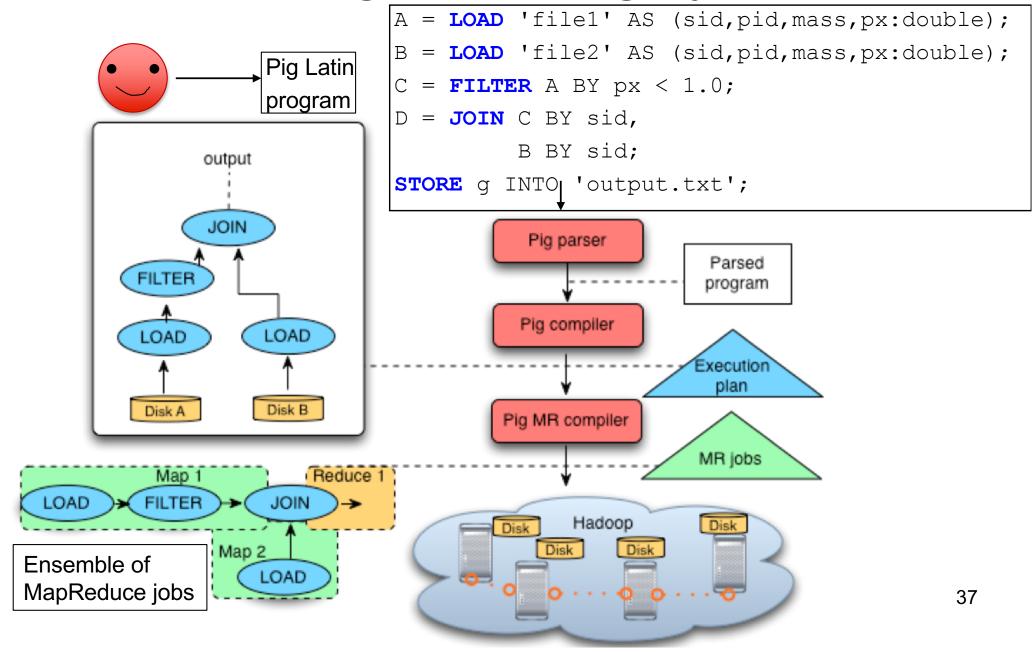
- Query → query plan
- Example: the Pig system

Background: Pig system



```
A = LOAD 'file1' AS (sid, pid, mass, px:double);
B = LOAD 'file2' AS (sid, pid, mass, px:double);
C = FILTER A BY px < 1.0;
D = JOIN C BY sid,
          B BY sid;
STORE g INTO 'output.txt';
           Pig parser
                          Parsed
                          program
          Pig compiler
                           plan
```

Background: Pig system



Doc(key, word)

GroupBy in MapReduce

MapReduce IS A GroupBy!

MAP=GROUP BY, REDUCE=Aggregate

SELECT word, sum(1)
FROM Doc
GROUP BY word

Joins in MapReduce

 If MR is GROUP-BY plus AGGREGATE, then how do we compute R(A,B) ⋈ S(B,C) using MR?

Joins in MapReduce

 If MR is GROUP-BY plus AGGREGATE, then how do we compute R(A,B) ⋈ S(B,C) using MR?

Answer:

- Map: group R by R.B, group S by S.B
 - Input = either a tuple R(a,b) or a tuple S(b,c)
 - Output = (b,R(a,b)) or (b,S(b,c)) respectively
- Reduce:
 - Input = $(b, \{R(a1,b), R(a2,b), ..., S(b,c1), S(b,c2), ...\})$
 - Output = $\{R(a1,b),R(a2,b),...\} \times \{S(b,c1),S(b,c2),...\}$
 - In practice: improve the reduce function (next...)

```
Users = load 'users' as (name, age);
Pages = load 'pages' as (userName, url);
Jnd = join Users by name, Pages by userName;
```

```
map([String key], String value):
    // value.relation is either 'Users' or 'Pages'
    if value.relation='Users':
        EmitIntermediate(value.name, (1, value));
    else // value.relation='Pages':
        EmitIntermediate(value.userName, (2, value));
```

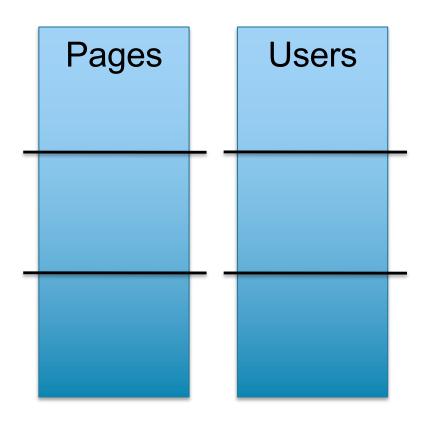
```
reduce(String user, Iterator values):
    Users = empty;    Pages = empty;
    for each v in values:
        if v.type = 1: Users.insert(v)
        else Pages.insert(v);
    for v1 in Users, for v2 in Pages
        Emit(v1,v2);
```

Join in MR

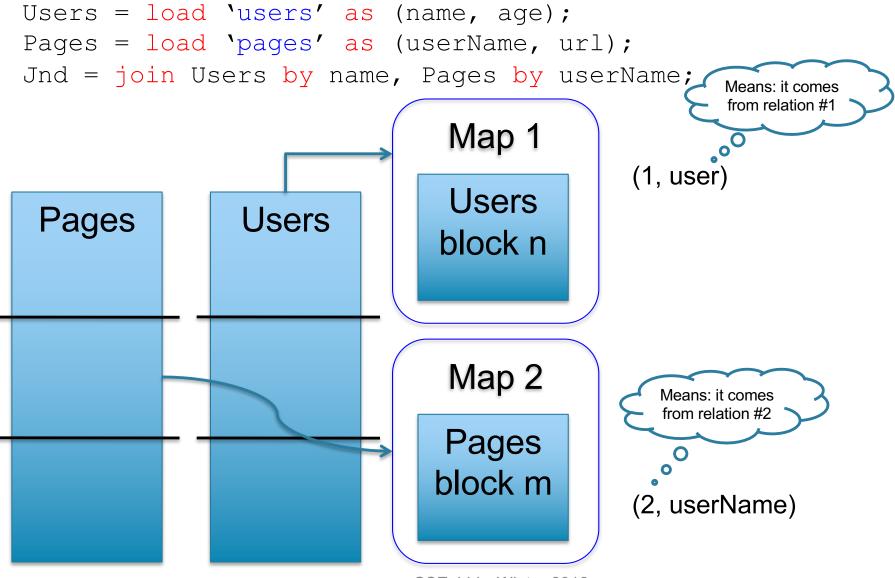
```
Users = load 'users' as (name, age);
Pages = load 'pages' as (userName, url);
Jnd = join Users by name, Pages by userName;
```

Users Pages

```
Users = load 'users' as (name, age);
Pages = load 'pages' as (userName, url);
Jnd = join Users by name, Pages by userName;
```



```
Users = load 'users' as (name, age);
Pages = load 'pages' as (userName, url);
Jnd = join Users by name, Pages by userName;
                           Map 1
                           Users
 Pages
              Users
                           block n
                           Map 2
                           Pages
                          block m
```



```
Users = load 'users' as (name, age);
Pages = load 'pages' as (userName, url);
Jnd = join Users by name, Pages by userName;
                                                           Reducer 1
                               Map 1
                                             (1, user)
                                Users
                                                              (1, fred)
                Users
 Pages
                                                              (2, fred)
                               block n
                                                              (2, fred)
                                                           Reducer 2
                               Map 2
                               Pages
                                                              (1, jane)
                               block m
                                                              (2, jane)
                                            (2, userName)
                                                              (2, jane)
                             CSE 444 - Winter 2018
                                                                    46
```

Parallel DBMS vs MapReduce

Parallel DBMS

- Relational data model and schema
- Declarative query language: SQL
- Many pre-defined operators: relational algebra
- Can easily combine operators into complex queries
- Query optimization, indexing, and physical tuning
- Streams data from one operator to the next without blocking
- Can do more than just run queries: Data management
 - Updates and transactions, constraints, security, etc.

Parallel DBMS vs MapReduce

MapReduce

- Data model is a file with key-value pairs!
- No need to "load data" before processing it
- Easy to write user-defined operators
- Can easily add nodes to the cluster (no need to even restart)
- Uses less memory since processes one key-group at a time
- Intra-query fault-tolerance thanks to results on disk
- Intermediate results on disk also facilitate scheduling
- Handles adverse conditions: e.g., stragglers
- Arguably more scalable... but also needs more nodes!