# Bio(tech) Interlude: PCR and DNA Sequencing

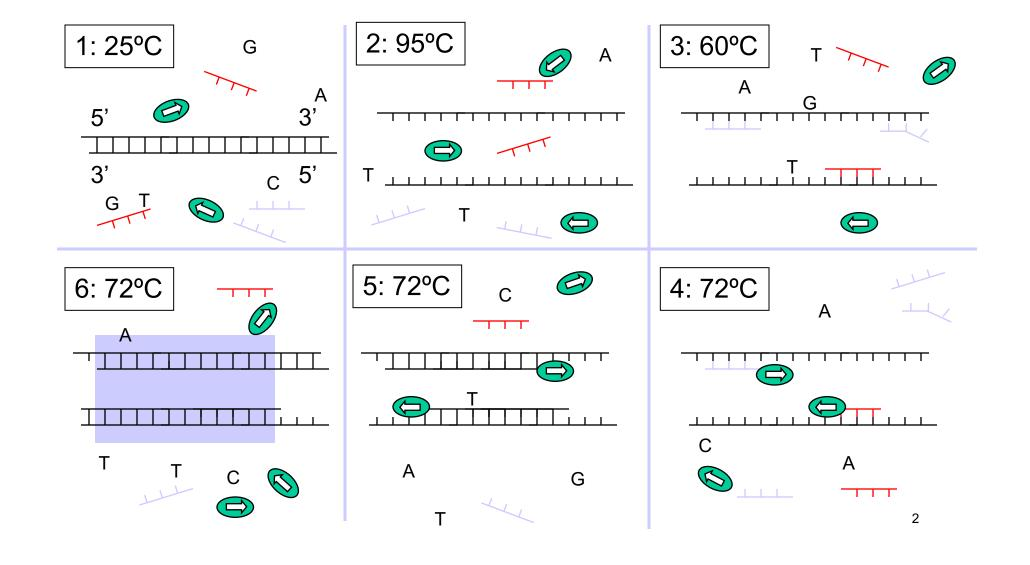
3 Nobel Prizes:

PCR: Kary Mullis, 1993

Electrophoresis: A.W.K. Tiselius, 1948

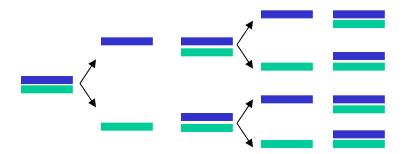
DNA Sequencing: Frederick Sanger, 1980

### **PCR**





### PCR



### Ingredients:

many copies of deoxy nucleotide triphosphates
many copies of two primer sequences (~20 nt each)
readily synthesized
many copies of Taq polymerase (*Thermus aquaticus*),
readily available commercialy
as little as 1 strand of template DNA
a programmable "thermal cycler"

Amplification: million to billion fold

Range: up to 2k bp routinely; 50k with other enzymes & care

## Why PCR?

PCR is important for all the reasons that filters and amplifiers are important in electronics, e.g., sample size is reduced from grams of tissue to a few cells, can pull out small signal amidst "noisy" background

Very widely used; forensics, archeology, cloning, sequencing, ...

### **And Covid Testing**

A Rapid Test Offers Hope for Community

Screening SARS-CoV-2 molecular diagnostic tests using the FDA SARS **CoV-2 Reference Panel** In a small study in San Francisco, Abbott's Binax NOW identified infections nearly as account at the infections nearly as account at the infections of the second nearly as account at the infections of the second nearly as account at the second nearly as a second nearly nearly as a second nearly Product LoD (NDU/mL\*\*\*) Developer infectious People nearly as accurately as a P.C.R. test. PerkinElmer, Inc. 180 540 ScienCell Research Laboratories PLOS BIOLOGY G OPEN ACCESS PEER-REVIEWED METHODS AND RESOURCES Detection of SARS-CoV-2 RNA by multiplex RT-qPCR Eriko Kudo, Benjamin Israelow, Chantal B. F. Vogels, Peiwen Lu, Anne L. Wyllie, Maria Tokuyama, Arvind Venkataraman, Doug E. Brackney, Isabel M. Ott, Mary E. Petrone, Rebecca Earnest, Sarah Lapidus, M. Catherine Muenker, [...], ry SARS-CoV-2 Panel [ view all ] Published: October 7, 2020 • https://doi.org/10.1371/journal.pbio.3000867 Akiko Iwasaki 100000

Table 2. Sensitivity\* Mean Estimates of the EUA authorized

https://www.fda.gov/medical-devices/coronavirus-covid-19-and-medicaldevices/sars-cov-2-reference-panel-comparative-data

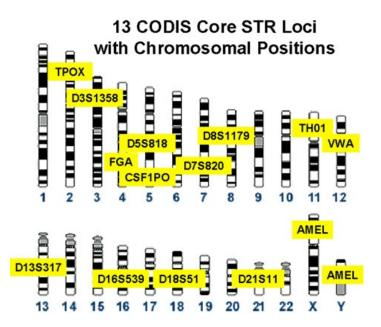
)-19 Test

600000

### **DNA Forensics**

E.g. FBI "CODIS" (combined DNA indexing system) data base

As of 2018, over 13,000,000 offender profiles



Picked 13 "short tandem repeats", i.e., variable-length regions of human genome flanked by (essentially) invariant sequences (primer targets), several alleles common at each locus, of which you have 2

Amplify each from, e.g., small spot of dried blood Measure product lengths (next slides)

http://www.fbi.gov/about-us/lab/biometric-analysis/codis/ http://www.dna.gov/solving-crimes/cold-cases/howdatabasesaid/codis/

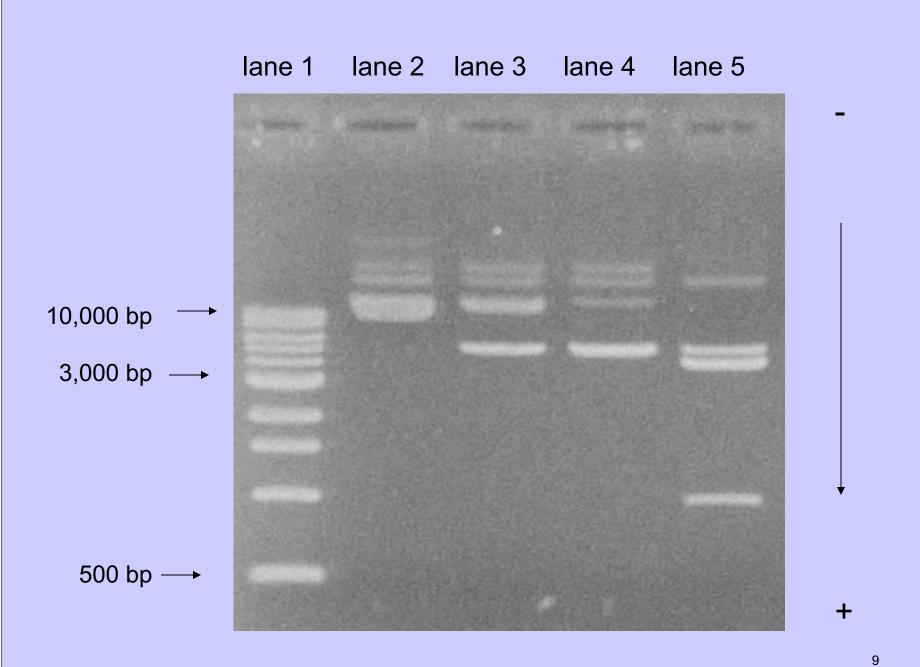
## Gel Electrophoresis

DNA/RNA backbone is negatively charged (they're acids)
Molecules moves slowly in gels under an electric field
agarose gels for large molecules
polyacrylamide gels for smaller ones

Smaller molecules move faster

So, you can separate DNAs & RNAs by size

Nobel Chem prize, 1948 Arne Wilhelm Kaurin Tiselius



## DNA Sequencing – Sanger Method

Like one-cycle, one-primer PCR

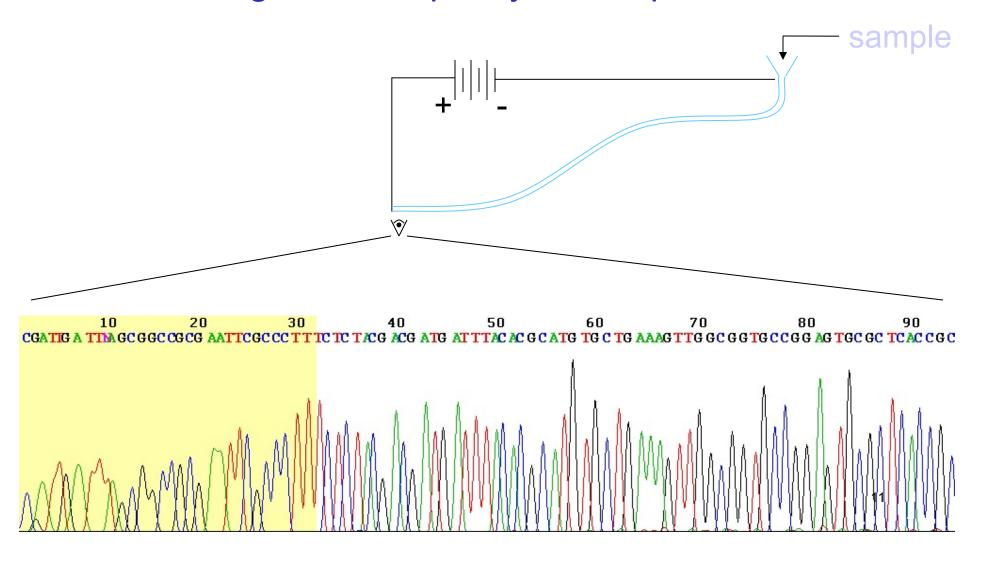
Suppose 0.1% of A's:

are *di-*deoxy adenosine's; backbone can't extend carry a green florescent dye

Separate by capillary gel electrophoresis If frags of length 42, 49, 50, 55 ... glow green, those positions are A's

Ditto C's (blue), G's (yellow), T's (red)

## DNA Sequencing Sanger with capillary electrophoresis



## Sequencing A Genome

Highly automated Typical Sanger "read" about 600 nt "Whole Genome Shotgun" approach: randomly fragment (many copies of) genome sequence many, enough to cover each base 10x or more times reassemble by computer

E.g., human genome project: ≈ 30Gbases and  $\approx 3x10^9/600x10$  $= 5x10^7 \text{ reads}$ 

Complications: repeated region, missed regions, sequencing errors, chimeric DNA fragments, ... But overall accuracy ~10<sup>-4</sup>, if careful

# Off-market?

## "Next Generation" Sequencing

Many technical improvements to Sanger approach over many years, culminating in highly automated machines used for the HGP Since then, many innovative new ideas/products:

- Helicos: single molecule flourescence tethered to flow cell
- Ion Torrent: semiconductor detection of ions released by polymerase
- Roche 454: emulsion PCR; pyro sequencing
- ABI SOLiD: emulsion PCR, sequence by ligation, "color-space"
- Illumina: colony PCR; reversible dye terminator
- Oxford Nanopore
- Pacific Biosciences: single tethered polymerases in "zero mode waveguide" nano-wells, circularized DNA, "real time"
- Complete Genomics: rolling circle replication/DNA nanoballs

Technology is changing rapidly!

## Illumina Sequencing

```
~1 billion microscopic PCR "colonies" on 1x2" slide
"Read" ~50-150bp of sequence from (1 or 2) ends of each
Ends fluorescently labeled, blocked, chemically cycled
 "Reversible dye terminators"
Automated: takes a few days; ~ 100 G bases/day
Costs a few thousand dollars
Generates terabytes of data (mostly images)
I,e., ~ 30x human genome/day
 (you need 25x-50x to assemble)
 (equal to all of pre-2008 Genbank)
```

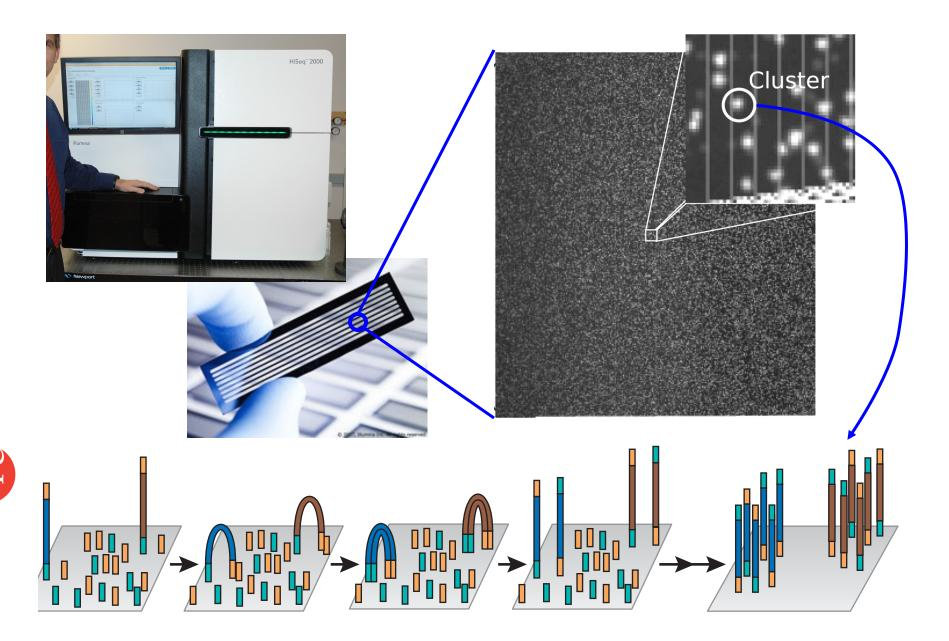
## Modern DNA Sequencing

A table-top box the size of your oven (but costs a bit more ...;-) can generate ~100 billion BP of DNA seq/day; i.e.

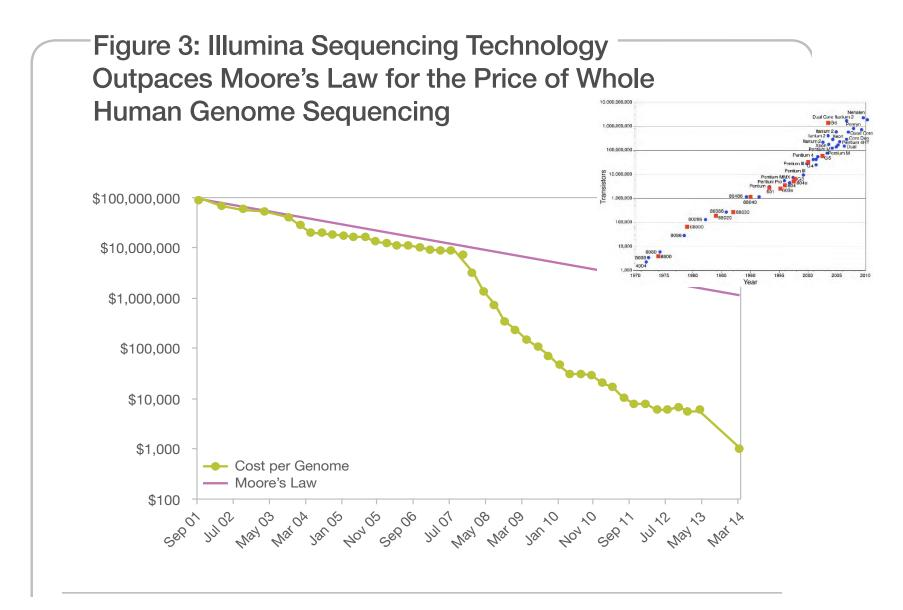
- = 2008 genbank,
- = 30x your genome





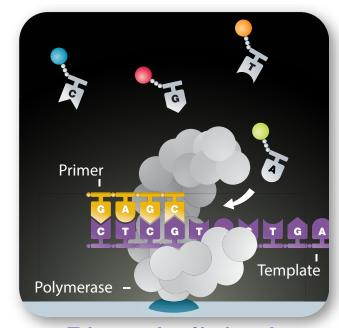


http://www.technologyreview.com/sites/default/files/legacy/pgenome\_x220.jpghttp://bioinformatics.oxfordjournals.org/content/25/17/2194/F1.large.jpg

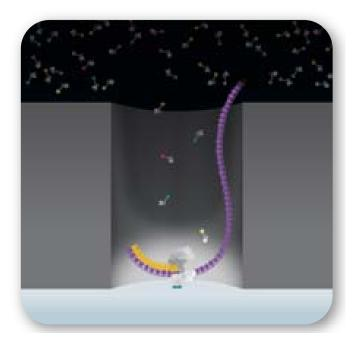


### Pacific Biosciences





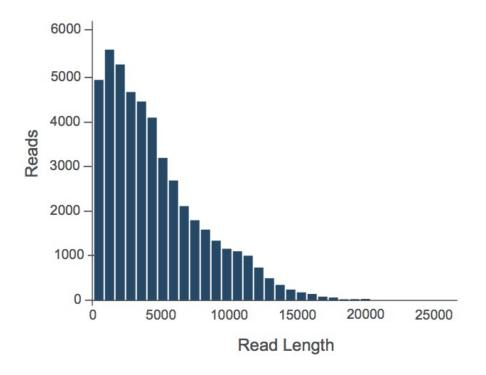
Phospholinked nucleotides



Zero-Mode Waveguides

### Pacific Biosciences

#### Read Length Distribution



Advantages:
single molecules
long reads
direct CH<sub>3</sub> detection
Disadvantages:
throughput
error rate; (circularize?)

Read Length:

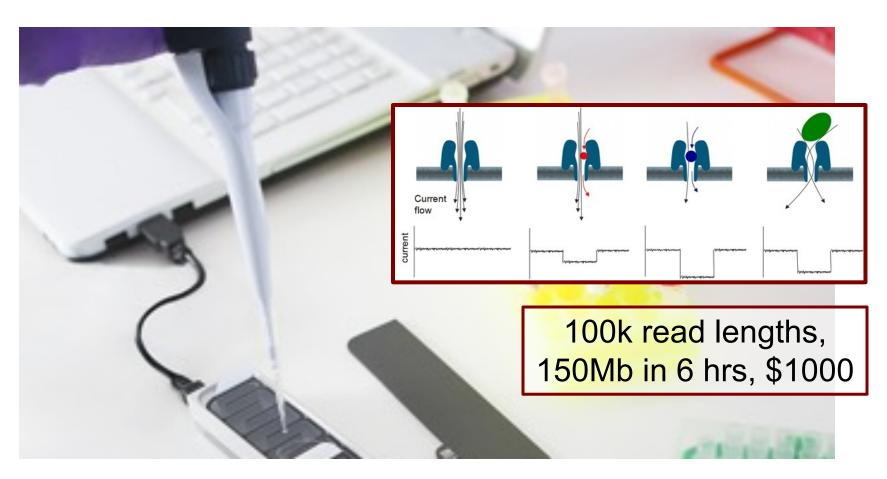
Average: 4,606 bp 95<sup>th</sup> Percentile: 11,792 bp Maximum: 23,297 bp

**Throughput** 

per SMRT® Cell: 216 Mb

47,197 reads

## Oxford Nanopore



### Personal Genomes

2001: ~\$2.7 billion (Human Genome Project)

2003: ~\$300 million

2007: ~\$1 million

2008: ~\$60 thousand

2009: ~\$4400

Now: ≪\$1000 bioinformatics not included...

## Summary

PCR allows simple *in vitro* amplification of minute quantities of DNA (having pre-specified boundaries) Sanger sequencing uses

a PCR-like setup with modified chemistry to generate varying length prefixes of a DNA template with the last nucleotide of each color-coded

gel electrophoresis to separate DNA by size, giving sequence

Sequencing random overlapping fragments allows genome sequencing (and many other applications)

"Next Gen" sequencing: many innovations throughput up, cost down (lots!)