Name: Sample Solution

Email address: _____

CSE 373 Spring 2010: Midterm #2

(closed book, closed notes, NO calculators allowed)

Instructions: Read the directions for each question carefully before answering. We may give partial credit based on the work you **write down**, so if time permits, show your work! Use only the data structures and algorithms we have discussed in class or that were mentioned in the book so far.

Note: For questions where you are drawing pictures, please circle your final answer for any credit.

Good Luck!

Question	Max Points	Score
1	8	
2	12	
3	13	
4	6	
5	8	
6	16	
Total	63	

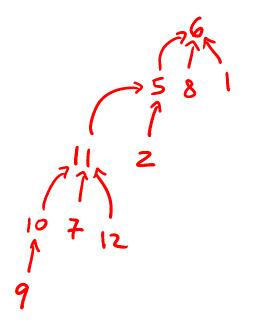
Total: 63 points. Time: 50 minutes.

1) [8 points total] Disjoint Sets

The uptrees used to represent sets in the union-find algorithm can be stored in two n-element arrays: one giving the parent of each node (or -1 if the node has no parent), and the other giving the number of items in a set if the node is the root (representative node) of a set. For example, we can represent a collection of sets containing the numbers 1 through 14 as follows:

	1	2	3	4	5	6	7	8	9	10	11	12	13	14
up	6	5	4	-1	6	-1	11	6	10	11	5	11	-1	13
weight	-	-	-	2	-	10	-	-	-	-	-	-	2	-

a) Draw a picture of the uptrees represented by the data in the above arrays.

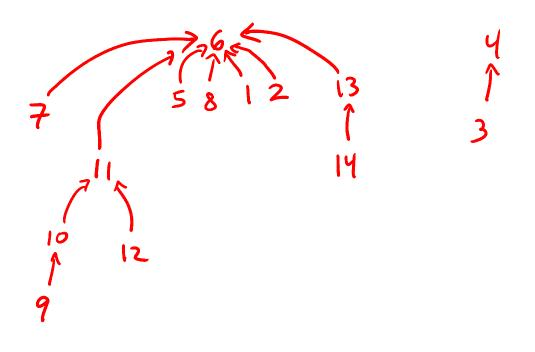


1) (cont)

b) Now, **draw** a new set of uptrees and **update** the data arrays as needed to show the results of executing the following two set operations:

union(find(7), find(14)); find(2);

You should assume that the find operations use **path compression** and that the union operation uses **union-by-size** (aka union by weight). In case of ties, <u>always make the higher numbered root point to the lower numbered one</u>.




c) Update the numbers in the arrays at the top of the previous page to reflect the picture	
after part b).	

	1	2	3	4	5	6	7	8	9	10	11	12	13	14
up	6	6	4	-1	6	-1	6	6	10	11	6	11	6	13
weight	_	-	-	2	-	12	-	-	-	-	-	-	2	-

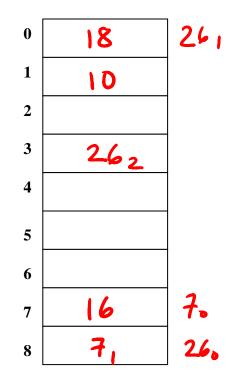
2) [12points total] Hashing

Draw the contents of the two open addressing hash tables in the boxes below. The size of the hash table is 9. The hash function used is $H(k) = k \mod 9$

What values will be in the hash table after the following sequence of insertions? Draw the values in the boxes below, and show your work for partial credit.



b) Quadratic Probing



2) (cont)

c) What is the **load factor** for the table a)?

d) What is the **load factor** for the table b)?

e) Table a) will (circle one):

i. gradually degrade in performance as more values are inserted

5/9 5/9

- ii. may fail to find a location on the next insertion
- iii. none of the above

e) Table b) will (circle one):

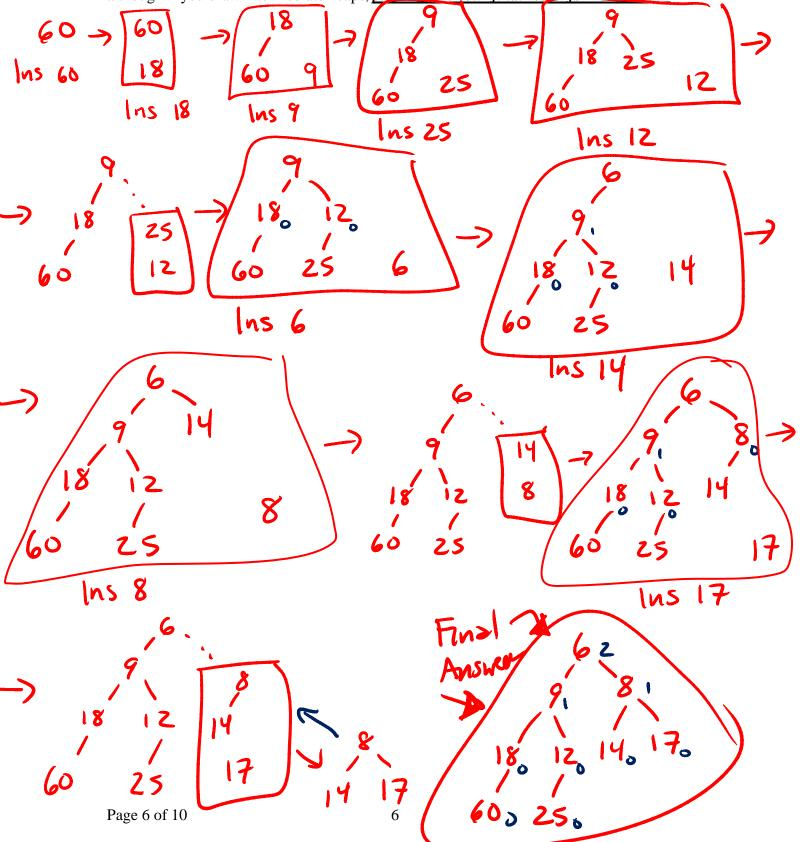
i. gradually degrade in performance as more values are inserted

ii. may fail to find a location on the next insertion

iii. none of the above

3) [13 points total] Leftist Heaps:

a) [8 pts] Draw the *leftist* heap that results from inserting: 60, 18, 9, 25, 12, 6, 14, 8, 17 in that order into an initially empty heap. You are only required to show the final heap, although if you draw intermediate heaps, *please circle your final result for ANY credit*.

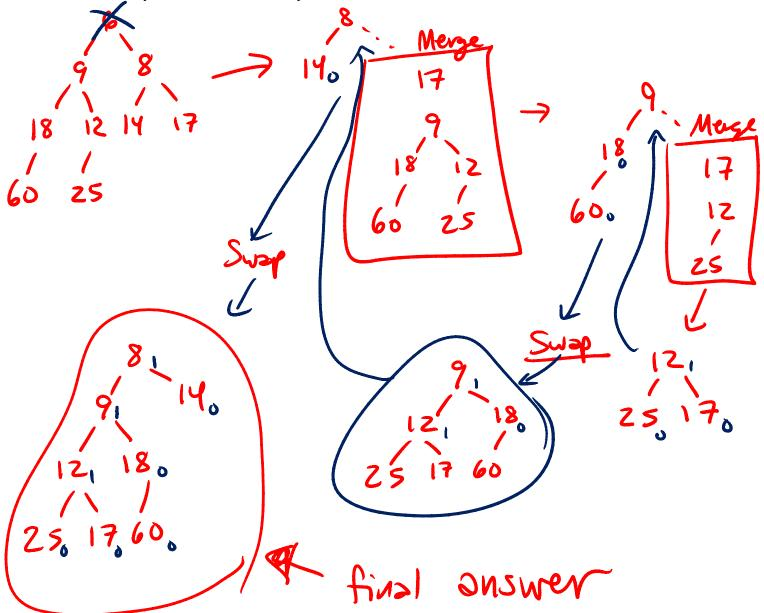


3) (cont)

b) [2 pts] What is the null path length of the **root** in your final heap from part a)?

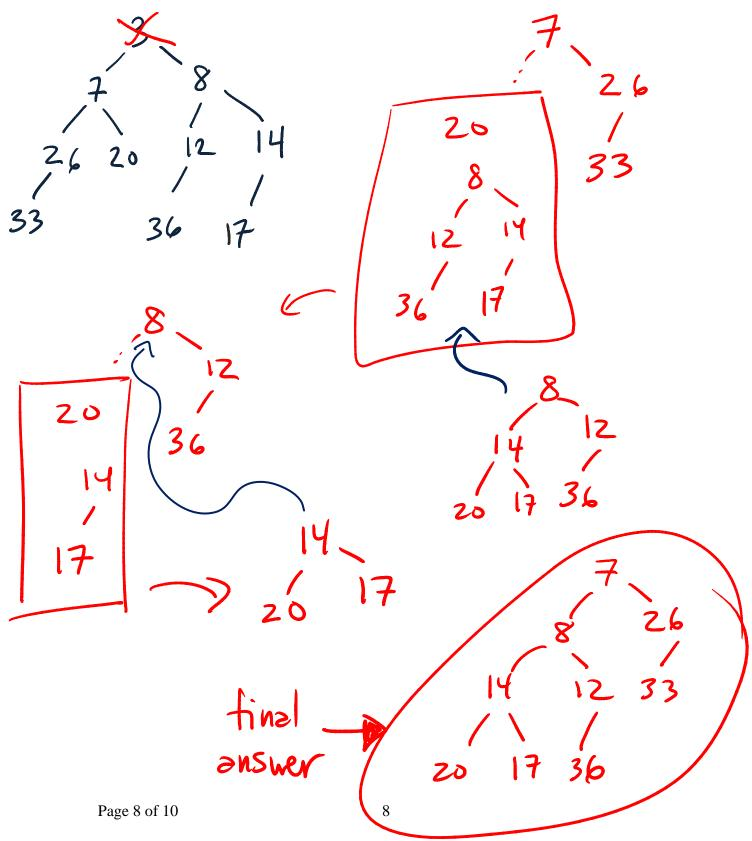
2

c) [3 pts] Draw the result of doing one **deletemin** on the heap you created in part a). Circle your final answer for any credit.



4) [6 points] Skew Heaps

Draw the skew heap that results from doing a **deletemin** on the skew heap shown below. You are only required to show the final tree, although if you draw intermediate trees, *please circle your final result for ANY credit.*



5) [8 points] Memory Hierarchy & Locality: Examine the code example below:

```
x = 7;
y = 0;
z = 400;
for (i = 1; i < 1000; i++) {
    y = y + 5;
    a[i] = a[i] + a[i+1];
    b[5] = b[5] + y;
    w += c[i] + 10;
    System.out.println("z = " + z);
}
```

Considering only their use in the code segment above, for each of the following variables, indicate below what type of locality (if any) is demonstrated. Please circle *all that apply* (you may circle more than one item for each variable):

a	spatial	locality	temporal	locality	no	locality
b	spatial	locality	temporal	locality	no	locality
С	spatial	locality	temporal	locality	no	locality
i	spatial	locality	cemporal	locality	no	locality
w	spatial	locality	temporal	locality	no	locality
x	spatial	locality	temporal	locality 🤇	no	locality
У	spatial	locality	temporal	locality	no	locality
z	spatial	locality	Cemporal	locality	no	locality

6) [16 points total] Running Time Analysis: Give the tightest possible upper bound for the *worst case* running time for each of the following in terms of N. You MUST choose your answer from the following (not given in any particular order), each of which could be re-used (could be the answer for more than one of a) - f):

O(N²), O(N^{1/2}), O(N log N), O(N), O(N² log N), O(N⁵), O(2^N), O(N³), $O(\log N), O(1), O(N^4), O(N^N), O(N^6), O(N (\log N)^2), O(N^2 (\log N)^2)$

****For any credit, you must explain your answer.** Assume that the most time-efficient *implementation is used.* Assume no duplicate values and that you can implement the operation as a member function of the class – with access to the underlying data structure. If you remove elements from a structure you must re-assemble it when done.

a) Merging two skew heaps containing N elements each. Explanation:

The worst case length/height of the right hand path. TS O(N) in a skew heap. Since all operations are on the right path, we for merge is O(N).

b) Finding an element in a hash table containing N elements where separate chaining is used and each bucket points to an AVL tree. The table size = N. Explanation:

Worst case is all N values hashed to the same bucket. Takes constant time to find the correct bucket, then do a find on the bucket. If the budlet is an AUL tree, Find is WC O(log A). c) Finding the *median* value in a leftist heap containing N elements. (You don't know

what the median value is ahead of time.) You may assume N is odd. Explanation:

deletemins. The median value is then root of the heap. Deletemin is O(log N) WC so No log N -> O(N log N). You should den then re-insert the No values you removed, Insert is O(log N) So this just odds on the $O(N \log N)$ so oversit $O(N \log N)$. d) Moving the values from two leftist heaps, each containing N elements, into one $\frac{d}{d}$. low to high. Explanation: D. 2 deletemin on cach heap, compare the two values, (lets say the smaller of the two values of the comes from heap A) write the simplifier of the two values into the array. Now do subthe detetemin on heap A. Compare test value to the va-previously detected from heap B. Write the smaller of those two value the array to detect from heap B. Write the heap that value care to the array to detect another value from the heap that value care to the array to detect another value from the heap that value care to initially empty array of size 2N. The final contents of the array should be sorted from QNIg =) + comparisons until all values have been detected. 2N deleterins total =

OI N

2NIOgN = O(NlogN