# CSE 331 Software Design & Implementation

Hal Perkins
Fall 2016
Exceptions and Assertions

#### **Outline**

- General concepts about dealing with errors and failures
- Assertions: what, why, how
  - For things you believe will/should never happen
- Exceptions: what, how in Java
  - How to throw, catch, and declare exceptions
  - Subtyping of exceptions
  - Checked vs. unchecked exceptions
- Exceptions: why in general
  - For things you believe are bad and should rarely happen
  - And many other style issues
- Alternative with trade-offs: Returning special values
- Summary and review

### Failure causes

#### Partial failure is inevitable

- Goal: prevent complete failure
- Structure your code to be reliable and understandable

#### Some failure causes:

- 1. Misuse of your code
  - Precondition violation
- 2. Errors in your code
  - Bugs, representation exposure, ...
- 3. Unpredictable external problems
  - Out of memory, missing file, ...

### What to do when something goes wrong

#### Fail early, fail friendly

Goal 1: Give information about the problem

- To the programmer a good error message is key!
- To the client code: via exception or return-value or ...

#### Goal 2: Prevent harm

Abort: inform a human

• Perform cleanup actions, log the error, etc.

#### Re-try:

Problem might be transient

Skip a subcomputation:

Permit rest of program to continue

Fix the problem?

Usually infeasible to repair from an unexpected state

### **Avoiding errors**

A precondition prohibits misuse of your code

Adding a precondition weakens the spec

This ducks the problem of errors-will-happen

- Mistakes in your own code
- Misuse of your code by others

Removing a precondition requires specifying more behavior

- Often a good thing, but there are tradeoffs
- Strengthens the spec
- Example: specify that an exception is thrown

#### **Outline**

- General concepts about dealing with errors and failures
- Assertions: what, why, how
  - For things you believe will/should never happen
- Exceptions: what, how
  - How to throw, catch, and declare exceptions in Java
  - Subtyping of exceptions
  - Checked vs. unchecked exceptions
- Exceptions: why in general
  - For things you believe are bad and should rarely happen
  - And many other style issues
- Alternative with trade-offs: Returning special values
- Summary and review

# Defensive programming

#### Check:

- Precondition
- Postcondition
- Representation invariant
- Other properties that you know to be true

Check *statically* via reasoning and tools

Check dynamically via assertions

- Write assertions as you write code
- Include descriptive messages

# **Enabling assertions**

In Java, assertions can be enabled or disabled at runtime without recompiling

#### Command line:

java -ea runs code with assertions enabledjava runs code with assertions disabled (default)

#### Eclipse:

Select Run>Run Configurations... then add -ea to VM arguments under (x)=arguments tab

(These tool details were covered in section already)

#### When *not* to use assertions

Don't clutter the code with useless, distracting repetition

```
x = y + 1;
assert x == y + 1;

Don't perform side effects
assert list.remove(x); // won't happen if disabled

// Better:
boolean found = list.remove(x);
assert found;
```

Turn them off in rare circumstances (production code(?))

Most assertions better left enabled

### assert and checkRep()

CSE 331's checkRep () is another dynamic check

Strategy: use assert in checkRep() to test and fail with meaningful traceback/message if trouble found

— Be sure to enable asserts when you do this!

Asserts should be enabled always for CSE 331 projects

We will enable them for grading

# Expensive checkRep () tests

Detailed checks can be too slow in production

But complex tests can be very helpful, particularly during testing/ debugging (let the computer find problems for you!)

No perfect answers; suggested strategy for checkRep:

- Create a static, global "debug" or "debugLevel" variable
- Run expensive tests when this is enabled
- Turn it off in graded / production code if tests are too expensive

Often helpful: put expensive / complex tests in separate methods and call as needed

# Square root

```
// requires: x ≥ 0
// returns: approximation to square root of x
public double sqrt(double x) {
   ...
}
```

### Square root with assertion

```
// requires: x ≥ 0
// returns: approximation to square root of x
public double sqrt(double x) {
   assert (x >= 0.0);
   double result;
   ... compute result ...
   assert (Math.abs(result*result - x) < .0001);
   return result;
}</pre>
```

These two assertions serve very different purposes

(Note: the Java library Math.sqrt method returns NaN for x<0. We use different specifications in this lecture as examples.)

#### **Outline**

- General concepts about dealing with errors and failures
- Assertions: what, why, how
  - For things you believe will/should never happen
- Exceptions: what, how
  - How to throw, catch, and declare exceptions in Java
  - Subtyping of exceptions
  - Checked vs. unchecked exceptions
- Exceptions: why in general
  - For things you believe are bad and should rarely happen
  - And many other style issues
- Alternative with trade-offs: Returning special values
- Summary and review

### Square root, specified for all inputs

- throws is part of a method signature: "it might happen"
  - Comma-separated list
- throw is a statement that actually causes exception-throw
  - Immediate control transfer [like return but different]

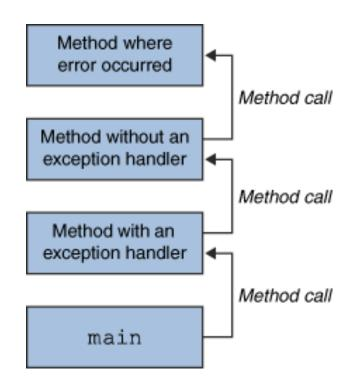
### Using try-catch to handle exceptions

Handled by nearest dynamically enclosing try/catch

Top-level default handler: stack trace, program terminates

# Throwing and catching

- Executing program has a stack of currently executing methods
  - Dynamic: reflects runtime order of method calls
  - No relation to static nesting of classes, packages, etc.
- When an exception is thrown, control transfers to nearest method with a matching catch block
  - If none found, top-level handler prints stack trace and terminates
- Exceptions allow non-local error handling
  - A method many levels up the stack can handle a deep error

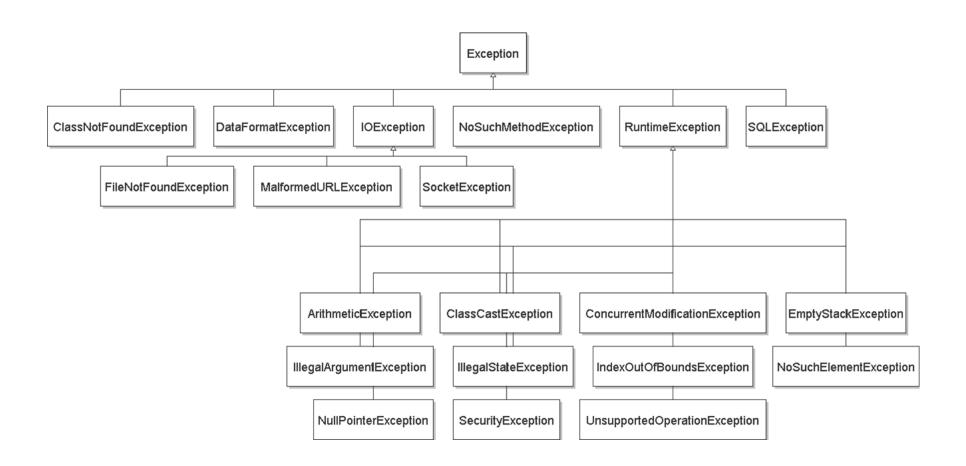


# Catching with inheritance

```
try {
  code...
} catch (FileNotFoundException fnfe) {
  code to handle a file not found exception
} catch (IOException ioe) {
  code to handle any other I/O exception
} catch (Exception e) {
  code to handle any other exception
}
```

- A SocketException would match the second block
- An ArithmeticException would match the third block
- Subsequent catch blocks need not be supertypes like this

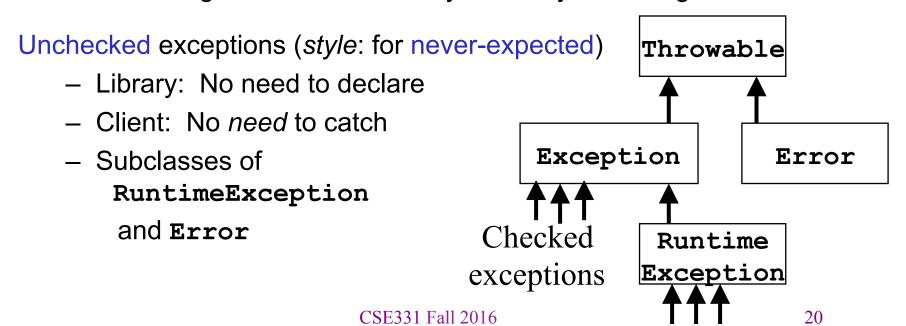
# **Exception Hierarchy**



#### Java's checked/unchecked distinction

Checked exceptions (style: for special cases)

- Callee: Must declare in signature (else type error)
- Client: Must either catch or declare (else type error)
  - Even if *you* can prove it will never happen at run time, the type system does not "believe you"
- There is guaranteed to be a dynamically enclosing catch



#### Checked vs. unchecked

- No perfect answer to "should possible exceptions thrown" be part of a method signature
  - So Java provided both
- Advantages to checked exceptions:
  - Static checking of callee ensures no other checked exceptions get thrown
  - Static checking of caller ensures caller does not forget to check
- Disadvantages:
  - Impedes implementations and overrides
  - Often in your way when prototyping
  - Have to catch or declare even in clients where the exception is not possible

### The finally block

finally block is always executed

Whether an exception is thrown or not

```
try {
  code...
} catch (Type name) {
    code... to handle the exception
} finally {
    code... to run after the try or catch finishes
}
```

### What finally is for

finally is used for common "must-always-run" or "clean-up" code

- Avoids duplicated code in catch branch[es] and after
- Avoids having to catch all exceptions

#### **Outline**

- General concepts about dealing with errors and failures
- Assertions: what, why, how
  - For things you believe will/should never happen
- Exceptions: what, how in Java
  - How to throw, catch, and declare exceptions
  - Subtyping of exceptions
  - Checked vs. unchecked exceptions
- Exceptions: why in general
  - For things you believe are bad and should rarely happen
  - And many other style issues
- Alternative with trade-offs: Returning special values
- Summary and review

### Propagating an exception

Aside: How can clients know if a set of arguments to solveQuad is illegal?

# Why catch exceptions locally?

Failure to catch exceptions usually violates modularity

- Call chain: A → IntegerSet.insert → IntegerList.insert
- IntegerList.insert throws some exception
  - Implementer of IntegerSet.insert knows how list is being used
  - Implementer of A may not even know that IntegerList exists

Method on the stack may think that it is handling an exception raised by a different call

Better alternative: catch it and throw again

- "chaining" or "translation"
- Do this even if the exception is better handled up a level
- Makes it clear to reader of code that it was not an omission

### **Exception translation**

```
// returns: x such that ax^2 + bx + c = 0
// throws: NotRealException if no real solution exists
double solveQuad(double a, double b, double c)
                            throws NotRealException {
  try {
    return (-b + sqrt(b*b - 4*a*c)) / (2*a);
  } catch (IllegalArgumentException e) {
    throw new NotRealException(); // "chaining"
class NotRealException extends Exception {
 NotRealException() { super(); }
 NotRealException(String message) { super(message); }
 NotRealException(Throwable cause) { super(cause); }
 NotRealException(String msg, Throwable c) { super(msg, c); }
}
```

### Exceptions as non-local control flow

```
void compile() {
  try {
    parse();
    typecheck();
    optimize();
    generate():
  } catch (RuntimeException e) {
    Logger.log("Failed: " + e.getMessage());
  }
}
```

- Not common usually bad style, particularly at small scale
- Java/C++, etc. exceptions are expensive if thrown/caught
- Reserve exceptions for exceptional conditions

### Two distinct uses of exceptions

- Failures
  - Unexpected
  - Should be rare with well-written client and library
  - Can be the client's fault or the library's
  - Usually unrecoverable
- Special results
  - Expected but not the common case
  - Unpredictable or unpreventable by client

# Handling exceptions

#### Failures

- Usually can't recover
- If condition not checked, exception propagates up the stack
- The top-level handler prints the stack trace
- Unchecked exceptions the better choice (else many methods have to declare they could throw it)

#### Special results

- Take special action and continue computing
- Should always check for this condition
- Should handle locally by code that knows how to continue
- Checked exceptions the better choice (encourages local handling)

# Don't ignore exceptions

Effective Java Tip #65: Don't ignore exceptions

Empty catch block is (common) poor style – often done to get code to compile despite checked exceptions

Worse reason: to silently hide an error

```
try {
  readFile(filename);
} catch (IOException e) {} // silent failure
```

At a minimum, print out the exception so you know it happened

And exit if that's appropriate for the application

```
} catch (IOException e) {
  e.printStackTrace();
  System.exit(1);
}
```

#### **Outline**

- General concepts about dealing with errors and failures
- Assertions: what, why, how
  - For things you believe will/should never happen
- Exceptions: what, how in Java
  - How to throw, catch, and declare exceptions
  - Subtyping of exceptions
  - Checked vs. unchecked exceptions
- Exceptions: why in general
  - For things you believe are bad and should rarely happen
  - And many other style issues
- Alternative with trade-offs: Returning special values
- Summary and review

# Informing the client of a problem

#### Special value:

- null for Map.get
- -1 for indexOf
- NaN for sqrt of negative number

#### Advantages:

- For a normal-ish, common case, it "is" the result
- Less verbose clients than try/catch machinery

#### Disadvantages:

- Error-prone: Callers forget to check, forget spec, etc.
- Need "extra" result: Doesn't work if every result could be real
  - Example: if a map could store null keys
- Has to be propagated manually one call at a time

#### General Java style advice: Exceptions for exceptional conditions

Up for debate if indexOf not-present-value is exceptional

### Special values in C/C++/others

- For errors and exceptional conditions in Java, use exceptions!
- But C doesn't have exceptions and some C++ projects avoid them
- Over decades, a common idiom has emerged
  - Error-prone but you can get used to it ☺
  - Affects how you read code
  - Put "results" in "out-parameters"
  - Result is a boolean (int in C) to indicate success or failure

```
type result;
if(!computeSomething(&result)) { ... return 1; }
// no "exception", use result
```

Bad, but less bad than error-code-in-global-variable

#### **Outline**

- General concepts about dealing with errors and failures
- Assertions: what, why, how
  - For things you believe will/should never happen
- Exceptions: what, how in Java
  - How to throw, catch, and declare exceptions
  - Subtyping of exceptions
  - Checked vs. unchecked exceptions
- Exceptions: why in general
  - For things you believe are bad and should rarely happen
  - And many other style issues
- Alternative with trade-offs: Returning special values
- Summary and review

### **Exceptions:** review

#### Use an exception when

- Used in a broad or unpredictable context
- Checking the condition is feasible

#### Use a precondition when

- Checking would be prohibitive
  - E.g., requiring that a list be sorted
- Used in a narrow context in which calls can be checked

#### Use a special value when

- It is a reasonable common-ish situation
- Clients are likely (?) to remember to check for it

Use an assertion for internal consistency checks that should not fail

### Exceptions: review, continued

Use *checked* exceptions most of the time

Static checking is helpful

But maybe avoid checked exceptions if possible for many callers to guarantee exception cannot occur

Handle exceptions sooner rather than later

Not all exceptions are errors

Example: File not found

Good reference: Effective Java, Chapter 9

A whole chapter? Exception-handling design matters!