Building Java Programs

Chapter 9

Lecture 9-1: Inheritance

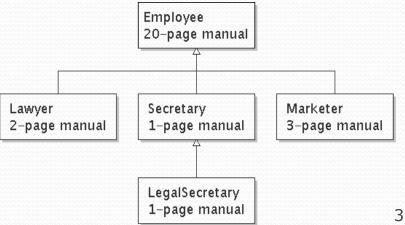
reading: 9.1 - 9.2

The software crisis

- **software engineering**: The practice of developing, designing, documenting, testing large computer programs.
- Large-scale projects face many issues:
 - getting many programmers to work together
 - getting code finished on time
 - avoiding redundant code
 - finding and fixing bugs
 - maintaining, improving, and reusing existing code
- code reuse: The practice of writing program code once and using it in many contexts.

Law firm employee analogy

- common rules: hours, vacation, benefits, regulations ...
 - all employees attend a common orientation to learn general company rules
 - each employee receives a 20-page manual of common rules
- each subdivision also has specific rules:
 - employee receives a smaller (1-3 page) manual of these rules
 - smaller manual adds some new rules and also changes some rules from the large manual

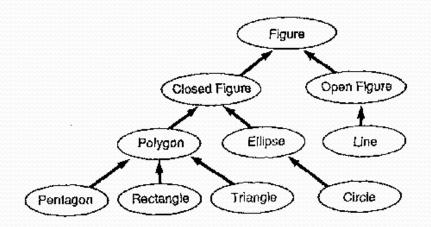


Separating behavior

- Why not just have a 22 page Lawyer manual, a 21-page Secretary manual, a 23-page Marketer manual, etc.?
- Some advantages of the separate manuals:
 - maintenance: Only one update if a common rule changes.
 - locality: Quick discovery of all rules specific to lawyers.
- Some key ideas from this example:
 - General rules are useful (the 20-page manual).
 - Specific rules that may override general ones are also useful.

Is-a relationships, hierarchies

- is-a relationship: A hierarchical connection where one category can be treated as a specialized version of another.
 - every marketer is an employee
 - every legal secretary is a secretary
- inheritance hierarchy: A set of classes connected by is-a relationships that can share common code.



Employee regulations

- Consider the following employee regulations:
 - Employees work 40 hours / week.
 - Employees make \$40,000 per year, except legal secretaries who make \$5,000 extra per year (\$45,000 total), and marketers who make \$10,000 extra per year (\$50,000 total).
 - Employees have 2 weeks of paid vacation leave per year, except lawyers who get an extra week (a total of 3).
 - Employees should use a yellow form to apply for leave, except for lawyers who use a pink form.
- Each type of employee has some unique behavior:
 - Lawyers know how to sue.
 - Marketers know how to advertise.
 - Secretaries know how to take dictation.
 - Legal secretaries know how to prepare legal documents.

An Employee class

```
// A class to represent employees in general (20-page manual).
public class Employee {
   public int getHours() {
                           // works 40 hours / week
       return 40;
   public double getSalary() {
       return 40000.0; // $40,000.00 / year
   public int getVacationDays() {
       return 10; // 2 weeks' paid vacation
   public String getVacationForm() {
       return "yellow"; // use the yellow form
```

• Exercise: Implement class Secretary, based on the previous employee regulations. (Secretaries can take dictation.)

Redundant Secretary class

```
// A redundant class to represent secretaries.
public class Secretary {
   public int getHours() {
                           // works 40 hours / week
       return 40;
   public double getSalary() {
       return 40000.0; // $40,000.00 / year
   public int getVacationDays() {
       return 10; // 2 weeks' paid vacation
   public String getVacationForm() {
       return "yellow"; // use the yellow form
   public void takeDictation(String text) {
       System.out.println("Taking dictation of text: " + text);
```

Desire for code-sharing

takeDictation is the only unique behavior in Secretary.

• We'd like to be able to say:

```
// A class to represent secretaries.
public class Secretary {
    copy all the contents from the Employee class;

    public void takeDictation(String text) {
        System.out.println("Taking dictation of text: " + text);
    }
}
```

Inheritance

- inheritance: A way to form new classes based on existing classes, taking on their attributes/behavior.
 - a way to group related classes
 - a way to share code between two or more classes

- One class can extend another, absorbing its data/behavior.
 - superclass: The parent class that is being extended.
 - subclass: The child class that extends the superclass and inherits its behavior.
 - Subclass gets a copy of every field and method from superclass

Inheritance syntax

```
public class name extends superclass {
```

Example:

```
public class Secretary extends Employee {
    ...
}
```

- By extending Employee, each Secretary object now:
 - receives a getHours, getSalary, getVacationDays, and getVacationForm method automatically
 - can be treated as an Employee by client code (seen later)

Improved Secretary code

```
// A class to represent secretaries.
public class Secretary extends Employee {
    public void takeDictation(String text) {
        System.out.println("Taking dictation of text: " + text);
    }
}
```

- Now we only write the parts unique to each type.
 - Secretary inherits getHours, getSalary, getVacationDays, and getVacationForm methods from Employee.
 - Secretary adds the takeDictation method.

Implementing Lawyer

- Consider the following lawyer regulations:
 - Lawyers who get an extra week of paid vacation (a total of 3).
 - Lawyers use a pink form when applying for vacation leave.
 - Lawyers have some unique behavior: they know how to sue.
- Problem: We want lawyers to inherit most behavior from employee, but we want to replace parts with new behavior.

Overriding methods

- override: To write a new version of a method in a subclass that replaces the superclass's version.
 - No special syntax required to override a superclass method.
 Just write a new version of it in the subclass.

```
public class Lawyer extends Employee {
    // overrides getVacationForm method in Employee class
    public String getVacationForm() {
        return "pink";
    }
    ...
}
```

- Exercise: Complete the Lawyer class.
 - (3 weeks vacation, pink vacation form, can sue)

Lawyer class

```
// A class to represent lawyers.
public class Lawyer extends Employee {
    // overrides getVacationForm from Employee class
   public String getVacationForm() {
        return "pink";
    // overrides getVacationDays from Employee class
   public int getVacationDays() {
        return 15;
                             // 3 weeks vacation
   public void sue() {
        System.out.println("I'll see you in court!");
```

• Exercise: Complete the Marketer class. Marketers make \$10,000 extra (\$50,000 total) and know how to advertise.

Marketer class

Levels of inheritance

- Multiple levels of inheritance in a hierarchy are allowed.
 - Example: A legal secretary is the same as a regular secretary but makes more money (\$45,000) and can file legal briefs.

```
public class LegalSecretary extends Secretary {
    ...
}
```

Exercise: Complete the LegalSecretary class.

LegalSecretary class

```
// A class to represent legal secretaries.
public class LegalSecretary extends Secretary {
    public void fileLegalBriefs() {
        System.out.println("I could file all day!");
    }

    public double getSalary() {
        return 45000.0; // $45,000.00 / year
    }
}
```

Building Java Programs

Chapter 9

Lecture 9-3: Polymorphism

reading: 9.2

self-check: #5-9

Polymorphism

- polymorphism: Ability for the same code to be used with different types of objects and behave differently with each.
 - System.out.println can print any type of object.
 - Each one displays in its own way on the console.
 - CritterMain can interact with any type of critter.
 - Each one moves, etc. in its own way.

Coding with polymorphism

A variable of type T can hold an object of any subclass of T.

```
Employee ed = new Lawyer();
```

- You can call any methods from Employee on ed.
- You can not call any methods specific to Lawyer (e.g. sue).
- When a method is called on ed, it behaves as a Lawyer.

```
System.out.println(ed.getSalary()); // 50000.0
System.out.println(ed.getVacationForm()); // pink
```

Polymorphism and parameters

You can pass any subtype of a parameter's type.

```
public class EmployeeMain {
    public static void main(String[] args) {
        Lawyer lisa = new Lawyer();
        Secretary steve = new Secretary();
        printInfo(lisa);
        printInfo(steve);
    public static void printInfo(Employee empl) {
        System.out.println("salary = " + empl.getSalary());
        System.out.println("days = " + empl.getVacationDays());
        System.out.println("form = " + empl.getVacationForm());
        System.out.println();
OUTPUT:
                           salary = 50000.0
salary = 50000.0
                           vacation days = 10
vacation days = 21
                           vacation form = yellow
vacation form = pink
```

Polymorphism and arrays

Arrays of superclass types can store any subtype as elements.

```
public class EmployeeMain2 {
   public static void main(String[] args) {
       new Marketer(), new LegalSecretary() };
       for (int i = 0; i < e.length; i++) {
           System.out.println("salary: " + e[i].getSalary());
           System.out.println("v.days: " + e[i].getVacationDays());
           System.out.println();
Output:
salary: 50000.0
v.days: 15
salary: 50000.0
v.days: 10
salary: 60000.0
v.days: 10
salary: 55000.0
v.days: 10
```

Polymorphism problems

- 4-5 classes with inheritance relationships are shown.
- A client program calls methods on objects of each class.
- You must read the code and determine the client's output.

We always place such a question on our final exams!

A polymorphism problem

Assume that the following four classes have been declared:

```
public class Foo {
    public void method1() {
        System.out.println("foo 1");
    public void method2() {
        System.out.println("foo 2");
    public String toString() {
        return "foo";
public class Bar extends Foo {
    public void method2() {
        System.out.println("bar 2");
```

A polymorphism problem

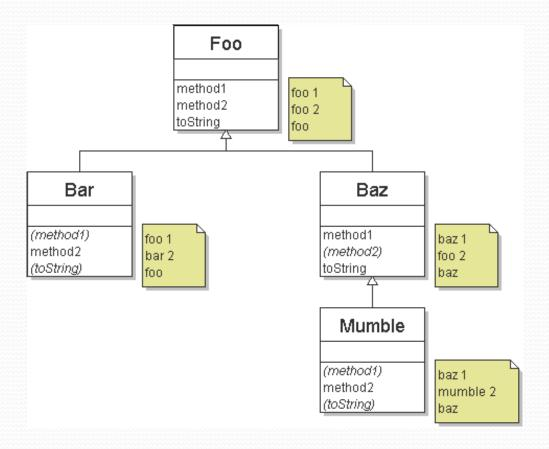
```
public class Baz extends Foo {
    public void method1() {
        System.out.println("baz 1");
    }
    public String toString() {
        return "baz";
    }
}
public class Mumble extends Baz {
    public void method2() {
        System.out.println("mumble 2");
    }
}
```

• What would be the output of the following client code?

```
Foo[] elements = {new Foo(), new Bar(), new Baz(), new Mumble()};
for (int i = 0; i < elements.length; i++) {
    System.out.println(elements[i]);
    elements[i].method1();
    elements[i].method2();
    System.out.println();
}</pre>
```

Diagramming the classes

- Add classes from top (superclass) to bottom (subclass).
- Include all inherited methods.



Finding output with tables

method	Foo	Bar	Baz	Mumble
method1	foo 1	foo 1	baz 1	baz 1
method2	foo 2	bar 2	foo 2	mumble 2
toString	foo	foo	baz	baz

Polymorphism answer

```
Foo[] elements={new Foo(), new Bar(), new Baz(), new Mumble()};
for (int i = 0; i < elements.length; <math>i++) {
    System.out.println(elements[i]);
    elements[i].method1();
    elements[i].method2();
    System.out.println();
Output:
   foo
   foo 1
   foo 2
```

foo foo 1 bar 2 baz

baz 1 foo 2

baz baz 1

mumble 2