The Use of Program Profiling for Software Maintenance with Applications to the Year 2000 Problem^{*}

Thomas Reps,[†] Thomas Ball,[‡] Manuvir Das,[†] and James Larus[†]

Abstract. This paper describes new techniques to help with testing and debugging, using information obtained from path profiling. A path profiler instruments a program so that the number of times each different loop-free path executes is accumulated during an execution run. With such an instrumented program, each run of the program generates a path spectrum for the execution—a distribution of the paths that were executed during that run. A path spectrum is a finite, easily obtainable characterization of a program's execution on a dataset, and provides a behavior signature for a run of the program.

Our techniques are based on the idea of comparing path spectra from different runs of the program. When different runs produce different spectra, the spectral differences can be used to identify paths in the program along which control diverges in the two runs. By choosing input datasets to hold all factors constant except one, the divergence can be attributed to this factor. The point of divergence itself may not be the cause of the underlying problem, but provides a starting place for a programmer to begin his exploration.

starting place for a programmer to begin his exploration. One application of this technique is in the "Year 2000 Problem" (*i.e.*, the problem of fixing computer systems that use only 2-digit year fields in date-valued data). In this context, path-spectrum comparison provides a heuristic for identifying paths in a program that are good candidates for being date-dependent computations. The application of path-spectrum comparison to a number of other software-maintenance issues is also discussed.

1. Introduction

The world faces cataclysmic breakdown at the turn of the millennium!

While this alarm may be old news to anyone who was present at the turn of the last millennium, there are significant reasons for residents of the (first) world to be concerned this time around: Because many computer programs use only two digits to record year values in date-valued data, they may process a year value of 00 as 1900 in cases where 2000 was intended. If the intended value is 2000—such as when 00 represents the value of the current year in a computation performed after the calendar rolls over on January 1, 2000—then a faulty computation may be carried out. Because computations can involve dates in the future, the phenomenon can occur well before the calendar rolls over on January 1, 2000. For example, if the (approximate) age of someone born in 1956 were calculated for January 1, 2000, he would appear to be 00 - 56 = -56 years old! If the program tries to use the value -56 to index into a life-expectancy table, the program will either fetch a bogus life-expectancy value or quit with an error (depending on whether the run-time system catches "index-out-of-bounds" errors). In both cases, the system functions improperly. In general, such behavior can have serious—even life-threatening—consequences. This problem and a variety of other date-related problems that will show up with increasing frequency around January 1, 2000 are known collectively as the "Year 2000 Problem" (Y2K problem).

[†]Computer Sciences Department, University of Wisconsin, 1210 W. Dayton St., Madison, WI 53706. E-mail: {reps, manuvir, larus}@cs.wisc.edu.

[‡]Lucent Technologies, 1000 E. Warrenville Road, P.O. Box 3013, Naperville, IL 60566-7013. E-mail: tball@research.bell-labs.com.

^{*}This work was supported in part by NSF under grants CCR-9625667, MIP-9625558, and NYI Award CCR-9357779 (with support from HP and Sun), and by DARPA (monitored by ONR under contracts N00014-92-J-1937 and N00014-97-1-0114, and by Wright Laboratory Avionics Directorate under grant #F33615-94-1-1525).

The Wisconsin Alumni Research Foundation is in the process of seeking patent protection for the ideas described herein.

In July 1996, the first author was asked by the Defense Advanced Research Projects Agency (DARPA) to help them plan a project aimed at reducing the impact of the Y2K problem on the Department of Defense. DARPA was particularly interested in whether there were "any techniques in the research community that could be applied to the Y2K problem and have impact beyond present commercial Y2K products and services".

The most exciting of the ideas that turned up concerns a method for using path profiling as a heuristic to locate some of the sites in a program where there are problematic date manipulations. It works as follows:

In path profiling, a program is instrumented so that the number of times each different loop-free path executes is accumulated during an execution run. With such an instrumented program, each run (or set of runs) of the program generates a path spectrum for the execution—a distribution of the paths that were executed. Path spectra can be used to identify paths in a program that are good candidates for being date-dependent computations by finding differences between path spectra from execution runs on pre-2000 data and post-2000 data. By choosing input datasets to hold all factors constant except the way dates are used in the program, any differences in the spectra obtained from different execution runs can be attributed to date-dependent computations in the program. Differences in the spectra reveal paths along which the program performed a new sort of computation during the post-2000 run, as well as paths—and hence computations—that were no longer executed during the post-2000 run.

With some further analysis of the spectra, for each such path that shows up in the spectral difference, it is possible to identify the shortest prefix that distinguishes it from all of the paths in the other path set.

Of course, the path-spectrum-comparison technique is not guaranteed to uncover all sites of date manipulations. No technique can do this; all one can hope for are good heuristics. However, because path-spectrum comparison involves a different principle from the principles that lie behind the heuristics used in commercial Y2K tools, it should be a good complement to current techniques.

The path-spectrum-comparison technique is actually applicable to a much wider range of software-maintenance problems than just the Y2K problem. In particular, the problem of how to carry out adequate execution tests is a huge problem for software developers, and will still be with us long past the year 2000. As discussed in Section 6, the path-spectrum-comparison technique offers new perspectives on testing, on the task of creating test data, and on what tools can be created to support program testing.

Note that the idea of comparing path spectra to identify possible execution errors is a completely different use of path profiling in program testing from another use that has been proposed for path profiles in program testing, namely as a criterion for evaluating the coverage of a test suite [21,13,7,15].

The remainder of the paper is organized into six sections: Section 2 provides background on the Y2K problem. Section 3 describes the use of run-time profiling to locate date-dependent paths and their shortest distinguishing prefixes. Section 4 summarizes the key insights behind recent work that makes it possible to carry out path profiling in an efficient manner, as well as an alternative technique for locating shortest distinguishing prefixes of path-spectrum differences. Section 5 describes our implementation of a tool based on these ideas, as well as the results of our preliminary experience with the tool. Section 6 discusses other applications of the technique to a broader range of software-maintenance problems. Section 7 discusses related work.

2. The Year 2000 Problem

In addition to the rollover problem with two-digit year fields, the phrase "Year 2000 Problem" has come to mean a whole host of date-related problems that will eventually crop up, many of which strike around the turn of the millennium. For example, leap years come every four years, except for centuries, except for centuries divisible by 400. Thus, the year 2000 is, in fact, a leap year. However, some programs implement the exception, but not the exception to the exception. Such a bug could cause havoc in financial transactions (*e.g.*, by causing failures in computer-driven trading) and military maneuvers (*e.g.*, by causing logistical planning failures). UNIX systems are also subject to date-representation rollover problems, most of which occur

later in the 21st century.¹

For both date-representation rollover problems and leap-year bugs, it is necessary to find the code that declares and manipulates date-valued variables, rewrite it, and test the modifications. Unfortunately, dates are hidden in programs. "Date" is not a data-type in most programming languages, and so heuristics must be developed for identifying the locations where date-valued data is manipulated. Even when a language does have a "date" data-type, there is nothing to forbid programmers from creating or encoding "raw" dates that are embedded in data of other data types, such as character strings.

Much of the problem is in administrative computing: purchasing and billing records, maintenance and inventory records, payrolls, and the like. However, all of the world-wide infrastructure that incorporates automated components could conceivably be affected, including telephone and electrical power systems, industrial plants, nuclear power plants, defense earlywarning systems, logistics and planning systems, and weapons systems. Cost estimates for correcting the various date problems run as high as \$600 billion world-wide [8], \$300 billion in the U.S., \$30 billion for the Federal government, and \$10 billion for the Department of Defense—not to mention an estimated \$1 trillion in legal fees in the aftermath.

The Y2K problem is in large part a management problem: There are enormous difficulties that must be addressed by any organization that faces the Y2K problem, including battling for adequate resources (e.g., financial, equipment, and staffing), inventorying an organization's custom programs and COTS ("commercial off-the-shelf") programs, and coordinating the deployment of "renovated" systems (which may have to interoperate with systems, including those of other companies, that have not yet been renovated). However, there are serious technical problems as well, including program-analysis methods for determining the sites at which date-manipulation code occurs, code- and data-transformation algorithms, post-renovation testing, and the technical challenges of coping with interoperating renovated and unrenovated systems.

The techniques described in this paper are relevant to two of these problems: (i) determining the sites at which date-manipulation code occurs, and (ii) post-renovation testing.

Because the leverage that tools for the Y2K problem can provide is limited by their accuracy for locating the places in a piece of code where dates are employed, the date-location issue is crucial to the creation of effective tools for correcting date-manipulation problems. Two techniques for locating dates are used in present commercial products:

- (1) Some date-manipulation sites can be identified by the places where a program makes certain calls to the operating system, for example, to retrieve the current date. This method is accurate, but does not identify all the date-manipulation sites in the program. For instance, the variable into which the current date has been placed can be manipulated elsewhere in the program, or its contents can be assigned to another variable. In addition, other date values can be read in from files, from across the network, or from interactive user input.
- (2) Other date-manipulation sites can be identified by exploiting any conventions that programmers may have used for naming the variables in the program. Automatic stringsearching tools are used to search the source code—or alternatively, just the identifiers in a tokenized version of the source code—with respect to patterns that reflect such conventions, for example, "*date*", "*gmt*", "*yy*", etc. (where "*" is a wild-card symbol that means "match any substring").

After these techniques have been used to identify candidate sites at which dates are manipulated, this information can be "amplified", via searching and slicing [20,12,9,14] operations, to find other potential locations of problems.

3. Path Profiling and the Year 2000 Problem

In path profiling, a program is instrumented so that the number of times different paths of the program execute is accumulated during an execution run. Typically, the paths of interest are loop-free intraprocedural paths. The distribution of paths from an execution of the program is called a *path profile* or a *path spectrum*. We are sometimes just interested in Boolean information (which paths were executed? which were not?), but other times we are interested in the frequencies with which paths or a multi-set of paths, respectively.

¹Overflow in the UNIX time function occurs on Tuesday, January 19, 2038 at 03:14:08 UTC.

The observation underlying our technique for applying program profiling to the Y2K problem is that differences between path spectra obtained from different runs of a program can be used to identify paths that are good candidates for being date-dependent computations. By choosing input datasets to hold all factors constant except the way dates are used in the program, any differences in the path spectra from different execution runs can be attributed to date-dependent computations in the program. In particular, one would obtain path spectra from execution runs of the program in which the program is run on pre-2000 data and post-2000 data (or data that is likely to bring to light whatever "date vulnerability" we are trying to test). By comparing the two path spectra, paths along which the program performed a new sort of computation during the post-2000 run can be identified, as well as paths—and hence computations—that were no longer executed during the post-2000 run.

Our thesis is that this technique provides a good heuristic for identifying date-dependent computations. The basis for this belief is that a path spectrum provides an approximate characterization of the program's behavior, in the following sense:

The program's execution paths serve as representatives for a set of execution states: Consider the set of all possible execution states of the form (pt, σ) , where σ is a store value and pt is not an arbitrary program point, but one occurring at the beginning of a path p that the profiler is prepared to tabulate. In terms of characterizing the program's execution behavior, two execution states (pt, σ_1) and (pt, σ_2) are "similar" if they both cause the program to proceed from pt along execution states.

Differences in the path spectra obtained during two runs of a program on different inputs indicate differences in the (equivalence classes of) execution states encountered, and hence are a reflection of differences in the program's behavior due to the differences in the input. In the case of runs using pre- and post-2000 data, differences in the path spectra must therefore reflect changed behavior due to date-dependent computations.

Of course, this only holds in one direction: Not all differences in behavior due to datedependent computations will necessarily show up as differences in the (equivalence classes of) execution states encountered.

Example. Consider the program fragment shown in Figure 1, which reads and processes data from a database of customer information. (This fragment does not contain any cycles, but might appear as part of a loop in a larger program. Path profiling in programs with loops is typically carried out by considering loop-free segments of the program. See Section 4.1 or reference [4] for more discussion of this issue.)

a: birth_year := read() has_college_degree := read() purchases := read() age := current_year() - birth_year if age < 15 then δ: ... else C: fi if has_college_degree = true then d: . . . else e: . . . if *purchases* > 3 then else g: . . . fi

Figure 1. A program fragment that reads and processes data from a database of customer information, and its control-flow graph.

For purposes of this example, assume that years are represented with only two digits and that no person recorded in the database who is younger than fifteen years old possesses a college degree. Because of the latter assumption, no path from a pre-2000 run can begin with the prefix [a,b,d].

Now consider a post-2000 run (e.g., a simulated post-2000 run in which the system clock has been set ahead so that *current_year* () returns a value representing a year in the future, say 00, representing the year 2000), and suppose that the program reads in data about someone born in 1956 who possesses a college degree: The initialization code in region a would set age to 00-56=-56; because the test -56 < 15 evaluates to true, region b would be executed; because the person possesses a college degree, region d would be executed; finally, either region f or g would be executed. In either case, the program performs a faulty computation: The path executed is a path that should only be executed when a record is encountered for a person younger than fifteen who possesses a college degree. Because no such paths are ever executed during the pre-2000 run, the path-spectrum-comparison technique would detect the fact that the program performed a new sort of computation during the post-2000 run.

In addition, other anomalies may be detected. The pre-2000 run could very well execute paths with the prefix [a,c]. Because in the post-2000 run the value of *age* is always negative, the post-2000 run would never execute such paths.

The following table shows path spectra that might be accumulated during pre-2000 and post-2000 execution runs (assuming that the fragment occurs in a loop, so that it is executed multiple times):

Run	Paths Executed							
	[a,b,d,f]	[a,b,d,g]	[a,b,e,f]	[a,b,e,g]	[a,c,d,f]	[a,c,d,g]	[a,c,e,f]	[a,c,e,g]
pre-2000			٠	•	•	•	•	•
post-2000	•	•	•	•				

These spectra show clearly that the pre-2000 and post-2000 behavior of the program is not the same: Paths [a,b,d,f] and [a,b,d,g] occur in the post-2000 run, but do not occur in the pre-2000 run; paths [a,c,d,f], [a,c,d,g], [a,c,e,f], and [a,c,e,g] occur in the pre-2000 run, but do not occur in the post-2000 run. \Box

Each path in a path spectrum represents a sequence of edges in the program's control-flow graph. From two path spectra, *new_spectrum* and *old_spectrum*, the path-spectrum-comparison technique reveals paths of *new_spectrum* that are not found in *old_spectrum*, and vice versa. Given a path of *new_spectrum* (resp., *old_spectrum*) that does not occur in *old_spectrum*), we can determine the shortest prefix of the path that distinguishes it from all of the paths in *old_spectrum* (*new_spectrum*). For the Y2K problem, such path prefixes furnish a programmer with even more precise information about what contributes to the differences in behavior between the pre-2000 and post-2000 runs:

- Let p be an execution path that was executed during the post-2000 run but not during the pre-2000 run. By finding the shortest prefix of p that is not a prefix of any path executed during the pre-2000 run, we identify the critical portion of p that represents a new sort of computation (or state-transformation pattern) performed during the post-2000 run. The programmer can focus on this prefix of p to locate the date-dependent code, which very likely needs to be rewritten.
- Similarly, let q be an execution path that was executed during the pre-2000 run but not during the post-2000 run. The shortest prefix of q that is not a prefix of any path executed during the post-2000 run identifies the critical portion of q that represents a computation (state-transformation pattern) no longer performed during the post-2000 run. Again, the programmer can focus on this prefix of q to locate the date-dependent code.

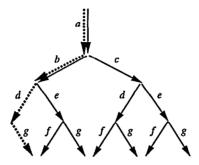
Example. In the example program discussed earlier, paths [a,b,d,f] and [a,b,d,g] of the post-2000 run do not occur in the pre-2000 run. For both paths, the shortest prefix that is not a prefix of any path executed during the pre-2000 run is [a,b,d]. In asking the question "Why is the path [a,b,d] executed during the post-2000 run?", the programmer would be led to ask the question "How can it be that *age* is less than 15 and *has_college_degree* is true?", which would in turn lead him to the statement that computes *age* as a function of *current_year*().

Conversely, paths [a,c,d,f], [a,c,d,g], [a,c,d,g], and [a,c,e,g] of the pre-2000 run do not occur in the post-2000 run. For all of these paths, the shortest prefix that is not a prefix of any

path executed during the post-2000 run is [a, c]. In this case, the programmer would be led to ask the question "Why is the path [a, c] never executed during the post-2000 run? That is, why is the value of *age* always less than 15 during the post-2000 run?" Again, the programmer is led to the statement that computes *age* as a function of *current_year*(). \Box

One can find the shortest prefix of a path p that is not a prefix of any executed path in a spectrum S using a trie structure on S [16]: The first edge of p that "deviates from the trie" identifies the edge at which p veers into "unknown territory", and the prefix of p, up to and including this edge, is the shortest prefix of p that distinguishes p from S.

Example. The solid arrows in the diagram below show the trie for the pre-2000 spectrum.



The dotted edges show path [a,b,d,g] (which occurs during the post-2000 run). The shortest prefix of [a,b,d,g] that is not a prefix of any path executed during the pre-2000 run is [a,b,d].

3.1. Thresholding

Rather than concentrating on paths p that are executed in *new_spectrum* but not in *old_spectrum* (or vice versa), we may wish to gather information from a path p' that is executed a different number of times in the two spectra. Usually, we would be interested in a path p' that is executed frequently in *new_spectrum* but not in *old_spectrum*, or vice versa. Perhaps some threshold ratio, say 100 to 1, would be used to identify "interesting paths". For instance, in the example from Section 3, suppose the database did contain a few records for people younger than fifteen years old in possession of a college degree. In this case, the differences between the pre- and post-2000 runs would show up as the post-2000 run appearing to process a large multiple of the number of such records processed by the pre-2000 run.

In this situation, we would again be interested in understanding which prefix distinguishes path p' from the paths in *old_spectrum*. To do this, we merely remove p' (temporarily) from the *old_spectrum* path set, and then perform the normal path-comparison operation on p' with respect to *old_spectrum* (e.g., via a trie on *old_spectrum* or by the alternative technique described in Section 4.2).

It is important that the over-threshold paths be removed from *old_spectrum* only one at a time. The reason is that the over-threshold paths in *old_spectrum* may share prefixes in common. If all of the over-threshold paths were removed from *old_spectrum* simultaneously, and the path comparison carried out against the resulting spectrum, an incorrect set of shortest distinguishing prefixes could be reported.

3.2. Other Uses of Path Profiling for the Year 2000 Problem

In addition to its utility for "date prospecting" in the Y2K problem, the path-spectrumcomparison technique also has the potential to help out with two other important issues that are part of the Y2K problem: (i) determining whether COTS components (*i.e.*, libraries) or COTS tools have date problems, and (ii) testing renovated code:

(i) COTS software is usually distributed without source code, as an object-code file or as an executable file. (Executables are usually distributed without symbol-table or relocation information, as well.) Because it is possible to perform the instrumentation necessary for obtaining path spectra on object-code files and executable files [10,19,11], the path-spectrum-comparison technique is one of the few methods we are aware of that can be

used to identify date-manipulation problems in programs for which source code is not available: Differences between pre-2000 and post-2000 spectra would be an indication that a piece of COTS software may have a Y2K problem.

Of course, in this scenario the lack of access to the source code prevents one from actually fixing the Y2K problem. However, the manufacturer can presumably make use of the information that the path-spectrum-comparison technique brings to light about suspicious paths through the object code.

(ii) A correctly renovated system should have similar path spectra from execution runs on pre-2000 data and post-2000 data. Remaining path-spectrum differences could indicate that a Y2K problem still exists in the renovated system.

3.3. Prioritization of Spectral Differences

Not all path-spectrum differences necessarily deserve equal consideration by the user. For this reason, it is useful to augment the path-spectrum-comparison technique with a prioritization method for establishing an order in which the spectral differences should be brought to the attention of the user. One method is to rank them by the order in which paths were executed (in one of the two execution runs). For instance, suppose that p is a path in *new_spectrum* that does not occur in *old_spectrum*. Relative to all of the other paths in this category, p's rank would be established according to the order in which an instance of p was executed for the first time. The reasoning behind this heuristic is that the early instances of behavioral differences between the two runs may be more likely to point to the cause of the underlying problem.

To track the order in which paths are first executed, the instrumented code could use a global counter: Each time the end of a never-before-executed path is encountered (*i.e.*, each time a path count is set from 0 to 1), the counter's value would be recorded with the path, and the counter incremented.

3.4. Why Not Node Profiling or Edge Profiling?

Ç

A comparison process similar to that described above could be carried out using pairs of spectra created using node profiling or edge profiling. However, in general, these variations on the idea are not likely to produce as good results as when spectra from path profiles are used.

By considering what happens during different post-2000 execution runs, the example from Figure 1 can be used to illustrate that path-spectrum comparison is able to distinguish more behavioral differences than either node-spectrum comparison or edge-spectrum comparison. First, note that a pre-2000 run can exercise all edges of the example program's control-flow graph (*i.e.*, regions a, b, c, d, e, f, and g). This is not the case for some post-2000 runs. For instance, for runs during which the system clock is set so that *current_year*() returns a value in the range 00 to 14 (representing a year in the range 2000 to 2014), the value of *age* will always be less than 15, and thus region c will never be executed. For these runs, node-spectrum comparison and edge-spectrum comparison would both detect a behavioral difference between the pre- and post-2000 runs (as would path-spectrum comparison).

In contrast, if the system clock is set so that *current_year()* returns a value greater than or equal to 15 (representing 2015 or later), we again have a situation in which all nodes and edges are able to be executed. In particular, when a record for a person born in the year 2000 is processed during a year-2015 run, the initialization code in region a will set age to 15-00=15. the test age < 15 will evaluate to false, and region c will be executed. Thus, pre-2000 and post-2015 runs can exercise all edges of the example program's control-flow graph, and hence neither node-spectrum comparison nor edge-spectrum comparison would detect any differences in behavior between these runs. However, as in the 2000 to 2014 runs, if the program reads in data about someone born in 1956 who possesses a college degree, the program will follow a path that should only be executed when a record is encountered for a person younger than fifteen who possesses a college degree: The initialization code in region a would set age to 15-56=-41; because the test -41 < 15 evaluates to true, region b would be executed; because the person possesses a college degree, region d would be executed; finally, either region f or g would be executed. Because no such paths are ever executed during the pre-2000 run, the path-spectrum-comparison technique would detect the fact that the program performed a new sort of computation during the post-2015 run. This example shows that, in general, path-spectrum comparison is able to distinguish more behavioral differences than either nodespectrum comparison or edge-spectrum comparison.

What is the significance of this for the Y2K problem, in general? For node-spectrum comparison and edge-spectrum comparison to detect behavioral differences between execution runs on pre-2000 data and post-2000 data, the post-2000 run either has to exercise a completely new part of the program, or completely fail to exercise some part of the program that was exercised during the pre-2000 run. In contrast, with the path-spectrum-comparison technique, it is possible to detect behavioral differences even if exactly the same nodes and edges are exercised during the two runs (as long as different paths are exercised). Execution of the same nodes and edges can give rise to different sets of paths if the *correlations between branches* are different in the different runs. Consequently, of the three techniques, the path-spectrum-comparison technique provides the highest-fidelity test for identifying date-dependent computations.²

4. Efficient Path Profiling

The path-spectrum-comparison technique is not tied to any particular path-profiling method. Furthermore, there are a wide variety of options in how one performs the instrumentation required to gather information about what paths execute. Instrumentation can be performed at any one of a number of levels:

- At the source-code level, as a source-to-source transformation.
- As part of compilation, by extending a compiler to use its intermediate representations for the purpose of determining where to introduce instrumentation instructions.
- As an object-code-level transformation, by modifying object-code files (such as UNIX ".o" files).
- As a post-loader transformation, by modifying executable files (such as UNIX "a.out" files) [10,19,11].

One could even use different instrumentation methods on different parts of the system.

Although any method for generating path profiles could be used, it is only recently that methods have been devised for obtaining path profiles with acceptable overheads [4,2]. In particular, Ball and Larus report that execution-time overheads on the order of only 30-40% can be achieved with their method for collecting path profiles [4]. Their work relies on a particular method for numbering the paths in the program, the main points of which are described in Section 4.1. When the paths in path profiles are reported using this numbering scheme, an alternative technique for interpreting path spectra can be used to identify the shortest prefix of a path in *new_spectrum* that is not a prefix of any executed path in *old_spectrum* (or vice versa). This is described in Section 4.2.

4.1. The Ball-Larus Scheme for Numbering Paths

The Ball-Larus path-numbering scheme applies to an acyclic control-flow graph with a unique source node *Start* and a sink node *Exit*. Control-flow graphs that contain cycles are modified by a preprocessing step to turn them into acyclic graphs:

Every cycle must contain one backedge, which can be identified using depth-first search. For each backedge $w \rightarrow v$, add edges *Start* $\rightarrow v$ and $w \rightarrow Exit$ to the graph. Then remove all of the backedges from the graph.

The resulting graph is acyclic. In terms of the ultimate effect of this transformation on profiling, the result is that we go from having an infinite number of unbounded-length paths in the control-flow graph to having a finite number of bounded-length paths. A path p in the original graph that proceeds several times around a loop will, in the profile, contribute "execution counts" to several smaller acyclic paths whose concatenation makes up p. In particular, the paths from *Start* to *Exit* in the modified graph correspond to acyclic paths in the original graph

²Path-spectrum comparison subsumes node-spectrum comparison and edge-spectrum comparison in the sense that all behavioral differences identified by node-spectrum comparison and edge-spectrum comparison on will also be identified by path-spectrum comparison, but not vice versa. Path-spectrum comparison subsumes node-spectrum comparison and edge-spectrum comparison in a second sense, as well. Node profiling and edge profiling can be considered to be degenerate cases of path profiling: edge profiling is the case where the paths tabulated are all of length 1; node profiling is the case where the paths tabulated are all of length 0.

(where following the edge $Start \rightarrow v$ that was added to the modified graph corresponds to following backedge $w \rightarrow v$ in the original graph and beginning a new path at v, and following the edge $w \rightarrow Exit$ that was added to the modified graph corresponds to ending the path in the original graph at w).

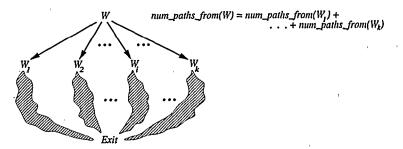
In the discussion below, when we refer to the "control-flow graph", we mean the transformed (*i.e.*, acyclic) version of the graph.

The Ball-Larus numbering scheme labels the control-flow graph with two quantities:

- (1) Each node V in the control-flow graph is labeled with a value, num_paths_from (V), which indicates the number of paths from V to the control-flow graph's *Exit* node.
- (2) Each edge in the control-flow graph is labeled with a value derived from the num_paths_from quantities.

For expository convenience, we will describe these two aspects of the numbering scheme as if they are generated during two separate passes over the graph. In practice, the two labeling passes can be combined into a single pass.

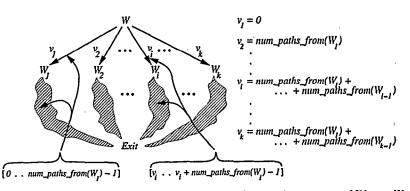
In the first labeling pass, nodes are considered in reverse topological order. The base case involves the *Exit* node: It is labeled with 1, which accounts for the path of length 0 from *Exit* to itself. In general, a node W is labeled only after all of its successors W_1, W_2, \dots, W_k are labeled. When W is considered, *num_paths_from*(W) is set to the value *num_paths_from*(W_1) + \dots + *num_paths_from*(W_k), as indicated in the diagram below:



The goal of the second labeling pass is to arrive at a numbering scheme for which, for every path from *Start* to *Exit*, the sum of the edge labels along the path corresponds to a *unique* number in the range $[0 ... num_paths_from(Start) - 1]$. That is, we want the following properties to hold:

- (1) Every path from *Start* to *Exit* is to correspond to a number in the range $[0, num paths_from(Start) 1]$.
- (2) Every number in the range [0.. num_paths_from (Start) 1] is to correspond to some path from Start to Exit.

Again, the graph is considered in reverse topological order. The general situation is shown below:



At this stage, we may assume that all edges along paths from each successor of W, say W_i , to

Exit have been labeled with values so that the sum of the edge labels along each path corresponds to a unique number in the range $[0..num_paths_from(W_i) - 1]$. Therefore, our goal is to attach a number v_i on edge $W \to W_i$ that, when added to numbers in the range $[0..num_paths_from(W_i) - 1]$, distinguishes the paths of the form $W \to W_i \to \cdots \to Exit$ from all paths from W to *Exit* that begin with a different edge out of W.

This goal can be achieved by generating numbers v_1, v_2, \dots, v_k in the manner indicated in the above diagram: The number v_i is set to the sum of the number of paths to *Exit* from all successors of W that are to the left of W_i :

$$v_i = \sum_{j=1}^{i-1} num_paths_from(W_j).$$

This "reserves" the range $[v_i ... v_i + num_paths_from(W_i) - 1]$ for the paths of the form $W \to W_i \to \cdots \to Exit$. The sum of the edge labels along each path from W to Exit that begins with an edge $W \to W_i$, where j < i, will be a number strictly less than v_i . The sum of the edge labels along each path from W to Exit that begins with an edge $W \to W_i$, where m > i, will be a number strictly greater than $v_i + num_paths_from(W_i) - 1$.

Example. Returning to the example used in Section 3, Figure 2 shows how the control-flow graph of the program fragment that reads and processes data from a database of customer information would be annotated. Each box is annotated with the number of paths from that node to the final node of the fragment; each edge is annotated with the number that would be assigned by the edge-numbering scheme described above.

Note that the sum of the edge labels along each path from the beginning to the end of the graph falls in the range [0..7], and that each number in the range [0..7] corresponds to exactly one such path. \Box

The final step is to instrument the program, which involves introducing a counter variable and appropriate increment statements to accumulate the sum of the edge labels as the program executes along a path.

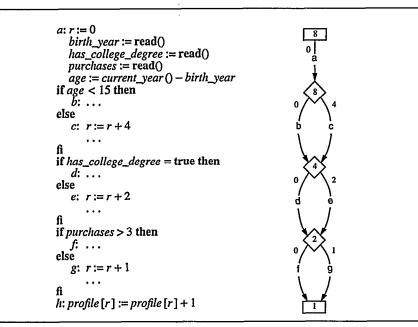
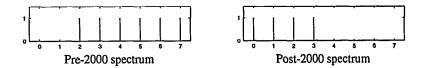


Figure 2. The instrumented version of the program fragment that reads and processes data from a database of customer information, and the program's annotated control-flow graph.

Example. The instrumented version of the program's source code is shown on the left in Figure 2. Statements that increment counter r have been introduced so that at the end of the fragment its value indicates which path through the fragment was executed. This value is then used to increment the appropriate element of array *profile*, which maintains the frequency distribution of paths executed. (Alternatively, *profile* could maintain just a Boolean indicator of whether the path is ever executed.) \Box

Several additional techniques are employed to reduce the runtime overheads incurred. These exploit the fact that there is actually a certain amount of flexibility in the placement of the increment statements [3,4].

Profiles obtained from the instrumented program can be displayed in the fashion shown below, where paths are arranged on the x-axis according to the path number, and the y-axis is used to indicate either the execution frequency or just a Boolean indicator of whether the path was executed at all. The spectra discussed in Section 3 would be displayed as follows:

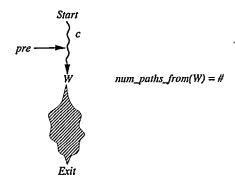


4.2. An Alternative Technique for Identifying Problematic Path Prefixes

a

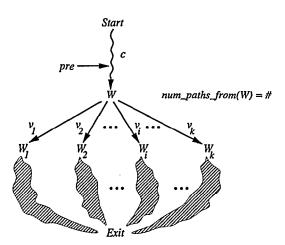
Suppose that p is a path in new_spectrum that does not occur in old_spectrum. This section describes how to exploit the Ball-Larus path-numbering scheme for the purpose of finding the shortest prefix of p that is not a prefix of any executed path in old_spectrum. (If p is a path in old_spectrum that does not occur in new_spectrum, then flip the roles of old_spectrum, and new_spectrum in what follows.) Instead of using a trie structure on old_spectrum, an index structure that supports range queries is built on old_spectrum, and a sequence of queries is used to determine whether certain ranges are empty or not. Let IsRangeEmpty (S,a,b) be an operation that returns true if S does not contain any values in the range [a ... b], inclusive. (Standard data structures can be used to implement IsRangeEmpty (S,a,b) efficiently, *i.e.*, in time logarithmic in the size of S. For instance, see [16], pp. 373-374.)

Now consider a path from *Start* to *Exit* that has prefix *pre*, where *pre* ends at node *W*, and suppose that the sum of the labels on the edges of *pre* is *c*, as shown below:



All such paths have numbers in the range $[c ... c + num_paths_from(W) - 1]$, and there are precisely $num_paths_from(W)$ such paths. Consequently, by the unique-numbering property of paths from *Start* to *Exit*, all paths from *Start* to *Exit* with numbers in the range $[c ... c + num_paths_from(W) - 1]$ have prefix pre.

The search for the shortest prefix of p that is not a prefix of any executed path in old_spectrum is carried out as follows. As above, suppose that p is a path from Start to Exit that has prefix pre, where pre ends at node W, and that the sum of the labels on the edges of pre is c. Suppose further that we have already searched from Start to node W and have not yet found the edge that distinguishes p from the paths of old_spectrum:



(When the search is initiated, W = Start, pre is the empty path, and c = 0.)

Assume that path p continues from W along edge $W \to W_i$, which is labeled with the value v_i (*i.e.*, p has prefix pre $\parallel (W \to W_i)$, where " \parallel " denotes path concatenation). We need to know if any of the paths in old_spectrum also have prefix pre $\parallel (W \to W_i)$. Again, by the uniquenumbering property of paths from Start to Exit, the paths in the graph from Start to Exit that have prefix pre $\parallel (W \to W_i)$ are exactly the paths with numbers in the range $[c + v_i ... c + v_i + num_paths_from (W_i) - 1]$. Thus, to determine if any of the paths in old_spectrum have prefix pre $\parallel (W \to W_i)$, we need to perform the test

IsRangeEmpty (old_spectrum, $c + v_i$, $c + v_i + num_paths_from (W_i) - 1$).

If this test is true, then W is the branch statement at which p veers into "unknown territory" (along the edge $W \to W_i$). Otherwise, we continue the search at node W_i using the path prefix pre $||(W \to W_i)|$ and path-prefix value $c + v_i$.

The running time for this method of identifying the shortest prefix of a path in *new_spectrum* that does not occur in *old_spectrum* is not strictly comparable to the time used by the trie method discussed in Section 3. However, the asymptotic worst-case running time for building the range-query structure is better than the worst-case running time needed to build the trie, and the worst-case space usage of the range-query method is also better than the worst-case space usage of the trie method. For both methods, suppose that we are given an unsorted list of the paths executed in *old_spectrum*. Let |*old_spectrum* | denote the size of *old_spectrum* (*i.e.*, the number of paths in *old_spectrum*).

- The time required to build a trie structure for *old_spectrum* is proportional to the sum of the number of edges in the paths in *old_spectrum*. (Note that this is potentially much greater than |*old_spectrum*|, which is simply the number of paths in *old_spectrum*.) In the worst case, storing the trie could require space proportional to the sum of the number of edges in the paths in *old_spectrum*. The time needed to determine the shortest distinguishing prefix *pre* of a path *p* is proportional to the number of edges in the answer: |*pre*|.
- The time required to build a range-query structure for *old_spectrum* is proportional to $|old_spectrum | \cdot \log |old_spectrum |$, and the space needed to hold the range-query structure is proportional to $|old_spectrum |$. The time needed to determine the shortest distinguishing prefix *pre* of a path *p* is proportional to $|pre| \cdot \log |old_spectrum |$.

5. Implementation and Preliminary Results

We built a prototype system, called DYNADIFF, that implements the path-spectrum-comparison technique, and carried out several preliminary experiments with it. DYNADIFF runs under Solaris on Sun SPARCstations. It uses Tcl/Tk to implement a graphical user interface, and Larus's implementation of the Ball-Larus path-profiling algorithm as the underlying machinery for generating path spectra. The path profiler instruments executable files, so programs can be

443

written in any language (as long as the compiler for the language obeys certain calling conventions) or even in a mixture of languages.

The goal of DYNADIFF's user interface is to allow one to collect up, and perform difference operations on, collections of path profiles. The DYNADIFF user can display path profiles as spectra (as shown in Section 4.1 and Figure 4). (At present, we are not using the thresholding technique described in Section 3.1, and the system treats each path profile as merely a set of paths; that is, the frequency counts of the number of times each path executed is ignored. Thus, an executed path in a spectrum is displayed as a stick of height 1.) Spectra have links back to the source code: Clicking on the stick that represents a path brings up an emacs window with the elements of the path displayed in a special color.

DYNADIFF is organized around the notions of profiles and workspaces: Collections of profiles can be selected and placed in named workspaces. Because we are interested in pathspectrum differences, when path profiles from a workspace are displayed as spectra, each spectrum shows only paths that were executed in at least one of the profiles of the workspace but not in all of the profiles.

As part of calling up spectrum differences, the user forms sub-partitions of the profiles in a workspace. The profiles in a workspace are partitioned into three groups, which we will call A, B, and Other. (That is, A, B, and Other are each sets of profiles.) Spectrum differences are displayed by showing path sticks for paths that are executed by all profiles in A, but not by some profile in B, and vice versa. Clicking on one of the path sticks brings up an emacs window with the statements of the last edge of the shortest distinguishing prefix of the path displayed in one special color, the rest of the shortest distinguishing prefix displayed in a second special color, and the rest of the elements of the path displayed in a third special color.

```
cal(m, y, p, w)
char *p;
   register d, i;
   register char *s:
   int foo = 0;
   s = p;
   d = jan1(y);
   mon[2] = 29:
   mon[9] = 30;
   switch((jan1(y+1)+7-d)%7) {
      case 1: /* non-leap year */
         mon[2] = 28;
         break;
               /* 1752 */
      default:
         mon[9] = 19;
         break;
               /* leap year */
      case 2:
         foo = foo + \hat{1}; /* Statement added so that something in the leap-year case */
                          /* could be highlighted */
         break;
   for(i=1; i<m; i++)
      d += mon[i];
   d %= 7;
   s += 3*d;
```

ł

Figure 3. The code displayed in Times-BoldItalic, Helvetica-Bold, and Times-Bold indicates a path that was executed during a run with input "cal 2 1992", but not during a run with input "cal 2 1997". The code shown in Times-BoldItalic and Helvetica-Bold indicates the shortest prefix of the path that distinguishes it from all paths of the "cal 2 1997" run. The code shown in Helvetica-Bold indicates the last edge of the shortest distinguishing prefix (i.e., switch((ian1(y+1)+7-d)%7) \rightarrow foo = foo + 1;).

One experiment that we carried out with DYNADIFF was aimed at testing the ability of pathspectrum comparison to identify leap-year calculations. This experiment involved the UNIX cal utility, which, given a month and a year as input, prints the calendar for that month. The cal program does not actually have a leap-year problem: It calculates correctly that the year 2000 is a leap year. However, because our goal was merely to determine whether path-spectrum comparison would be able to identify leap-year calculations, this did not matter---we tested the method's sensitivity to leap-year calculations by comparing spectra from leap years and nonleap years. Path spectra obtained from runs that we expected would involve leap-year calculations (e.g., from inputs like "cal 2 1992", "cal 2 1996", etc.) were compared against spectra obtained from runs that we expected not to involve leap-year calculations (e.g., "cal 2 1997", "cal 2 1998", etc.).

For example, in a trial with workspace-partition A consisting of the profile from a run with input "cal 2 1992" and B consisting of the profile from a run with input "cal 2 1997", there was

- One path that was executed during the run with input "cal 2 1992", but not during the run with input "cal 2 1997".
- One path that was executed during the run with input "cal 2 1997", but not during the run with input "cal 2 1992".

Figure 3 shows the path that was executed during the run with input "cal 2 1992", but not during the run with input "cal 2 1997", as well as the shortest prefix of the path that distinguishes it from all paths of the "cal 2 1997" run. To understand the code shown in Figure 3, it helps to know that the routine "jan1" receives a year value as its parameter, and returns a number in the range [0..6] that represents the day of the week on which January 1 falls that year. The values 0 through 6 correspond to Sunday through Saturday, respectively. The switch statement chooses one of three cases, depending on the difference (in terms of number of days of the week) between jan1(y) and jan1(y+1). The switch value is 1 in the case of an ordinary, non-leap year; 2 in the case of a leap year; and 5, represented by the default case, in 1752, the year that England and the Colonies shifted from the Julian to the Gregorian calendar. The default case is used to make a minor adjustment to one of the program's internal tables, which has an effect elsewhere on how the calendar for September 1752 is created.

Figure 3 also illustrates a small glitch due to the fact that the path profiler we used instruments executable files. The program shown in Figure 3 has an additional statement, "foo = foo + 1;" that we added in "case 2" of the switch statement. With the original program, in which "case 2" was empty, we were initially confused by the path that DYNADIFF highlighted. No part of "case 2" was highlighted, and we did not at first recognize that the path actually did go into that branch of the switch statement. The reason for this was that the current version of DYNADIFF uses information generated by the compiler to map from addresses in executable files to lines in the source code. Our confusion was caused by the fact that the compiler had not generated any instructions for the empty case, and so DYNADIFF did not have the information it needed to highlight "case 2". In Figure 3, the statement "foo = foo + 1;" was added so that something existed in the body of "case 2" that could be highlighted. (If DYNADIFF were to perform path profiling via source-code instrumentation, it would not have this problem.)

A second experiment that we carried out with DYNADIFF was aimed at testing the ability of path-spectrum comparison to identify date-rollover problems. The test involved a version of *ncfip*, a file-transfer utility. As in the first experiment, the standard version of the program does not, in fact, have a Y2K problem—so we introduced one, by arranging for all year values that the program manipulates to be in the range [00..99]! The results are presented in Figure 4, which shows the path spectra obtained from six runs of the date-sensitive version of the program. The six runs processed input data associated with different years. Note how the path spectra change as we cross the year 2000 boundary, but are almost completely stable on either side of it.

Similar results were obtained in two other experiments that we carried out: As we would expect, the path spectra for the UNIX cal^3 and rcs utilities change as we cross the transition point when the UNIX *time* function overflows (*i.e.*, 03:14:08 UTC, Tuesday, January 19, 2038).

³When *cal* is invoked with no arguments, it prints the calendar of the current month. The current month is determined via a call on the UNIX *time* function. Just after *time* overflows, *cal* prints the calendar for December 1901.

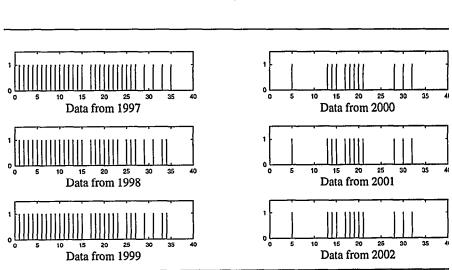


Figure 4. Path spectra from six runs of a date-sensitive version of ncftp.

6. Other Applications in Software Maintenance

The path-spectrum-comparison technique is actually applicable to a much wider range of prol lems that arise in software maintenance than just the Y2K problem. A number of other ways enlist path-spectrum comparison in the cause of providing better help for software-maintenance problems are described below.

Testing

The application of path-spectrum comparison to the Y2K problem involves comparing path spectra from different execution runs. The principle is that "information about possible data dependent computations can be obtained by comparing path spectra from execution runs c pre-2000 data and post-2000 data". This is essentially a testing strategy, although one of novel kind. The Y2K problem is also just one example of a problem to which this kind of tes ing strategy can be applied.

In broadest terms, the general principle can be stated as follows:

A path spectrum is a finite, easily obtainable characterization of a program's execution on a dataset, and provides a behavior signature for a run of the program. When different runs of a program produce different path spectra, the spectral differences can be used to identify paths in the program along which control diverges in the two runs. By choosing input datasets to hold all factors constant except one, any such divergence can be attributed to this factor. The point of divergence itself may not be the cause of the underlying problem, but provides a starting place for a programmer to begin his exploration.

This principle offers new perspectives on testing, on the task of creating test data, and on what tools can be created to support program testing. This approach to testing is a new variant of white-box testing, which we propose to call "1/

This approach to testing is a new variant of white-box testing, which we propose to call "I/ testing", for "Input/Behavior" testing, by analogy with I/O testing. In contrast to I/O testin I/B testing can reveal possible problems—by finding path-spectrum differences—even whe the output of an execution run is correct.

The effectiveness of path-spectrum comparison for uncovering errors depends on how goc the two input datasets are at eliciting different behaviors during the different runs. For instanc the results in the Y2K problem depend on how well the input data stimulates differe behaviors during the pre-2000 and post-2000 runs. This raises a number of questions. Two them—analogs of well-known issues that arise with conventional testing methods, and left opt here for future research—are: "How does one design pairs of input sets that are likely to caus errors to be revealed via spectral differences?" and "How does one evaluate the quality of suite of input-set pairs?"

446

Testing is a huge problem for software developers, and will be with us long past the year 2000. We believe that the path-spectrum-comparison technique holds the promise of providing a useful adjunct to conventional methods for testing whether programs are functioning properly (and debugging them when they are malfunctioning).

Systems that Warn of Possible Errors Within Themselves

As described thus far, the spectra that are compared come from different runs of a program. However, the underlying principle is simply that "information about possible execution problems can be obtained by comparing two spectra". The spectra do not necessarily have to be from different runs of the program. All we care about is that there are two spectra to be compared (and that the spectra provide some sort of behavior signature). The spectra could be obtained from two or more runs (as in the application of the technique to the Y2K problem); however, there are situations in which it would be meaningful to compare spectra obtained during a single run.

Two situations in which this would be useful are: (i) when a system is being tested, and (ii) in a system that warns of possible errors within itself. In both cases, the idea is to have the system compare each path executed by the program with the paths executed so far. When a new path is discovered (*i.e.*, when the path is executed for the first time) the program would signal that a possibly erroneous computation has just occurred—*i.e.*, to warn the user or system tester that the program has just gone down a possibly bad path. (The system could issue the warning directly to the user, to a dialog box, to the console window, or to a log file.)

Such information (e.g., perhaps the last few such paths reported) could provide important clues that would help in tracking down a bug once a symptom comes to the attention of the user. Of course, one would want to wait until the program had run for a while before starting to issue such warnings, but after a break-in or warm-up period it would begin to be useful to gather such information.

Testing Which Parts of a System are Affected by a Modification

Another variation on path-spectrum comparison could be used to support the testing of bug fixes and other small changes to a system. The goal here would be to understand whether the only behavioral changes introduced by the modification were to the intended parts of the system. The idea is to use path-spectrum comparison as a heuristic method for understanding the magnitude of behavioral changes between two versions of a program.

In this context, the comparison that needs to be carried out is somewhat different from what has been discussed earlier: Instead of comparing spectra from two runs of the *same* program on *different* data, one would compare spectra from two runs of a (slightly) *different* program on the *same* data. As before, the premise that "states are similar if they proceed down the same path" provides the justification for why it makes sense to be comparing path spectra (even though they now come from execution runs of *different* programs).

Of course, one expects there to be differences between the two spectra obtained from the two versions of the program. For example, one would expect to see differences on the input that elicits the bug in the original program. The purpose of comparing the path spectra would be to obtain information about the extent of actual changes in behavior. One wants to make sure that a small change in the program text does not lead to radical changes in the behavior. The behavior of most of the unmodified parts of the system should be unaffected by a modification. The programmer can use the information obtained from path-spectrum comparison to develop an understanding of the actual magnitude of behavioral differences that a bug fix introduces.

In order to carry out comparisons between paths from two different programs, a concordance between paths in the old program and paths in the new program would be needed. The instrumentation strategy used affects how difficult it is to provide such a concordance: It would not be too hard to establish a correspondence between paths in the old and new programs when source-code instrumentation is used, but would be much more difficult when instrumentation is carried out on object-code files or executable files.

Testing for Inconsistent Data

Another potential application of path-spectrum comparison is to the "data hygiene" problem. The goal here is to identify data in a database or file that is contaminated, or inconsistent with the assumptions about the data that the program relies on. Our hypothesis is that some contaminated data items will cause the program to take unusual paths through the code (but ones the do not actually crash the system). Presumably the percentage of contaminated data is low; thue the idea behind using path-spectrum comparison is to use information about infrequently executed paths to identify possibly contaminated data in the database. Any peculiar paths (*i.e.* paths with count 1 or low relative frequency in the path spectrum) when the program is rule against the database would be taken as a signal that the program was processing possibly contaminated data. To actually identify the contaminated data, one would need the instrument program to gather some additional information in order to link the low-frequency paths back t the inputs that were most recently read in at the times the path was executed.

7. Related Work

This paper has described new techniques to help with testing and debugging, using informatio obtained from path profiling. Our work is based on the idea of comparing path spectra from different runs of the program to identify paths in the program along which control diverges is the different runs. The path-spectrum-comparison technique is a completely different way or using path profiling in the context of program testing from another use that has been propose in the past, namely as a criterion for evaluating the coverage of a test suite [21,13,7,15]. The question of whether there is any hope of using the path-coverage criterion in practice has ofte been raised. The published results of Ball and Larus suggest that the answer to this question "no". They report that some of the SPEC benchmarks had approximately $10^9 - 10^{11}$ paths, or which only 10^4 were ever executed on a given run [4]. Although not all of the possible path are necessarily feasible, it could be necessary to run $10^5 - 10^7$ tests (and probably far more) t achieve a high degree of coverage.

Because our goal is different—our aim is to use spectral differences to identify paths in the program that represent changed behavior in the different runs—our use of path profiling to sup port program testing does not run afoul of the "high-number-of-paths/low-coverage-per-run issue. This is not to imply that our use of path profiling does not come equipped with its ow set of problems. On the contrary: The effectiveness of the path-spectrum comparison for tes ing depends on how good two test sets are at eliciting different behaviors during execution, an the question of how one designs pairs of input sets that are likely to cause errors to be revealc has been left open for future research.

The Docket project has explored ways to use information obtained from testing and dynami analysis, including information about paths traversed during execution, in tools to support program comprehension [5]. One application of the Docket toolset addressed the problem c extracting "business rules" from programs [17]—*i.e.*, high-level requirements on how input data is to be processed, expressed in terms of the application domain (*e.g.*, "to be billed aftic delivery the customer must have a credit rating of at least satisfactory, otherwise, the customer must pay on delivery" [18]). Information about an input/output value pair, the types of th input and output values, and the path through the program that was executed is used to generat several candidate assertions (*viz.* possible "business rules") that characterize the I/O transformation.

There is a distant relationship between some of the techniques proposed in Section 6 an previous work on testing and debugging:

- Relative debugging allows programmers to compare the execution behaviors of multipl instances of the same program [1]. The setting for relative debugging is the porting of cod (usually Fortran) from one platform (hardware/OS) to another. Because of differences i hardware and/or numerical libraries, the same program may exhibit different behaviors o different platforms. With relative debugging, the programmer places assertions in th source code, which are then checked against one another as the two programs execute i parallel on the different platforms. The debugger takes care of the details of insertin breakpoints and comparing data structures across the two executions. When a substantia difference in behavior is found (*i.e.*, an assertion is violated), the programmer is notifiec Relative debugging also supports runtime comparison of a modified program to an olde reference program.
- Dependences between tests and program entities have been used to implement selectiv regression testing in the TestTube system [6]. In this case, there are two different version of a program, and dependence information gathered from previous tests is used to deter mine whether a test needs to be rerun on the new version.

Acknowledgements

We are grateful for the helpful comments of K. Baxter, B. Carlson, J. Field, S. Horwitz, T. Taft, and D. Weise.

References

- Abramson, D., Foster, I., Michalakes, J., and Sosic, R., "Relative debugging: A new methodology for debugging scientific applications," *Commun. of the ACM* 39(11) pp. 68-77 (Nov. 1996).
- 2. Bala, V., "Low overhead path profiling," Tech. Rep., Hewlett-Packard Labs (1996).
- Ball, T., "Efficiently counting program events with support for on-line queries," ACM Trans. Program. Lang. Syst. 16(5) pp. 1399-1410 (Sept. 1994).
- 4. Ball, T. and Larus, J., "Efficient path profiling," in Proc. of MICRO-29, (Dec. 1996).
- Benedusi, P., Benvenuto, V., and Tomacelli, L., "The role of testing and dynamic analysis in program comprehension supports," pp. 149-158 in Proc. of the Second IEEE Workshop on Program Comprehension, (July 8-9, 1993, Capri, Italy), ed. B. Fadini and V. Rajlich, IEEE Comp. Soc. Press, Wash., DC (July 1993).
- Chen, Y.-F., Rosenblum, D.S., and Vo, K.-P., "TestTube: A system for selective regression testing," in Proc. of the Sixteenth Int. Conf. on Softw. Eng., (May 16-21, 1994, Sorrento, Italy), IEEE Comp. Soc. Press, Wash., DC (1994).
- Clarke, L.A., Podgurski, A., Richardson, D.J., and Zeil, S.J., "A comparison of data flow path selection criteria," pp. 244-251 in *Proc. of the Eighth Int. Conf. on Softw. Eng.*, IEEE Comp. Soc. Press, Wash., DC (1985).
- 8. Gartner Group, Year 2000 Problem Gains National Attention, Gartner Group, Stamford, CT (April 1996), (See URL http://www.gartner.com/aboutgg/pressrel/pry2000.html.)
- Horwitz, S., Reps, T., and Binkley, D., "Interprocedural slicing using dependence graphs," ACM Trans. Program. Lang. Syst. 12(1) pp. 26-60 (Jan. 1990).
- 10. Johnson, S.C., "Postloading for fun and profit," pp. 325-330 in Proc. of the Winter 1990 USENIX Conf., (Jan. 1990).
- Larus, J.R. and Schnarr, E., "EEL: Machine-independent executable editing," Proc. of the ACM SIG-PLAN 95 Conf. on Programming Language Design and Implementation, (La Jolla, CA, June 18-21, 1995), ACM SIGPLAN Notices 30(6) pp. 291-300 (June 1995).
- Ottenstein, K.J. and Ottenstein, L.M., "The program dependence graph in a software development environment," Proc. of the ACM SIGSOFT/SIGPLAN Softw. Eng. Symp. on Practical Software Development Environments, (Pittsburgh, PA, Apr. 23-25, 1984), ACM SIGPLAN Notices 19(5) pp. 177-184 (May 1984).
- Rapps, S. and Weyuker, E.J., "Selecting software test data using data flow information," *IEEE Trans.* on Softw. Eng. SE-11(4) pp. 367-375 (Apr. 1985).
- Reps, T., Horwitz, S., Sagiv, M., and Rosay, G., "Speeding up slicing," SIGSOFT 94: Proc. of the Second ACM SIGSOFT Symp. on the Found. of Softw. Eng., (New Orleans, LA, Dec. 7-9, 1994), ACM SIGSOFT Softw. Eng. Notes 19(5) pp. 11-20 (Dec. 1994).
- 15. Roper, M., Software Testing, McGraw-Hill, New York, NY (1994).
- 16. Sedgewick, R., Algorithms, Addison-Wesley, Reading, MA (1983).
- Sneed, H.M. and Ritsch, H., "Reverse engineering programs via dynamic analysis," pp. 192-201 in Proc. of the IEEE Working Conf. on Reverse Engineering, (May 21-23, 1993, Baltimore, MD), IEEE Comp, Soc. Press, Wash., DC (May 1993).
- Sneed, H.M. and Erdos, K., "Extracting business rules from source code," pp. 240-247 in Proc. of the Fourth IEEE Workshop on Program Comprehension, (Mar. 29-31, 1996, Berlin, Germany), ed. V. Rajlich, A. Cimitile, and H.A. Mueller, IEEE Comp. Soc. Press, Wash., DC (Mar. 1996).
- Srivastava, A. and Eustace, A., "ATOM: A system for building customized program analysis tools," Proc. of the ACM SIGPLAN 94 Conf. on Programming Language Design and Implementation, (Orlando, FL, June 22-24, 1994), ACM SIGPLAN Notices 29(6) pp. 196-205 (June 1994).
- 20. Weiser, M., "Program slicing," IEEE Trans. on Softw. Eng. SE-10(4) pp. 352-357 (July 1984).
- Woodward, M.R., Hedley, D., and Hennell, M.A., "Experience with path analysis and testing of programs," IEEE Trans. on Softw. Eng. SE-6(3) pp. 278-286 (May 1980).

449