Building Java Programs

Inheritance and Polymorphism

Mercutio, do you have a minute?

Just a second, Will. I'm refactoring some of my code.

What does that mean?

It means I'm rewriting it the way it should have been written in the first place, but it sounds cooler.



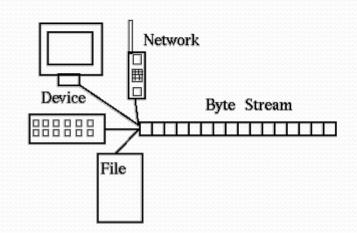






Input and output streams

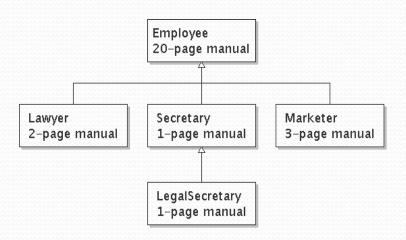
- stream: an abstraction of a source or target of data
 - 8-bit bytes flow to (output) and from (input) streams
- can represent many data sources:
 - files on hard disk
 - another computer on network
 - web page
 - input device (keyboard, mouse, etc.)



- represented by java.io classes
 - InputStream
 - OutputStream

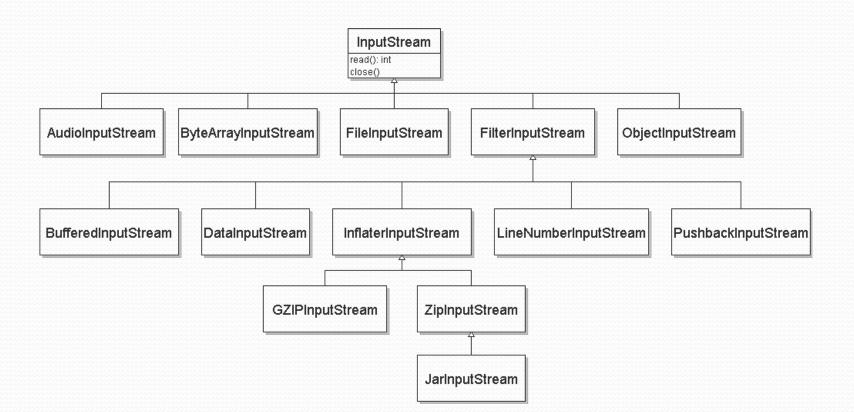
Recall: inheritance

- inheritance: Forming new classes based on existing ones.
 - a way to share/reuse code between two or more classes
 - superclass: Parent class being extended.
 - subclass: Child class that inherits behavior from superclass.
 - gets a copy of every field and method from superclass
 - is-a relationship: Each object of the subclass also "is a(n)" object of the superclass and can be treated as one.



Streams and inheritance

- input streams extend common superclass InputStream; output streams extend common superclass OutputStream
 - guarantees that all sources of data have the same methods
 - provides minimal ability to read/write one byte at a time



Inheritance syntax

```
public class name extends superclass {
public class Lawyer extends Employee {
    ...
}
```

 override: To replace a superclass's method by writing a new version of that method in a subclass.

```
public class Lawyer extends Employee {
    // overrides getSalary method in Employee class;
    // give Lawyers a $5K raise
    public double getSalary() {
        return 55000.00;
    }
}
```

super keyword

Subclasses can call inherited behavior with super

```
super.method(parameters)
super (parameters);
public class Lawyer extends Employee {
    public Lawyer(int years) {
        super(years); // calls Employee constructor
    // give Lawyers a $5K raise
    public double getSalary() {
        double baseSalary = super.getSalary();
        return baseSalary + 5000.00;
```

Lawyers now always make \$5K more than Employees.

I/O and exceptions

- exception: An object representing an error.
 - checked exception: One that must be handled for the program to compile.



- Many I/O tasks throw exceptions.
 - Why?
- When you perform I/O, you must either:
 - also throw that exception yourself
 - catch (handle) the exception

Throwing an exception

```
public type name(params) throws type {
```

- throws clause: Keywords on a method's header that state that it may generate an exception.
 - Example:

"I hereby announce that this method might throw an exception, and I accept the consequences if it happens."

Catching an exception

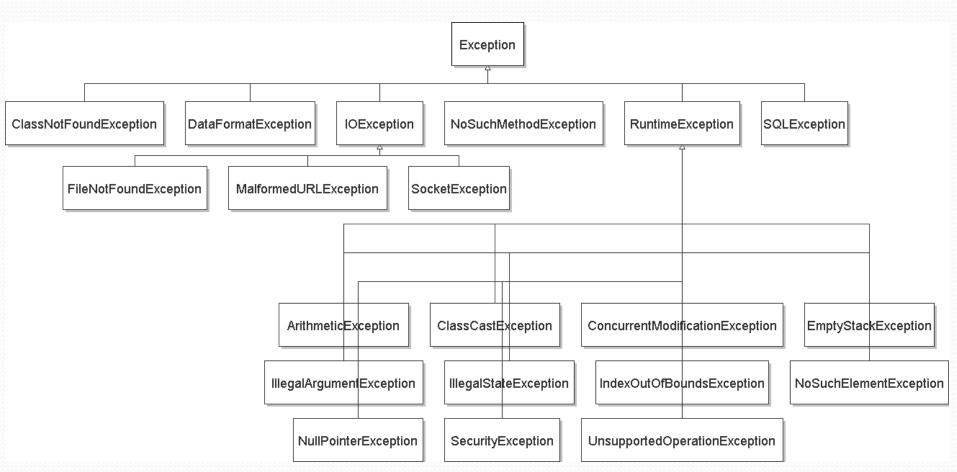
```
try {
    statement(s);
} catch (type name) {
    code to handle the exception
}
```

 The try code executes. If the given exception occurs, the try block stops running; it jumps to the catch block and runs that.

```
try {
    Scanner in = new Scanner(new File(filename));
    System.out.println(input.nextLine());
} catch (FileNotFoundException e) {
    System.out.println("File was not found.");
}
```

Exception inheritance

Exceptions extend from a common superclass Exception



Dealing with an exception

• All exception objects have these methods:

Method	Description	
public String getMessage ()	text describing the error	
<pre>public String toString()</pre>	a stack trace of the line numbers where error occurred	
<pre>getCause(), getStackTrace(), printStackTrace()</pre>	other methods	

- Some reasonable ways to handle an exception:
 - try again; re-prompt user; print a nice error message; quit the program; do nothing (!)

Inheritance and exceptions

You can catch a general exception to handle any subclass:

```
try {
    Scanner input = new Scanner(new File("foo"));
    System.out.println(input.nextLine());
} catch (Exception e) {
    System.out.println("File was not found.");
}
```

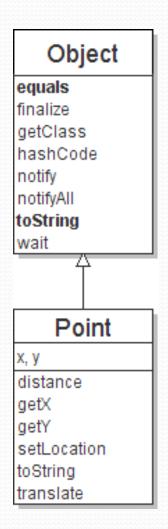
 Similarly, you can state that a method throws any exception:

```
public void foo() throws Exception { ...
```

Are there any disadvantages of doing so?

The class Object

- The class Object forms the root of the overall inheritance tree of all Java classes.
 - Every class is implicitly a subclass of Object
- The Object class defines several methods that become part of every class you write.
 For example:
 - public String toString()
 Returns a text representation of the object, usually so that it can be printed.



Object methods

method	description	
protected Object clone()	creates a copy of the object	
public boolean equals (Object o)	returns whether two objects have the same state	
protected void finalize ()	used for garbage collection	
<pre>public Class<?> getClass()</pre>	info about the object's type	
<pre>public int hashCode()</pre>	a code suitable for putting this object into a hash collection	
<pre>public String toString()</pre>	text representation of object	
<pre>public void notify() public void notifyAll() public void wait() public void wait()</pre>	methods related to concurrency and locking (take a data structures course!)	

Using the Object class

You can store any object in a variable of type Object.

```
Object o1 = new Point(5, -3);
Object o2 = "hello there";
```

You can write methods that accept an Object parameter.

```
public void checkNotNull(Object o) {
   if (o != null) {
      throw new IllegalArgumentException();
   }
```

You can make arrays or collections of Objects.

```
Object[] a = new Object[5];
a[0] = "hello";
a[1] = new Random();
List<Object> list = new ArrayList<Object>();
```

Recall: comparing objects

- The == operator does not work well with objects.
 - It compares references, not objects' state.
 - It produces true only when you compare an object to itself.

```
Point p1 = new Point(5, 3);
Point p2 = new Point(5, 3);
Point p3 = p2;

// p1 == p2 is false;
// p1 == p3 is false;
// p2 == p3 is true

p2

// p1.equals(p2)?
// p2.equals(p3)?

p3
x 5 y 3

...
```

Default equals method

• The Object class's equals implementation is very simple:

```
public class Object {
    ...
    public boolean equals(Object o) {
        return this == o;
    }
}
```

- However:
 - When we have used equals with various objects, it didn't behave like
 == . Why not? if (str1.equals(str2)) { ...
 - The <u>Java API documentation for equals</u> is elaborate. Why?

Implementing equals

```
public boolean equals(Object name) {
    statement(s) that return a boolean value;
}
```

- The parameter to equals must be of type Object.
- Having an Object parameter means any object can be passed.
 - If we don't know what type it is, how can we compare it?

Casting references

```
Object o1 = new Point(5, -3);
Object o2 = "hello there";

((Point) o1).translate(6, 2);  // ok
int len = ((String) o2).length(); // ok
Point p = (Point) o1;
int x = p.getX();  // ok
```

- Casting references is different than casting primitives.
 - Really casting an Object reference into a Point reference.
 - Doesn't actually change the object that is referred to.
 - Tells the compiler to assume that o1 refers to a Point object.

The instanceof keyword

```
if (variable instanceof type) {
    statement(s);
}
```

- Asks if a variable refers to an object of a given type.
 - Used as a boolean test.

```
String s = "hello";
Point p = new Point();
```

expression	result
s instanceof Point	false
s instanceof String	true
p instanceof Point	true
p instanceof String	false
p instanceof Object	true
s instanceof Object	true
null instanceof String	false
null instanceof Object	false

equals method for Points

```
// Returns whether o refers to a Point object with
// the same (x, y) coordinates as this Point.
public boolean equals(Object o) {
    if (o instanceof Point) {
        // o is a Point; cast and compare it
        Point other = (Point) o;
        return x == other.x && y == other.y;
    } else {
        // o is not a Point; cannot be equal
        return false;
```

More about equals

Equality is expected to be reflexive, symmetric, and transitive:

```
a.equals(a) is true for every object a
a.equals(b) ↔ b.equals(a)
(a.equals(b) && b.equals(c)) ↔ a.equals(c)
```

• No non-null object is equal to null:

```
a.equals (null) is false for every object a
```

Two sets are equal if they contain the same elements:

```
Set<String> set1 = new HashSet<String>();
Set<String> set2 = new TreeSet<String>();
for (String s : "hi how are you".split(" ")) {
    set1.add(s); set2.add(s);
}
System.out.println(set1.equals(set2)); // true
```

Polymorphism

Polymorphism

- polymorphism: Ability for the same code to be used with different types of objects and behave differently with each.
- A variable or parameter of type T can refer to any subclass of T.

```
Employee ed = new Lawyer();
Object otto = new Secretary();
```

- When a method is called on ed, it behaves as a Lawyer.
- You can call any Employee methods on ed.
 You can call any Object methods on otto.
 - You can *not* call any Lawyer-only methods on ed (e.g. sue).
 You can *not* call any Employee methods on otto (e.g. getHours).

Polymorphism examples

You can use the object's extra functionality by casting.

You can't cast an object into something that it is not.

```
Object otto = new Secretary();
System.out.println(otto.toString());  // ok
otto.getVacationDays();  // compiler error
((Employee) otto).getVacationDays();  // ok
((Lawyer) otto).sue();  // runtime error
```

"Polymorphism mystery"

Figure out the output from all methods of these classes:

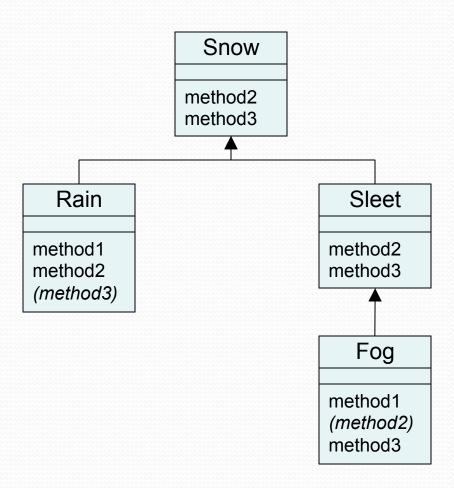
```
public class Snow {
    public void method2() {
        System.out.println("Snow 2");
    public void method3() {
        System.out.println("Snow 3");
public class Rain extends Snow {
    public void method1()
        System.out.println("Rain 1");
    public void method2() {
        System.out.println("Rain 2");
```

"Polymorphism mystery"

```
public class Sleet extends Snow {
    public void method2()
        System.out.println("Sleet 2");
        super.method2();
        method3();
    public void method3() {
        System.out.println("Sleet 3");
public class Fog extends Sleet {
    public void method1() {
        System.out.println("Fog 1");
    public void method3() {
        System.out.println("Fog 3");
```

Technique 1: diagram

Diagram the classes from top (superclass) to bottom.



Technique 2: table

method	Snow	Rain	Sleet	Fog
method1		Rain 1		Fog 1
method2	Snow 2	Rain 2	Sleet 2	Sleet 2
			Snow 2	Snow 2
			method3()	method3()
method3	Snow 3	Snow 3	Sleet 3	Fog 3

Italic - inherited behavior

Bold - dynamic method call

Mystery problem, no cast

- If the problem does not have any casting, then:
 - Look at the <u>variable</u>'s type.
 If that type does not have the method: ERROR.
 - 2. Execute the method, behaving like the <u>object</u>'s type. (The variable type no longer matters in this step.)

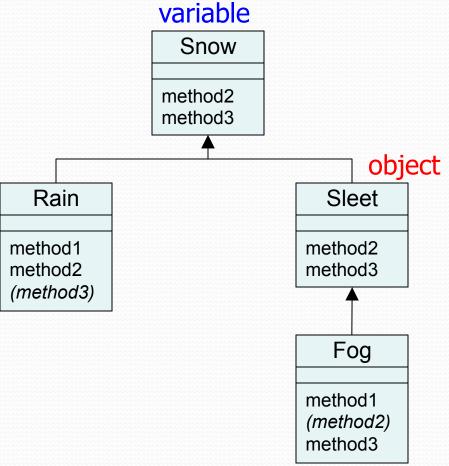
Example 1

• What is the output of the following call?

```
Snow var1 = new Sleet();
var1.method2();
```

Answer:

```
Sleet 2
Snow 2
Sleet 3
```



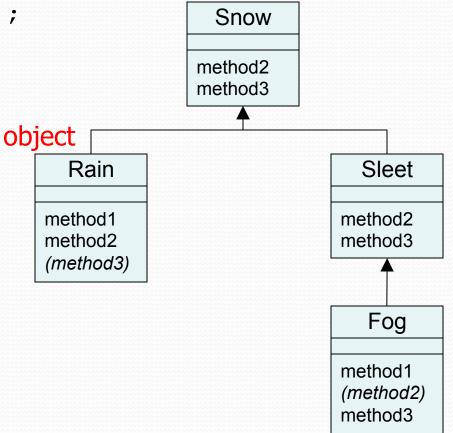
Example 2

• What is the output of the following call?

```
Snow var2 = new Rain();
var2.method1();
```

Answer:

ERROR (because Snow does not have a method1)



variable

Mystery problem with cast

```
Snow var2 = new Rain();
((Sleet) var2).method2(); // What's the output?
```

- If the problem does have a type cast, then:
 - Look at the <u>cast</u> type.
 If that type does not have the method: ERROR.
 - 2. Make sure the <u>object</u>'s type is the <u>cast</u> type or is a subclass of the cast type. If not: ERROR. (No sideways casts!)
 - 3. Execute the method, behaving like the <u>object</u>'s type. (The variable / cast types no longer matter in this step.)

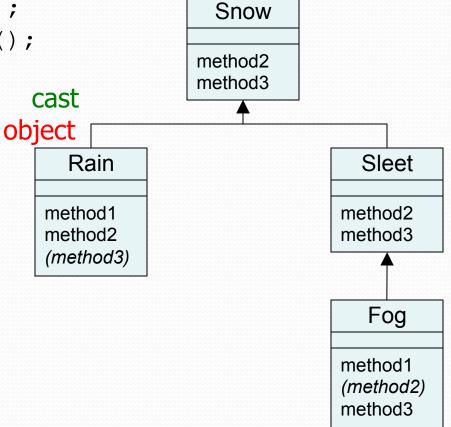
Example 3

• What is the output of the following call?

```
Snow var2 = new Rain();
((Rain) var2).method1();
```

Answer:

Rain 1



variable

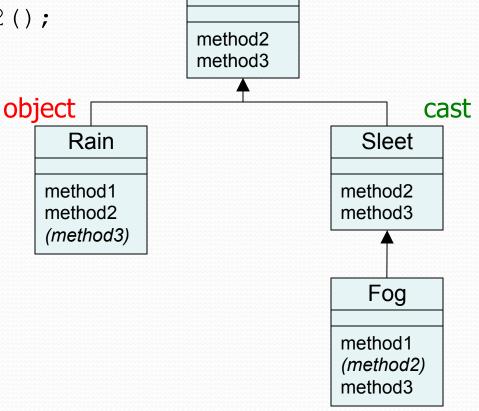
Example 4

• What is the output of the following call?

```
Snow var2 = new Rain();
((Sleet) var2).method2();
```

Answer:

ERROR
(because the object's type, Rain, cannot be cast into Sleet)



variable

Snow