
# CSE 142, Spring 2013

#### Building Java Programs Chapter 1 Lecture 1-1: Introduction; Basic Java Programs

#### reading: 1.1 - 1.3

Copyright 2010 by Pearson Education

# Welcome to CSE 142!



### Course Staff

- Allison Obourn (aeobourn@cs.Washington.edu)
- Pim Lustig (pl@cs.washington.edu )
  - Course registration, sections, etc.

#### • TAs

- Your primary point of contact
- Ask them about their experiences in CSE

# **Computer Science**

- CS is about PROCESS describing how to accomplish tasks
  - "efficiently implementing automated abstractions" (<u>Philip Guo</u>)
- Computers are a tool
  - Currently the best implementation platform
  - What kinds of problems can they solve?
  - How can they be made faster, cheaper, more efficient...?
- Science?
  - More like engineering, art, magic...
  - Hypothesis creation, testing, refinement important
- CS is still a young field finding itself

### Programming

- program: A set of instructions to be carried out by a computer.
- program execution: The act of carrying out the instructions contained in a program.



**programming language**: A systematic set of rules used to describe computations in a format that is editable by humans.

# Take this course if you...

- ... like solving tricky problems
- ... like building things
- ... (will) work with large data sets
- ... are curious about how Facebook, Google, etc work
- ... have never written a computer program before
- ... are shopping around for a major
  - 142 is a good predictor of who will enjoy and succeed in CSE

# Some modern languages

• procedural languages: programs are a series of commands

- **Pascal** (1970): designed for education
- C (1972): Iow-level operating systems and device drivers
- functional programming: functions map inputs to outputs
  - Lisp (1958) / Scheme (1975), ML (1973), Haskell (1990)
- object-oriented languages: programs use interacting "objects"
  - Smalltalk (1980): first major object-oriented language
  - **C++** (1985): "object-oriented" improvements to C
    - successful in industry; used to build major OSes such as Windows
  - Java (1995): designed for embedded systems, web apps/servers
    - Runs on many platforms (Windows, Mac, Linux, cell phones...)
    - The language taught in this textbook

## Why Java?

- Relatively simple
- Object-oriented
- Pre-written software
- Platform independent (Mac, Windows...)
- Widely used
  - #1 in popularity ie <u>http://www.tiobe.com/index.php/content/paperinfo/tpci/index.</u> <u>html</u>

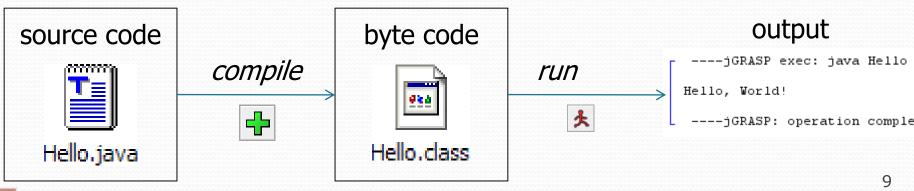
# Compiling/running a program

#### 1. Write it.

- code or source code: The set of instructions in a program.
- 2. Compile it.
  - **compile**: Translate a program from one language to another.
  - byte code: The Java compiler converts your code into a format named byte code that runs on many computer types.

#### 3. Run (execute) it.

• **output**: The messages printed to the user by a program.



Copyright 2010 by Pearson Education

# A Java program

```
public class Hello {
   public static void main(String[] args) {
      System.out.println("Hello, world!");
      System.out.println();
      System.out.println("This program produces");
      System.out.println("four lines of output");
   }
}
```

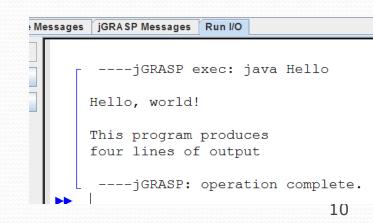
• Its output:

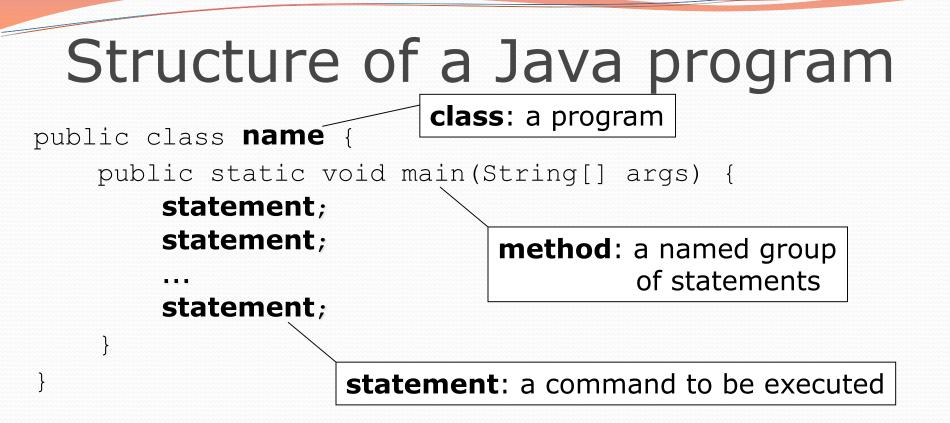
Hello, world!

This program produces four lines of output

### **console**: Text box into which the program's output is printed.

Copyright 2010 by Pearson Education





Every executable Java program consists of a class,

- that contains a method named main,
  - that contains the **statements** (commands) to be executed.

### Names and identifiers

You must give your program a name.

public class Song {

- Naming convention: capitalize each word (e.g. MyClassName)
- Your program's file must match exactly (Song.java)
  - includes capitalization (Java is "case-sensitive")
- identifier: A name given to an item in your program.
  - must start with a letter or \_ or \$
  - subsequent characters can be any of those or a number
    - legal: \_myName TheCure ANSWER\_IS\_42 \$bling\$
      illegal: me+u 49ers side-swipe Ph.D's

### Keywords

 keyword: An identifier that you cannot use because it already has a reserved meaning in Java.

abstract	default	if	private	this
boolean	do	implements	protected	throw
break	double	import	public	throws
byte	else	instanceof	return	transient
case	extends	int	short	try
catch	final	interface	static	void
char	finally	long	strictfp	volatile
class	float	native	super	while
const	for	new	switch	
continue	goto	package	synchronized	

### Syntax

- syntax: The set of legal structures and commands that can be used in a particular language.
  - Every basic Java statement ends with a semicolon ;
  - The contents of a class or method occur between { and }
- syntax error (compiler error): A problem in the structure of a program that causes the compiler to fail.
  - Missing semicolon
  - Too many or too few { } braces
  - Illegal identifier for class name
  - Class and file names do not match

. . .

# Syntax error example

```
1 public class Hello {
2    pooblic static void main(String[] args) {
3        System.owt.println("Hello, world!")_
4    }
5 }
```

Compiler output:

- The compiler shows the line number where it found the error.
- The error messages can be tough to understand!

#### System.out.println

A statement that prints a line of output on the console.

- pronounced "print-linn" (NOT `print-L-N')
- sometimes called a "println statement" for short
- Two ways to use System.out.println :
  - System.out.println("text");
     Prints the given message as output.
  - System.out.println();
     Prints a blank line of output.

# Strings and escape sequences

Copyright 2010 by Pearson Education

#### Strings

string: A sequence of characters to be printed.

- Starts and ends with a " quote " character.
  - The quotes do not appear in the output.
- Examples:

```
"hello"
"This is a string. It's very long!"
```

- Restrictions:
  - May not span multiple lines.

"This is not a legal String."

#### • May not contain a " character.

```
"This is not a "legal" String either."
```

#### Escape sequences

- escape sequence: A special sequence of characters used to represent certain special characters in a string.
  - \t tab character
  - \n new line character
  - \" quotation mark character
  - \\ backslash character

#### • Example:

System.out.println("\\hello\nhow\tare \"you\"?\\\\");

#### • Output:

\hello
how are "you"?\\

### Questions

• What is the output of the following println statements?

```
System.out.println("\ta\tb\tc");
System.out.println("\\\\");
System.out.println("'");
System.out.println("\"\"\");
System.out.println("C:\nin\the downward spiral");
```

• Write a println statement to produce this output:
/ \ // \\ /// \\\

#### Answers

Output of each println statement:

	а	b	С
$\setminus \setminus$			
I			
11 11 11			
С:			
in	he	downward	spiral

• println statement to produce the line of output:
 System.out.println("/ \\ // \\\\ /// \\\\\");

### Questions

#### • What println statements will generate this output?

This quote is from Irish poet Oscar Wilde:

"Music makes one feel so romantic - at least it always gets on one's nerves which is the same thing nowadays."

#### • What println statements will generate this output?

A "quoted" String is 'much' better if you learn the rules of "escape sequences."

Also, "" represents an empty String. Don't forget: use \" instead of " ! '' is not the same as "

#### Answers

#### • println statements to generate the output:

System.out.println("This quote is from"); System.out.println("Irish poet Oscar Wilde:"); System.out.println(); System.out.println("\"Music makes one feel so romantic"); System.out.println("- at least it always gets on one's nerves -"); System.out.println("which is the same thing nowadays.\"");

#### • println statements to generate the output:

```
System.out.println("A \"quoted\" String is");
System.out.println("'much' better if you learn");
System.out.println("the rules of \"escape sequences.\"");
System.out.println();
System.out.println("Also, \"\" represents an empty String.");
System.out.println("Don't forget: use \\\" instead of \" !");
System.out.println("'' is not the same as \"");
```